UNITED STATES SECURITIES AND EXCHANGE COMMISSION Washington, D.C. 20549

SCHEDULE 14A

Proxy Statement Pursuant to Section 14(a) of the Securities Exchange Act of 1934

 \blacksquare Filed by the Registrant

 $\hfill\square$ Filed by a Party other than the Registrant

Che	eck the appropriate box:
	Preliminary Proxy Statement
	CONFIDENTIAL, FOR USE OF THE COMMISSION ONLY (AS PERMITTED BY RULE 14a-6(e)(2))
\checkmark	Definitive Proxy Statement
	Definitive Additional Materials
	Soliciting Material Pursuant to ss.240.14a-12

GENERAL MOTORS COMPANY

(Name of Registrant as Specified In Its Charter) (Name of Person(s) Filing Proxy Statement, if other than the Registrant)

1	ayment of Filing Fee (Check the appropriate box):
1	No fee required.
	Fee computed on table below per Exchange Act Rules 14a-6(i)(14) and 0-11.
	(1) Title of each class of securities to which transaction applies:
	(2) Aggregate number of securities to which transaction applies:
	(3) Per unit price or other underlying value of transaction computed pursuant to Exchange Act Rule 0-11 (set forth the amount on which the filing fee is calculated and state how it was determined):
	(4) Proposed maximum aggregate value of transaction:
	(5) Total fee paid:
	Fee paid previously with preliminary materials.
	Check box if any part of the fee is offset as provided by Exchange Act Rule 0-11(a)(2) and identify the filing for which the offsetting fee was paid previously. Identify the previous filing by registration statement number, or the Form or Schedule and the date of its filing.
	(1) Amount Previously Paid:
	(2) Form, Schedule or Registration Statement No.:
	(3) Filing Party:
	(4) Date Filed:

GENERAL MOTORS

We see a future with

ZERO ZERO ZERO

Crashes Emissions Congestion

Proxy Statement and Notice of 2019 Annual Meeting of Shareholders

Annual Meeting of Shareholders | June 4, 2019 | 8:00am ET

We Are General Motors

We are committed to safety in everything we do

We earn customers for life

We build **brands** that inspire passion and loyalty

We translate breakthrough **technologies** into vehicles and experiences that people love

We create **sustainable** solutions that improve the **communities** in which we live and work

OUR VALUES

Customers

We put the customer at the center of everything we do. We listen intently to our customers' needs. Each interaction matters. Safety and quality are foundational commitments, never compromised.

Excellence

We act with integrity. We are driven by ingenuity and innovation. We have the courage to do and say what's difficult. Each of us takes accountability for results, drives for continued efficiencies and has the tenacity to win.

Relationships

Our success depends on our relationships inside and outside the company. We encourage diverse thinking and collaboration from the world to create great customer experiences.

Seek Truth

We pursue facts, respectfully challenge assumptions, and clearly define objectives. When we disagree, we provide additional context and consider multiple perspectives.

Awards & Recognition

2018

Named the No. 1 Company for Gender Equality in the Workplace

EQUILEAP

Top Loyalty Award Among U.S. Automakers for Fourth Consecutive Year

IHS MARKIT

Named as One of America's Most JUST Companies

FORBES AND JUST CAPITAL

Recognized in Two Dow Jones Indices for Corporate Sustainability Leadership

DOW JONES SUSTAINABILITY INDEX

Achieved First Tier Ranking on CPA-Zicklin Index of Corporate Political Disclosure and Accountability

CPA-ZICKLIN INDEX

Earned 2018 EPA Energy Star Partner of the Year for Sustained Excellence in Management

EPA ENERGY STAR

GENERAL MOTORS

We Are General Motors: Accelerating GM's Strategic and Cultural Transformation

Boardroom perspectives from Mary Barra and Tim Solso





MARY T. BARRA Chairman & Chief Executive Officer

THEODORE M. SOLSO Independent Lead Director

How would you describe GM's purpose and vision?

MARY: Our vision is to create a world with zero crashes, zero emissions, and zero congestion. Today's technologies give us a unique opportunity to make personal mobility better, safer, and more sustainable. Each year, more than one million people are killed in crashes around the world – 40,000 in the U.S. alone. When you consider that human error is behind more than 90% of these crashes, we believe autonomous vehicles ("AVs") will save lives.

We are fully committed to an all-electric future, and we are already building on the momentum of the groundbreaking Chevrolet Bolt EV. In January, we announced that our Cadillac brand will lead the way on our next-generation electric vehicle ("EV") technology. At the same time, we are improving the efficiency of today's vehicles with lightweighting and sophisticated new transmissions and engines. To redefine the future of transportation, we must execute with speed and discipline, and I am confident we have the team and the technology to lead.

How do you think about culture at GM?

MARY: Our culture will determine the long-term success of the Company. I've heard from many employees who feel that they are part of something bigger and who are excited about making a positive impact on the world.

We have been on a cultural journey since 2014, when the ignition switch recall threatened our recovery from bankruptcy. At our senior leadership team meeting that year, we realized that to

GENERAL MOTORS -

transform our culture, we needed to address the underlying issues that were holding us back. So as a team we aligned ourselves around a shared set of behaviors built on our core values that continue to guide our actions today. Since that time, we have introduced various initiatives to create a workplace and culture in which our team members can thrive, yet be accountable for their performance.

TIM: Your Board of Directors (the "Board") believes that culture is key to realizing GM's vision of zero crashes, zero emissions, and zero congestion. By sharing our outside perspectives, your Board has helped GM reshape its behaviors and ultimately, its culture, as it continues its transformation.

In November 2018, GM announced a comprehensive plan to accelerate its strategic transformation. Can you discuss why you took these actions?

TIM: We have been navigating the dramatic changes facing our industry and taking decisive actions to stay in front of this change. Over the years we have strengthened our core business by deploying resources in regions and franchises where we see higher-return opportunities over the long term.

MARY: Our focus all along has been to reposition the Company from one of trying to be all things to all people in all markets to one that is strategic, agile, and profitable. By accelerating GM's transformation, we can more rapidly invest in the future of personal mobility. Our transformation plan involves tough but necessary actions. We took these actions following significant feedback and input from the Board – input that began during our annual strategic review in 2017 and continued throughout 2018. This is a dynamic transformation process, and we will continue to look around corners and over the horizon to make strategic decisions that strengthen our business today and position it for long-term success.

What is GM doing to create a more sustainable future?

TIM: Your Board understands that for GM to remain a compelling investment opportunity, the Company must contribute to a safer, more sustainable future, particularly through continued efforts to reduce emissions from vehicles and facilities. GM is committed to an all-electric future as well as maintaining a sustainable supply chain. For example, in 2018, GM sourced 20% of its total power from renewable sources – leading the automotive sector and progressing towards our commitment to source 100% of our power from renewable sources by 2050.

MARY: We believe in the science of climate change, and we recognize that the transportation sector is a contributor to global greenhouse gas emissions. We have called on lawmakers to establish a National Zero Emission Vehicle program – a comprehensive approach to drive the scale and infrastructure investments needed to enable the U.S. to lead the way to a zero-emissions future – as well as enact complementary policies to spur market acceptance and commercialization of EVs.

Notice of 2019 Annual Meeting of Shareholders

April 18, 2019

Dear Fellow Shareholder:

The Board of Directors of General Motors Company ("General Motors," "GM," "the Company," "we," and "our") cordially invites you to attend the 2019 Annual Meeting of Shareholders ("Annual Meeting") on June 4, 2019, at 8:00 a.m. Eastern Time.

The Annual Meeting will be conducted online only, via live video webcast. You will be able to attend the meeting exclusively online and submit questions before and during the meeting by visiting gm.onlineshareholdermeeting.com. You will also be able to vote your shares electronically during the meeting.

Details about how to attend the Annual Meeting online and how to submit questions and cast your votes are provided under "Important Information About GM's Online Annual Meeting" on the next page and "General Information About the Annual Meeting" on page 78.

At the Annual Meeting, you will be asked to:

- u Elect the 11 Board-recommended director nominees named in this Proxy Statement;
- Approve, on an advisory basis, named executive officer ("NEO") compensation;
- u Ratify the selection of Ernst & Young LLP as the Company's independent registered public accounting firm for 2019;
- u Vote on two Rule 14a-8 shareholder proposals, if properly presented at the meeting; and
- u Transact any other business that is properly presented at the meeting.

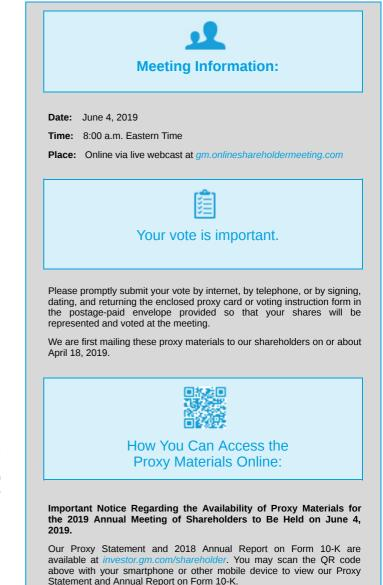
Record Date:

If you were a holder of record of GM common stock at the close of business on April 8, 2019, you are entitled to vote at the Annual Meeting. This Proxy Statement is provided in conjunction with GM's solicitation of proxies to be used at the Annual Meeting. In addition to this Proxy Statement and proxy card or voting instruction form, the GM 2018 Annual Report on Form 10-K is provided in this package or is available on the internet.

Thank you for your interest in General Motors Company.

By Order of the Board of Directors,

Rick E. Hansen Corporate Secretary




– 2019 PROXY STATEMENT —

— GENERAL MOTORS II

Important Information About GM's Online Annual Meeting

GM's 2019 Annual Meeting will be conducted online only, via live video webcast. If you were a holder of record of GM common stock at the close of business on April 8, 2019, you are entitled to participate in the annual meeting on June 4, 2019. Below are some frequently asked questions regarding the new online format for our Annual Meeting.



Patricia F. Russo Governance and Corporate Responsibility Committee Chair

Why did the Board decide to adopt an online format for the 2019 Annual Meeting?

"Your Board believes the online format will enhance attendance by providing convenient meeting access to all of our shareholders, regardless of where they live – not just those shareholders who have the time and means to travel to an in-person meeting. Over the past five years, attendance at our Annual Meeting has averaged less then 35 shareholders. This year, even shareholders without an internet connection or a computer will be able to listen to the meeting by calling a toll-free telephone number. In addition, we believe the online format will provide a better opportunity for shareholders to communicate with your Board by submitting questions before and during the meeting through the online portal and by calling in live via telephone during the meeting. Finally, the online meeting format will also eliminate many of the costs associated with holding a physical meeting, which is a smart choice for GM and its shareholders. We look forward to increasing participation this year while lowering operating costs for the Company."

uHow can I view and participate in the Annual Meeting? To participate, visit *gm.onlineshareholdermeeting.com* and login with your 16-digit control number included in your proxy materials.

- u When can I join the Annual Meeting online? You may begin to log into the meeting platform beginning at 7:45 a.m. Eastern Time on June 4, 2019. The meeting will begin promptly at 8:00 a.m. Eastern Time on June 4, 2019.
- u How can I ask questions and vote? We encourage you to submit your questions and vote in advance by visiting *proxyvote.com*. Shareholders will also be permitted to ask questions by telephone during the meeting (subject to time restrictions). Shareholders may also vote and submit questions online in advance of and during the meeting. To participate in the meeting webcast visit *gm.onlineshareholdermeeting.com*.

COMMITMENT TO TRANSPARENCY

If there are questions pertinent to meeting matters that cannot be answered during the Annual Meeting due to time constraints, management will post answers to a representative set of such questions at *investor.gm.com/shareholder*. The questions and answers will be available as soon as practicable after the meeting and will remain available until GM's 2020 Proxy Statement is filed.

uWhat if I lost my 16-digit control number? You will be able to login as a guest. To view the meeting webcast visit *gm.onlineshareholdermeeting.com* and register as a guest. You will not be able to vote your shares or submit questions during the meeting.

- **uWhat if I don't have internet access?** Please call (877) 328-2502 (toll free) or (412) 317-5419 (international) to listen to the meeting proceedings. You will not be able to vote your shares during the meeting.
- u What if I experience technical difficulties? Please call (800) 586-1548 (U.S.) or (303) 562-9288 (International) for assistance.
- u Where can I find additional information? For additional information about how to attend the Annual Meeting, please see "General Information About the Annual Meeting" on page 78.
- uWhat if I have additional questions? You may contact GM Shareholder Relations at shareholder.relations@gm.com or (313) 667-1432 for assistance.

II GENERAL MOTORS -

Table of Contents

PROXY STATEMENT SUMMARY	1	EXECUTIVE C	OMPENSATION
Agenda and Voting Recommendations	1	Compensation O	verview
Board Nominees	1	Compensation P	
Governance Highlights	3	Compensation E	
2018 Performance Snapshot	4	Performance Me	
Our Capital Allocation Framework	5		sults and Compensation Decisions
Executive Compensation Highlights	6		olicies and Governance Practices
Environmental and Sustainability Performance	7	<u>Compensation C</u>	
		Executive Compe	
ITEM NO. 1 – ELECTION OF DIRECTORS	8		ation Plan Information
Overview of Your Board Nominees	8	Equity Compense	alion Plan mornalion
Board Membership Criteria, Refreshment, and Succession		<u>ITEM NO. 2 –</u>	Board Proposal to Approve, on an
<u>Planning</u>	10		Advisory Basis, Named
Your Board's Nominees for Director	11		Executive Officer Compensation
Non-Employee Director Compensation	18		
CORPORATE GOVERNANCE	21	<u>ITEM NO. 3 –</u>	Board Proposal to Ratify the Selection of Ernst & Young LLP as
Role of the Board of Directors	21		the Company's Independent
Board Size	21		Registered Public Accounting Firm
Code of Business Conduct and Ethics: "Winning with			for 2019
Integrity"	21		
Corporate Governance Guidelines	22	Audit Committee	
Director Independence	22		ependent Registered Public Accounting
Board Leadership Structure	22	<u>Firm</u>	
Executive Sessions	24		Charakaldar Dranaal Dararding
Board Committees	24	<u>ITEM NO. 4 –</u>	Shareholder Proposal Regarding
Access to Outside Advisors	28		Independent Board Chairman
Board and Committee Meetings and Attendance	28	<u>ITEM NO. 5 –</u>	Shareholder Proposal Regarding
Board and Committee Oversight of Risk	28		Report on Lobbying
People Development	29		Communications and Activities
CEO Succession Planning	29		
Board and Committee Evaluations	29		ORMATION ABOUT
Annual Evaluation of CEO	30	THE ANNUAL	<u>MEETING</u>
Director Orientation and Continuing Education	30		Non-GAAP Financial Measures
Director Service on Other Public Company Boards	31	APPENDIX A -	NOII-GAAP FINANCIAI MEASURES
Compensation Committee Interlocks and Insider	01		
Participation	31	APPENDIX B -	Additional Information Regarding
Shareholder Engagement	31	-	Change of Independent Registered
Shareholder Protections	32		Public Accounting Firms
Corporate Political Contributions and Lobbying	52		
Expenditures	33		
<u>Certain Relationships and Related Party Transactions</u>	33		
SECURITY OWNERSHIP INFORMATION	35		
Security Ownership of Directors, Named Executive Officers,	05		
and Certain Other Beneficial Owners	35		
Section 16(a) Beneficial Ownership Reporting Compliance	36		

Cautionary Note on Forward-Looking Statements: This Proxy Statement contains "forward-looking" statements regarding GM's current expectations within the meaning of the applicable securities laws and regulations. These statements are subject to a variety of risks and uncertainties that could cause actual results to differ materially from expectations. These risks and uncertainties include, but are not limited to, the risks detailed in GM's filings with the Securities and Exchange Commission, including the "Risk Factors" section of GM's Annual Report on Form 10-K for the fiscal year ended December 31, 2018. We assume no obligation to update any of these forward-looking statements.

– 2019 PROXY STATEMENT –

— GENERAL MOTORS IV

55

57 58 68

69

70 71

72

73

76

78 A-

1

B-1

PROXY STATEMENT SUMMARY

This summary highlights information contained elsewhere in this Proxy Statement. It does not contain all the information that you should consider. Please read the entire Proxy Statement carefully before voting.

Agenda and Voting Recommendations

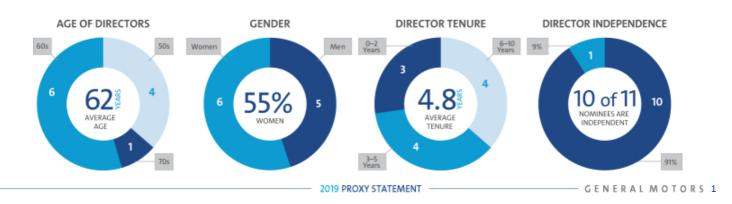
Proposal	Board Vote Recommendation	Page Reference
BOARD PROPOSALS:		
Item No. 1 – Election of Directors	FOR	8
Item No. 2 – <u>Approval of, on an Advisory Basis,</u> <u>Named Executive Officer Compensation</u>	FOR	69
GOARD PROPOSALS: em No. 1 – Election of Directors em No. 2 – Approval of, on an Advisory Basis, Named Executive Officer Compensation em No. 3 – Ratification of the Selection of Ernst & Young LLP as the Company's Independent Registered Public Accounting Firm for 2019 HAREHOLDER PROPOSALS: em No. 4 – Independent Board Chairman	FOR	70
SHAREHOLDER PROPOSALS:		
Item No. 4 – Independent Board Chairman	AGAINST	73
Item No. 5 – <u>Report on Lobbying Communications and Activities</u>	AGAINST	76

Board Nominees

GM HAS THE RIGHT BOARD AT THE RIGHT TIME

The Board and management are overseeing a period of strategic and cultural transformation at GM amidst a period of unprecedented change in the automotive and mobility industries. Ensuring the Board is composed of directors who bring diverse viewpoints and perspectives, possess a variety of skills, professional experience, and backgrounds, and effectively represent the long-term interests of shareholders is a top priority of your Board and the Governance and Corporate Responsibility Committee (the "Governance Committee"). Our membership criteria and director recruitment procedures align the Board's capabilities with the execution of the Company's business strategy. As part of our comprehensive refreshment and recruitment process, keeping in mind our commitment to diversity, we added six new directors in the past four years, including since our last annual meeting Ms. Miscik, Chief Executive Officer ("CEO") and Vice Chairman of Kissinger Associates, Inc., and Mr. Bush, Chairman of Northrop Grumman Corporation. These new directors complement our current directors' mix of skills by bringing to the Board key leadership, technology, and manufacturing expertise as well as experience navigating geopolitical and macroeconomic risks. For a detailed discussion of why GM has the right Board at the right time, please see "Item No. 1—Election of Directors" on page 9.

Composition of Board Nominees



PROXY STATEMENT SUMMARY

The following table provides summary information about each director nominee. For more detailed information about our directors, please see "Item No. 1 —Election of Directors—Your Board's Nominees for Director" on page 11.

Name	Age	Director Since	Principal Occupation	Independent	Committee Memberships
Mary T. Barra	57	2014	Chairman & Chief Executive Officer, General Motors Company	·	Executive – Chair
Theodore M. Solso	72	2012	Independent Lead Director, General Motors Company, and Retired Chairman & Chief Executive Officer, Cummins, Inc.	\checkmark	Executive
Wesley G. Bush	58	2019	Chairman, Northrop Grumman Corporation	\checkmark	Executive Compensation Finance
Linda R. Gooden	66	2015	Retired Executive Vice President, Information Systems & Global Solutions, Lockheed Martin Corporation	\checkmark	Audit Cybersecurity – <mark>Chair</mark> Executive Risk
Joseph Jimenez	59	2015	Retired Chief Executive Officer, Novartis AG	\checkmark	Executive Compensation Governance
Jane L. Mendillo	60	2016	Retired President & Chief Executive Officer, Harvard Management Company	\checkmark	Finance Audit
Judith A. Miscik	60	2018	Chief Executive Officer & Vice Chairman, Kissinger Associates, Inc.	\checkmark	Risk Audit
Patricia F. Russo	66	2009	Chairman, Hewlett Packard Enterprise Company	\checkmark	Executive Executive Compensation Finance Governance – <mark>Chair</mark>
Thomas M. Schoewe	66	2011	Retired Executive Vice President & Chief Financial Officer, Wal-Mart Stores, Inc.	~	Audit – <mark>Chair</mark> Cybersecurity Executive Finance Risk
Carol M. Stephenson	68	2009	Retired Dean, Ivey Business School, The University of Western Ontario	\checkmark	Executive Executive Compensation – Chai Governance
Devin N. Wenig	52	2018	President & Chief Executive Officer, eBay Inc.	\checkmark	Risk

2 GENERAL MOTORS ______ 2019 PROXY STATEMENT _____

Governance Highlights

We recognize that strong corporate governance contributes to long-term shareholder value. We are committed to sound governance practices, including those described below.

Independence

- Ten out of eleven directors are independent
- Strong Independent Lead Director with clearly delineated duties
- All standing Board Committees other than the Executive Committee composed entirely of independent directors
- Regular executive sessions of independent directors
- Board and Committees may hire outside advisors independently of management

Best Practices

- CEO and executive leadership succession planning
- Active shareholder engagement; Director-Shareholder Engagement Policy
- Diverse Board in terms of gender, ethnicity, experiences, and specific skills and qualifications
- Strategy and risk oversight by full Board and Committees
- Board oversight of environmental, social, and governance ("ESG") issues and priorities, including regular ESG updates to Governance Committee
- Robust stock ownership guidelines for executive officers and nonemployee directors
- "Overboarding" limits
- Orientation program for new directors and continuing education for all directors

Accountability

- Annual election of all directors
- Annual election of Chair, and if CEO, Independent Lead Director by nonemployee directors
- Majority voting with director resignation policy (plurality voting in contested elections)
- Annual Board and Committee selfevaluations
- Annual evaluation of CEO (including compensation) by independent directors
- Clawback policy that applies to our shortand long-term incentive plans

Shareholder Rights

- Proxy access
- Shareholder right to call special meetings
- No poison pill or dual-class shares
- One-share, one-vote standard

SPOTLIGHT: POLITICAL CONTRIBUTIONS AND LOBBYING OVERSIGHT

Our Board has adopted a U.S. Corporate Political Contributions and Expenditures Policy ("Political Contributions Policy"), which, together with other policies and procedures of the Company, guides GM's approach to political contributions and lobbying. In 2018, we revised our Governance Committee charter to enhance oversight of GM's lobbying efforts. Our Political Contributions Policy and Voluntary Report on Political Contributions Policy and Voluntary Report on Political Contributions are available on our website at *investor.gm.com/resources.* GM's robust disclosure is recognized as being in the "First Tier" of top performers by the CPA-Zicklin Index. For more information regarding the Board's position on this issue, please see page 33.

2019 PROXY STATEMENT

GENERAL MOTORS 3

2018 Performance Snapshot

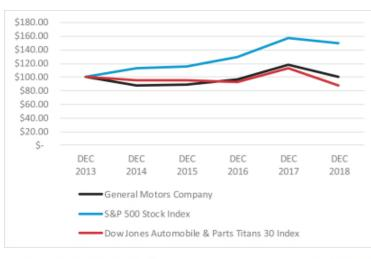
	Net Revenue	Income	EPS-Diluted	Auto Operating Cash Flow
GAAP	\$147.0 B	\$8.1 B	\$5.58	\$11.7 B
vs. 2017	+ 1.0 %	+ 2,347 %	+ 2,436%	\$(2.6) B
	EBIT-adj. Margin	EBIT-adj.	EPS-Diluted-adj.	
Non-GAAP	8.0%	\$11.8 B	\$ 6.54	
vs. 2017	(0.8) pts	(8.3) %	(1.2) %	

Full-Year 2018 Results Overview

Note: The financial information above and included in this Proxy Statement relates to our continuing operations and not our discontinued operations, which consist of the Opel and Vauxhall businesses and certain other assets in Europe and the European financing subsidiaries and branches that were sold in 2017. EBIT-adjusted, EBIT-adjusted margin and EPS-diluted-adjusted are non-GAAP financial measures. Appendix A includes a reconciliation of these non-GAAP financial measures to their most directly comparable measures reported under generally accepted accounting principles in the United States.

Transformation Takes Shape in 2018

- u GM reported strong full-year 2018 earnings driven by strong pricing, surging crossover sales, successful execution of the Company's light-duty full-size truck launch, growth of GM Financial earnings, and disciplined cost control.
- u In November 2018, the Company announced steps to align its product portfolio and capacity in North America with changed consumer preferences and transform its workforce to position the Company for long-term success.
- u GM introduced the first production-ready autonomous vehicle built to operate safely with no driver or manual controls. GM Cruise has secured commitments of more than \$5 billion from external investors who are attracted to Cruise's integrated approach to software and hardware development.
- u GM Financial had record full-year earnings and revenue performance in 2018.
- u In the U.S., GM delivered nearly 3 million vehicles, helped by crossover sales that topped 1 million for the year. Average transaction prices ("ATPs") were a record of nearly \$36,000, while incentives as a percent of ATPs fell 0.3% year over year.



COMPARISON OF CUMULATIVE TOTAL RETURN Cumulative Value of \$100 Investment Through December 31, 2018

> "GM delivered another strong year of earnings in a highly volatile environment in 2018. We will continue to make bold decisions to lead the transformation of this industry and drive significant shareholder value."

> > - Mary Barra, Chairman & CEO

Our Capital Allocation Framework

Your Board takes its role as the steward of your capital seriously. As a result, your Board has worked closely with management to establish a disciplined and transparent Capital Allocation Framework designed to drive long-term shareholder value. The Framework consists of the following three pillars:



Capital Allocation Oversight: Strategic Transformation

Your Board, together with its Finance and Audit Committees, oversees GM's critical capital allocation decisions, including establishing and maintaining the dividend rate, pursuing strategic investments, approving medium- and long-term capital plans, and maintaining GM's overall liquidity. In November 2018, GM announced proactive steps to improve its overall business performance by driving cost efficiencies, lowering capital expenditures, and realigning manufacturing capacity with changed consumer preferences. These actions not only are expected to result in significantly improved adjusted automotive free cash flow by the end of 2020, but also will enable GM to allocate more resources to the future of mobility over the next two years. Your Board worked with management to ensure that this strategic transformation was undertaken in accordance with our Capital Allocation Framework, including by securing a \$3 billion revolving credit facility to maintain liquidity and financial flexibility while funding immediate transformation costs. Your Board believes that over the long term, these bold decisions will enable GM to generate additional cash to fund reinvestment in higher-return growth opportunities, maintain a healthy balance sheet, and return additional cash to shareholders.

Reinvesting to Drive Growth and Returning Available Cash to Shareholders

Since 2011, GM has returned more than \$25 billion to shareholders through dividends and share repurchases, while continuing to make investments in higher-return opportunities that have enhanced our ability to lead in the future of mobility and strengthened our core business. Key investments include GM's 2016 decisions to invest in the ride-sharing company Lyft, Inc., ("Lyft") and acquire Cruise Automation, Inc. The latter is now our subsidiary tasked with the development and commercialization of our AV technology. These strategic investments have been validated as our investment in Lyft has appreciated and Cruise has attracted \$5 billion in external capital commitments.

2019 PROXY STATEMENT -

GENERAL MOTORS 5

PROXY STATEMENT SUMMARY

Executive Compensation Highlights

We provide highlights of our compensation program below. Please review our Compensation Discussion and Analysis beginning on page 38 and the accompanying compensation tables beginning on page 58 of this Proxy Statement for a complete discussion of our compensation program.

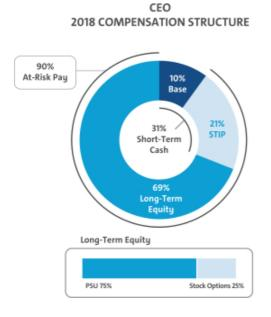
COMPENSATION PROGRAM EVOLUTION THROUGH 2018

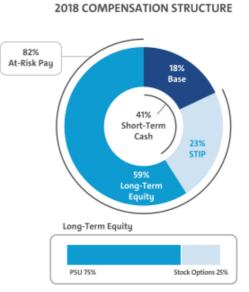
Since 2014, we have taken significant actions to simplify and align our compensation programs with shareholders' interests by focusing our leaders on the key areas that drive the business forward and align to the short-term and long-term interests of our shareholders.

- For short-term incentive compensation, we maintained focus on key financial measures and individual performance results for each NEO.
- For long-term incentive compensation, we remained consistent with granting Stock Options and Performance Share Units ("PSUs") for each NEO. Our Stock Options focus leaders on absolute stock price appreciation, and PSUs measure our performance against other original equipment manufacturers for return on invested capital-adjusted and total shareholder return.

For an in-depth discussion of how our compensation programs have evolved, including in response to active shareholder engagement, please see "Executive Compensation—Compensation Overview—Shareholder Engagement Initiatives" on page 40.

Performance-Based Compensation Structure





AVERAGE NEO

2018 Summary Compensation Snapshot

Name	Salary (\$)	Bonus (\$)	Stock Awards (\$)	Option Awards (\$)	Nonequity Incentive Plan Compensation (\$)	Change in Pension Value and NQ Deferred Compensation Earnings (\$)	All Other Compensation (\$)	Total (\$)
Mary T. Barra	2,100,000	_	11,081,760	3,425,006	4,452,000	_	811,684	21,870,450
Dhivya Suryadevara	668,100	_	2,446,635	796,263	1,192,500	_	402,592	5,506,090
Daniel Ammann	1,450,000	_	3,993,891	1,234,383	1,921,300	_	372,307	8,971,881
Mark L. Reuss	1,200,000	_	3,276,007	1,012,504	1,590,000	_	277,579	7,356,090
Alan S. Batey	1,025,000	_	2,178,894	673,429	1,230,000	_	233,197	5,340,520
Charles K. Stevens, III	1,100,000	_	3,255,775	1,006,252	1,320,000	_	257,153	6,939,180

Note: For additional information on the table above, please see the Summary Compensation Table in "Executive Compensation" on page 58.

6 GENERAL MOTORS

Environmental and Sustainability Performance

PROGRESS TOWARD OUR VISION

GM continues to work toward its vision of zero crashes, zero emissions, and zero congestion. We're doing so through the integration of sustainability into every part of our business — all under the purview of the Governance Committee, whose members regularly review progress with the Board.

3.5X /

Our AVs drove 3.5 times more miles in 2018 than in 2017. That underscores the tremendous progress we're making toward the commercial introduction of AVs — a key part of our zero crashes vision. We also secured commitments for more than \$5 billion of external investment in our AV subsidiary, Cruise Auto, demonstrating the level of confidence in our vision.

MEMBER OF

Dow Jones Sustainability Indices In Collaboration with RobecoSAM •••

#1 🖞

GM ranks first on Equileap's 2018 Gender Equality in the Workplace. Among the reasons: We are one of just two global businesses that has pay equality in top, middle, and bottom bands as well as no overall gender pay gap across the company.



20% 🙅

In 2018, 20% of our global electricity needs were met by renewable energy – well on the way to our commitment of 100% by 2050.

1st 🖏

We are the first automotive company to commit to sourcing sustainable natural rubber for tires in order to mitigate deforestation and its effects on climate change.

carbon intensity by 20% since 2010 - three



In 2018, we introduced two new EVs in China, the world's largest new energy vehicle market. In the U.S., Cadillac will be our lead brand for electrification technologies, and 75% of our engineering force will be focused on clean energy technologies.

1.4 Million 🗒

In 2018, Maven electric drives saved 1.4 million gallons of gas. Our car-sharing platform is not only providing new approaches to personal mobility, but also helping to promote EVs by placing them in high-mileage, shared-use fleets.



Research by The Insurance Institute for Highway Safety has found that GM vehicles with autobrake and forward collision warning were involved in 43% fewer crashes compared to the same vehicles without those features.

20% Co2

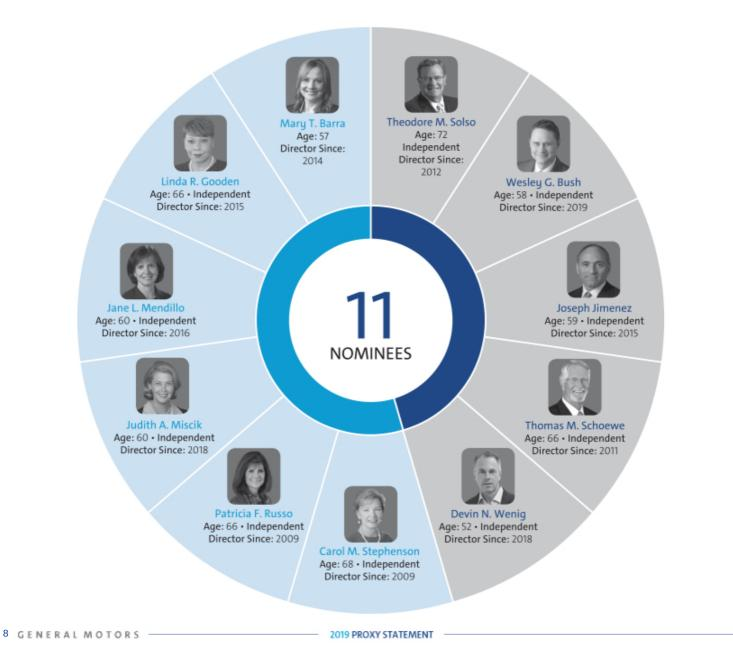
uears ahead of goal.



SUMMARY

At the 2019 Annual Meeting, 11 directors will be elected. The Governance Committee evaluated the nominees in accordance with the Committee's charter and our Corporate Governance Guidelines and submitted the nominees to the full Board for approval. Other than Judith A. Miscik and Wesley G. Bush, all of the nominees were elected to the Board at the 2018 Annual Meeting. Ms. Miscik was elected to the Board effective October 8, 2018, and Mr. Bush was elected to the Board effective February 11, 2019.

Overview of Your Board Nominees



GM HAS THE RIGHT BOARD AT THE RIGHT TIME

Your Board believes that its nominees collectively possess the right mix of skills, qualifications, and experiences to protect shareholder interests and independently oversee management as it accelerates GM's strategic and cultural transformation, capitalizes on key opportunities, and addresses critical risks.

- Transforming Our Core Business: Management remains focused on strengthening GM's core business by delivering winning vehicles, building profitable adjacent businesses, making tough, strategic decisions, and continuing to target 10% core margins. Your Board has directors with established track records for strategic planning and successful business restructurings as CEOs and senior leaders of large, global public companies.
- Leading in the Future of Personal Mobility: With our vision of zero crashes, zero emissions, and zero congestion, GM is transforming the future of personal mobility through investments in electrification, AV, connectivity, and ridesharing. GM's recent transformation actions are designed to provide the Company with the financial flexibility to invest in the future. Your Board has directors with extensive technology expertise gained from leading and serving in senior leadership roles at large technology companies.
- Overseeing a Complex, Global Manufacturing Company: As a large, complex manufacturing company with operations around the globe, GM faces a variety of critical challenges – from managing our global supply chain, addressing international trade issues, and controlling raw material costs to maintaining strong relationships with our international workforce. To help management tackle these challenges, your Board has directors with extensive experience leading large, global organizations as CEOs and senior leaders. In 2018 and 2019, your Board added new directors with extensive manufacturing, geopolitical, and risk management expertise.
- Performance Throughout the Business Cycle: The automotive industry is cyclical. As our recent transformation actions demonstrate, we are serious about ensuring that GM is well-prepared to perform throughout the automotive business cycle. GM has taken decisive actions to maintain a strong balance sheet and consistently deploy its capital to higher-return opportunities. Your Board has directors with deep finance and capital markets expertise to oversee management's capital allocation strategy and effectively balance long-term investment with return of value to shareholders in the near term.
- Navigating a Heavily Regulated Industry: As an automotive manufacturing company, GM must navigate a complex regulatory landscape with overlapping and sometimes conflicting federal, state, and international emissions, environmental, and safety regulations. In addition, as a leader in AV development, GM is working with regulators to develop new rules for AVs, a technology that did not exist just a few years ago. Your Board has directors with experience leading companies in highly regulated industries, as well as directors with public policy expertise.
- Fostering Deep Customer Relationships: In addition to being a global manufacturing company, GM is at its core a consumer products company. One of our foundational values is to put the customer at the center of everything we do. To support this priority, your Board has directors with experience leading consumer products companies to help management grow GM brands and drive customer loyalty.

Your Board is a strategic asset for GM and is driving effective oversight and execution of GM 's strategic plan and holding management accountable.

2019 PROXY STATEMENT

– GENERAL MOTORS 9

Diversity of Skills, Qualifications, and Experience

Your Board nominees offer a diverse range of skills and experience in relevant areas.

SKILL/ QUALIFICATION	BARRA	SOLSO	BUSH	GOODEN	JIMENEZ	MENDILLO	MISCIK	RUSSO	SCHOEWE	STEPHENSON	WENIG
Senior Leadership	•	•	•	•	•	•	•	•	•	•	•
Industry	•	•									
Manufacturing	•	•	•	•	•			•	•		
Technology	•	•	•	•				•	•	•	•
Risk Management	•	•	•	•	•	•	•	•	•	•	•
Global	•	•	•	•	•	•	•	•	•	•	•
Finance	•	•	•	•	•	•		•	•	•	•
ÎÎ Government				•			•			•	
() Marketing					•			•	•	•	•
Diversity	•			•	•	•	•	•		•	

Board Membership Criteria, Refreshment, and Succession Planning

The selection of qualified directors is fundamental to the Board's successful oversight of GM's strategy and enterprise risks. Ensuring your Board is composed of directors who bring diverse viewpoints and perspectives, possess a variety of skills, professional experiences, and backgrounds, and effectively represent the long-term interests of shareholders is critical to your Board and the Governance Committee. The priorities for recruiting new directors are continually evolving based on the Company's strategic needs and the skills composition of your Board at any particular time. These dynamic priorities ensure the Board remains a strategic asset capable of overseeing and helping management address the risks, trends, and opportunities that GM will face in the future.

In evaluating potential director candidates, the Governance Committee considers, among other factors, the criteria shown above in the skills and qualifications matrix for current directors and any additional characteristics that it believes one or more directors should possess based on an assessment of the needs of the Board at that time. In every case, director candidates must be able to contribute significantly to your Board's discussion and decision-making on the broad array of complex issues facing GM. The Governance Committee also engages a reputable, qualified search firm that uses our skills matrix to inform the search and help identify and evaluate potential candidates.

SPOTLIGHT: RECENT BOARD SUCCESSION PLANNING

Over the past several years, your Board has worked hard to develop a succession plan that will serve the Company and its shareholders in preparation for the departures of Admiral Mullen and Mr. Mulva, who will not be standing for reelection at the Annual Meeting. Your Board consciously endeavored to replace the departing directors with directors having comparable or additional skill sets. In addition, your Board also has decided to waive the retirement age for Tim Solso for one year because we believe the new members of the Board and our shareholders will benefit from his continued leadership during this period of transformation. We also plan to refresh your Board's committee assignments in May 2019. For additional information, please see pages 25 to 27.

10 GENERAL MOTORS

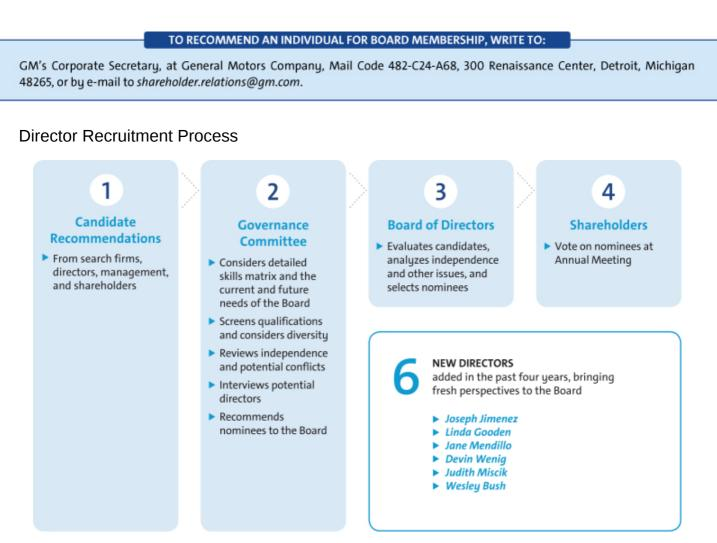
11

u Board Diversity

The Governance Committee seeks individuals with a broad range of business experience and varied backgrounds. Although GM does not have a formal policy governing diversity among directors, your Board strives to identify candidates with diverse backgrounds. We recognize the value of overall diversity and consider members' and candidates' opinions, perspectives, personal and professional experiences, and backgrounds, including gender, race, ethnicity, and country of origin. We believe that the judgment and perspectives offered by a diverse board of directors improves the quality of decision making and enhances the Company's business performance. We also believe such diversity can help the Board respond more effectively to the needs of customers, shareholders, employees, suppliers, and other stakeholders.

u Candidate Recommendations

The Governance Committee will consider persons recommended by shareholders for election to the Board. The Governance Committee will review the qualifications and experience of each recommended candidate using the same criteria for candidates proposed by Board members and communicate its decision to the candidate or the person who made the recommendation.



Your Board's Nominees for Director

Set forth below is important information about our director nominees. We believe each of your Board's nominees is highly qualified with unique experiences that are particularly beneficial to GM.

The Board of Directors recommends a vote <u>FOR</u> each of the nominees below.

- 2019 PROXY STATEMENT



Mary T. Barra

Chairman & Chief Executive Officer, General Motors Company

57 years old

Director since: 2014

Committees

Executive (Chair)

Current Public Company Directorships

The Walt Disney Company

Prior Public Company Directorships

General Dynamics Corporation (2011 to 2017)

Prior Experience

Ms. Barra has served as Chairman of GM's Board of Directors since January 2016 and Chief Executive Officer of GM since January 2014. Prior to that time, she served as Executive Vice President, Global Product Development, Purchasing and Supply Chain from 2013 to 2014; Senior Vice President, Global Product Development from 2011 to 2013; Vice President, Global Human Resources from 2009 to 2011; and Vice President, Global Manufacturing Engineering from 2008 to 2009. Ms. Barra began her career at GM in 1980.

Reasons for Nomination

- u Extensive senior leadership experience as the CEO of GM and in other key leadership positions at the Company, including experience in operational excellence, strategic planning, purchasing and supply chain, human resources, and manufacturing and engineering.
- u In-depth knowledge of the global automotive industry.
- u Deep understanding of GM's strengths, weaknesses, opportunities, challenges, risks, and corporate culture.
- u Ability to drive the efficient execution of GM's strategic plan and vision for the future.
- u Strong leadership and management skills coupled with extensive engineering and global product development experience.
- Valuable knowledge of key governance matters gained as a director of GM and other large global public companies.

12 GENERAL MOTORS -



Theodore M. Solso

Independent Lead Director, General Motors Company, and Retired Chairman & Chief Executive Officer, Cummins, Inc.

72 years old

Director since: 2012

Committees

Executive

Current Public Company Directorships

Ad-Astra Rocket Company

Prior Public Company Directorships

Ashland Inc. (1999 to 2012) (Lead Director 2003 to 2010) and Ball Corporation (2003 to 2019) (Lead Director 2013 to 2019)

Prior Experience

Mr. Solso served as Non-Executive Chairman of the GM Board of Directors from 2014 to 2016. He was Chairman and Chief Executive Officer of Cummins, Inc., from 2000 until his retirement in 2011 and President and Chief Operating Officer of Cummins from 1995 to 2000.

Reasons for Nomination

- u Extensive senior leadership experience gained as the CEO of Cummins, including automotive-related experience and experience in finance, accounting, and vehicle and workplace safety.
- Background leading a company through strong financial performance and shareholder returns, international growth, and business restructurings.
- u Valuable knowledge of key governance matters, including environmental issues, corporate responsibility, diversity, and human rights issues, gained as the CEO of Cummins and the Independent Lead Director of GM and other large global public companies.
- Extensive experience in automotive manufacturing and engineering, including with respect to emissions reduction technology, development of diesel engines, and compliance with challenging emissions laws and regulations.
- Valuable insight into advancing the business priorities of GM's international operations gained as the U.S. Chairman of the U.S.-Brazil CEO Forum.



Wesley G. Bush Chairman, Northrop Grumman Corporation

58 years old

Director since: 2019

Committees

Executive Compensation, Finance

Current Public Company Directorships

Northrop Grumman Corporation ("Northrop Grumman") and Dow Inc.

Prior Public Company Directorships

Norfolk Southern Corporation

Prior Experience

In 2011, Mr. Bush was appointed Chairman of the Board of Directors of Northrop Grumman. He also served as the Chief Executive Officer of Northrop Grumman from 2010 to 2018. Prior to that, Mr. Bush served in numerous leadership roles at Northrop Grumman, including President and Chief Operating Officer, Chief Financial Officer, and President of the company's Space Technology sector. He also served in a variety of leadership positions at TRW, Inc., before it was acquired by Northrop Grumman in 2002. He is a member of the National Academy of Engineering.

Reasons for Nomination

- Strong track record of creating shareholder value in a complex manufacturing enterprise known for its advanced engineering and technology.
- u Strong financial acumen, excellent strategic instincts, and an ability to think broadly about complex business issues.
- Valuable knowledge of key governance matters, including compensation, finance, risk management, and environment, health, and safety, gained as a director of Northrop Grumman and other large global public companies.
- Valuable knowledge of key governance matters gained as a director of GM and other large global public companies.



Linda R. Gooden

Retired Executive Vice President, Information Systems & Global Solutions, Lockheed Martin Corporation

66 years old

Director since: 2015

Committees

Audit, Cybersecurity (Chair), Executive, Risk

Current Public Company Directorships

Automatic Data Processing, Inc., and The Home Depot, Inc.

Prior Public Company Directorships

WGL Holdings, Inc., and Washington Gas & Light Company, a subsidiary of WGL Holdings, Inc.

Prior Experience

Ms. Gooden served as Executive Vice President, Information Systems & Global Solutions of Lockheed Martin Corporation ("Lockheed Martin") from 2007 to 2013. She also served as Deputy Executive Vice President, Information and Technology Services of Lockheed Martin from October to December 2006; and President, Information Technology of Lockheed Martin from 1997 to December 2006.

Reasons for Nomination

- Significant senior leadership experience gained through various leadership positions at Lockheed Martin, including experience in technology, innovation, acquisitions, divestitures, business restructuring, and finance.
- u Strong track record of identifying and mitigating enterprise risks in various senior leadership roles.
- u Valuable insight into GM's information technology ("IT") function, technology systems and processes, and cybersecurity framework, including those related to mobility and autonomous vehicles, gained through various leadership roles at Lockheed Martin.
- Extensive expertise in cybersecurity and IT, as well as significant operational, strategic planning, and government relations experience.
- Valuable knowledge of key governance matters gained as a director of GM and other large global public companies.

2019 PROXY STATEMENT

- GENERAL MOTORS 13



Joseph Jimenez Retired Chief Executive Officer, Novartis AG

59 years old Director since: 2015

Committees

Executive Compensation, Governance and Corporate Responsibility

Current Public Company Directorships

The Procter & Gamble Co.

Prior Public Company Directorships

Colgate-Palmolive Company (2010 to 2015)

Prior Experience

Mr. Jimenez served as Chief Executive Officer of Novartis AG ("Novartis") from 2010 until his retirement in 2018. He was Head of Novartis' Pharmaceuticals Division from October 2007 to 2010 and Head of Novartis' Consumer Health Division from April to October 2007. Prior to joining Novartis, Mr. Jimenez served as Advisor to the Blackstone Group L.P., a private equity firm, from 2006 to 2007. He was President and Chief Executive Officer of H.J. Heinz Company ("Heinz") North America from 2002 to 2006 and Executive Vice President, President and Chief Executive Officer of Heinz Europe from 1999 to 2002. Prior to joining Heinz, Mr. Jimenez held various leadership positions at ConAgra Foods Inc. ("ConAgra"), including President and Senior Vice President of two operating divisions from 1993 to 1998.

Reasons for Nomination

- Extensive senior leadership experience gained as the CEO of Novartis and in other senior leadership positions in the consumer products industry, including experience in international operations, strategic planning, and finance.
- Valuable insight into GM's strategy to enhance the customer experience and earn customers for life gained through various senior leadership positions at Heinz and ConAgra and as a director of Procter & Gamble.
- u Experience executing business restructurings and significant business transformations at both Heinz and Novartis.
- Valuable knowledge of key governance matters gained as the CEO of Novartis and a director of GM and other large global public companies.

14 GENERAL MOTORS -



Jane L. Mendillo

Retired President & Chief Executive Officer, Harvard Management Company

60 years old

Director since: 2016

Committees

Audit, Finance

Current Public Company Directorships

Lazard Ltd.

Prior Public Company Directorships

None

Prior Experience

Ms. Mendillo served as President and Chief Executive Officer of the Harvard Management Company ("HMC") from 2008 to 2014, managing Harvard University's approximately \$37 billion global endowment and related assets. Prior to joining HMC, she was Chief Investment Officer of Wellesley College from 2002 to 2008; and prior to that, she spent 15 years at HMC in investment management positions, including in public and private equity markets and alternative asset investments. She also serves as a Trustee to the Old Mountain Private Trust Company and a member of the board and executive committee of the Berklee College of Music. She has also previously served as Chair of the investment committees at Yale University and the Rockefeller Foundation; and a member of the board of directors and investment committees of the Mellon Foundation and the Boston Foundation.

Reasons for Nomination

- u Extensive senior leadership experience gained as the CEO of HMC, including experience in risk and crisis management.
- Deep capital markets expertise gained from her more than 30 years managing globally diverse endowments and investment portfolios.
- Valuable insight into GM's disciplined capital allocation framework and its financial policies and strategies.
- u Valuable knowledge of key governance matters gained as a director of GM and another large global public company.



Judith A. Miscik

Chief Executive Officer & Vice Chairman, Kissinger Associates, Inc.

60 years old

Director since: 2018

Committees

Audit, Risk

Current Public Company Directorships

Morgan Stanley

Prior Public Company Directorship

EMC Corporation (2012 to 2016) and Pivotal Software, Inc. (2014 to 2016)

Prior Experience

In July 2017, Ms. Miscik was appointed as Chief Executive Officer and Vice Chairman of Kissinger Associates, Inc. ("Kissinger Associates"). Prior to that time, she served as Co-Chief Executive Officer and Vice Chairman of Kissinger Associates from 2015 to 2017 and as President and Vice Chairman of Kissinger Associates from 2009 to 2015. Prior to joining Kissinger Associates, Ms. Miscik was the Global Head of Sovereign Risk at Lehman Brothers from 2005 to 2008 and served at the Central Intelligence Agency ("CIA") from 1983 to 2005, where she was the Deputy Director for Intelligence from 2002 to 2005.

Reasons for Nomination

- u Extensive leadership experience gained as CEO of Kissinger Associates and as Deputy Director for Intelligence at the CIA.
- Valuable experience in assessing and mitigating geopolitical and macroeconomic risks in both public and private sector roles, which will provide significant insight into GM's overall strategy, particularly as GM navigates critical international issues such as trade and global economic conditions.
- Unique and extensive background in intelligence, security, risk analysis, and mitigation, which will provide significant insight into the Board's oversight of GM's enterprise risk identification and mitigation processes.
- Valuable knowledge of key governance matters gained as a director of GM and another large global company.



Patricia F. Russo Chairman, Hewlett Packard Enterprise Company

66 years old

Director since: 2009

Committees

Executive, Executive Compensation, Finance, Governance and Corporate Responsibility (Chair)

Current Public Company Directorships

Hewlett Packard Enterprise Company (Chairman), KKR Management LLC, and Merck & Co. Inc.

Prior Public Company Directorships

Hewlett-Packard Company (2011 to 2015) (Lead Director 2014 to 2015) and Alcoa, Inc. (2016)

Prior Experience

Ms. Russo served as Lead Director of the Hewlett-Packard Company Board of Directors from 2014 to 2015. She was Independent Lead Director of the GM Board of Directors from March 2010 to January 2014. She also served as Chief Executive Officer of Alcatel-Lucent S.A. ("Alcatel-Lucent") from 2006 to 2008; Chairman and Chief Executive Officer of Lucent Technologies, Inc., ("Lucent") from 2003 to 2006; and President and Chief Executive Officer of Lucent from 2002 to 2006.

Reasons for Nomination

- u Extensive senior leadership gained as the CEO of Alcatel-Lucent and Lucent, including experience in corporate strategy, finance, sales and marketing, technology, and leadership development.
- Significant strategic business experience gained through managing critical technology disruptions and successfully leading Lucent through a severe industry downturn.
- Valuable insight into GM's evaluation and execution of strategic transactions gained through experience overseeing Hewlett-Packard Company's split into two companies, the Alcoa-Arconic split, and managing the Alcatel-Lucent merger.
- Valuable knowledge of key governance matters, including executive compensation, gained as the CEO of Alcatel-Lucent and Lucent and as a director of GM and other large global public companies.

2019 PROXY STATEMENT

- GENERAL MOTORS 15



Thomas M. Schoewe

Retired Executive Vice President & Chief Financial Officer, Wal-Mart Stores, Inc.

66 years old

Director since: 2011

Committees

Audit (Chair), Cybersecurity, Executive, Finance, Risk

Current Public Company Directorships

KKR Management LLC and Northrop Grumman Corporation

Prior Public Company Directorship

PulteGroup, Inc. (2009 to 2012)

Prior Experience

Mr. Schoewe served as Executive Vice President and Chief Financial Officer of Wal-Mart Stores, Inc. ("Wal-Mart") from 2000 to 2011. Prior to joining Wal-Mart, he was Senior Vice President and Chief Financial Officer of Black & Decker Corporation ("Black & Decker") from 1996 to 1999; Vice President and Chief Financial Officer of Black & Decker from 1993 to 1996; Vice President of Finance of Black & Decker from 1989 to 1993; and Vice President of Business Planning and Analysis of Black & Decker from 1986 to 1989.

Reasons for Nomination:

- u Extensive financial expertise as the CFO of Wal-Mart and Black & Decker.
- Significant senior leadership experience gained in various leadership positions, including experience in financial reporting, accounting and controls, business planning and analysis, and risk management.
- Valuable insight into GM's IT function, technology systems and processes, and cybersecurity framework gained through experience leading large-scale, transformational IT implementations at Wal-Mart and Black & Decker.
- Valuable knowledge of key governance matters gained as a director of GM and other large global public companies.



Carol M. Stephenson, O.C.

Retired Dean, Ivey Business School, University of Western Ontario

68 years old

Director since: 2009

Committees

Executive, Executive Compensation (Chair), Governance and Corporate Responsibility

Current Public Company Directorships

Intact Financial Corporation (formerly ING Canada) and Maple Leaf Foods Inc.

Prior Public Company Directorships

Ballard Power Systems, Inc. (2012 to 2017) and Manitoba Telecom Services (2008 to 2016)

Prior Experience

Ms. Stephenson served as Dean of the Ivey Business School at the University of Western Ontario from 2003 until her retirement in 2013. Prior to joining the Ivey Business School, she was President and Chief Executive Officer of Lucent Technologies Canada from 1999 to 2003. She was also a member of the Advisory Board of General Motors of Canada, Limited, a GM subsidiary, from 2005 to 2009 and was appointed an officer of the Order of Canada in 2009.

Reasons for Nomination

- u Significant senior leadership experience gained as Dean of the Ivey Business School and in leadership positions in the telecommunications industry.
- Valuable insight into GM's strategy to strengthen our core business and transform the future of personal mobility gained through expertise in marketing, operations, strategic planning, technology development, and financial management.
- Extensive expertise in North American trade issues and the Canadian business environment gained as a director at several leading Canadian companies.
- Valuable knowledge of key governance matters, including executive compensation, gained as a director of GM and other large global public companies.

16 GENERAL MOTORS -



Devin N. Wenig President & Chief Executive Officer, eBay Inc.

52 years old

Director since: 2018

Committees

Risk

Current Public Company Directorships

eBay Inc.

Prior Public Company Directorships

None

Prior Experience

In July 2015, Mr. Wenig was appointed as President and Chief Executive Officer of eBay Inc. ("eBay"). Prior to that time, he served as President of eBay's Marketplaces business from 2011 to July 2015. Prior to joining eBay, Mr. Wenig was Chief Executive Officer of Thomson Reuters Corporation's ("Thomson Reuters") largest division, Thomson Reuters Markets, from 2008 to 2011; Chief Operating Officer of Reuters Group plc ("Reuters") from 2006 to 2008; and President of Reuters Business divisions from 2003 to 2006.

Reasons for Nomination

- Extensive senior leadership experience gained as the CEO of eBay, including experience in technology, global operations, and strategic planning.
- Critical technology insight into GM's strategies related to the future of mobility, autonomous vehicles, vehicle connectivity, and data monetization gained through various roles at eBay.
- Valuable insight into GM's strategy to enhance the customer experience and earn customers for life gained through various consumer-facing leadership roles at eBay, Thomson Reuters, and Reuters.
- Valuable knowledge of key governance matters gained as the CEO and as a director of eBay.

– 2019 PROXY STATEMENT —

— GENERAL MOTORS 17

Non-Employee Director Compensation

Our non-employee directors receive cash compensation as well as equity compensation in the form of GM Deferred Share Units ("DSUs") for their Board service. Compensation for our non-employee directors is set by the Board at the recommendation of the Governance Committee.

u Guiding Principles

- u Fairly compensate directors for their responsibilities and time commitments.
- u Attract and retain highly qualified directors by offering a compensation program consistent with those at companies of similar size, scope, and complexity.
- u Align the interests of directors with our shareholders by providing a significant portion of compensation in equity and requiring directors to continue to own our common stock (or common stock equivalents).
- u Provide compensation that is simple and transparent to shareholders.

u Annual Review Process

The Governance Committee, which consists solely of independent directors, annually assesses the form and amount of non-employee director compensation and recommends changes, if appropriate, to the Board based upon competitive market practices. GM's Legal Staff also supports the Committee in determining director compensation and designing the related benefit programs. In addition, if the Governance Committee determines it is necessary, it has the authority to engage the services of outside consultants, experts, and others to assist in designing and setting director compensation. As part of its annual review, the Committee conducts extensive benchmarking by reviewing director compensation data for the executive compensation peer group described in "Executive Compensation—Compensation Overview—Peer Group for Compensation Comparisons" on page 42. Following its annual review of GM's director compensation in December 2018, the Governance Committee recommended that the Board maintain the same structure and level of compensation and stock ownership requirements for 2019 as were in place in 2018.

u Director Stock Ownership and Holding Requirements

- u Each non-employee director is required to own our common stock or DSUs with a market value of at least \$500,000.
- u Each director has up to five years from the date he or she is first elected to the Board to meet this ownership requirement.
- u Non-employee directors are prohibited from selling any GM securities or derivatives of GM securities, such as DSUs, while they are members of the Board.
- u Ownership guidelines are reviewed each year to confirm they continue to be effective in aligning the interests of the Board and our shareholders.
- u All of our directors are in compliance with our stock retention requirements. Ms. Miscik and Messrs. Bush and Wenig are within their five-year compliance period and are expected to meet the ownership requirement by the end of such period. All other directors have met or exceeded the ownership requirement.

a Annual Compensation

During 2018, compensation for non-employee directors consisted of the elements described in the table below. We do not pay any other retainers or meeting fees. The Independent Lead Director and Committee Chairs receive additional compensation due to the increased workload and additional responsibilities associated with these positions. In particular, Mr. Solso's compensation as Independent Lead Director reflects the additional time commitment for this role, which includes, among other responsibilities, attending all Board Committee meetings, meeting with the Company's investors, and attending additional meetings with the Company's senior management, including the CEO. For additional information about the roles and responsibilities of our Independent Lead Director, see "Corporate Governance—Board Leadership Structure" on page 22.

Compensation Element	2018
Board Retainer	\$285,000
Independent Lead Director Fee	\$100,000
Audit Committee Chair Fee	\$30,000
All Other Committee Chair Fees (excluding the Executive Committee)	\$20,000

18 GENERAL MOTORS -

Non-employee directors are required to defer at least 50% of their annual Board retainer (\$142,500) into DSUs under the General Motors Company Deferred Compensation Plan for Non-Employee Directors (the "Director Compensation Plan"). Directors may elect to defer all or half of their remaining Board retainer or amounts payable (if any) for serving as Committee Chair or Independent Lead Director into additional DSUs. The fees for a director who joins or leaves the Board or assumes additional responsibilities during the year are prorated for his or her period of service.

u How Deferred Share Units Work

Each DSU is equal in value to a share of GM common stock and is fully vested upon grant, but does not have voting rights. DSUs will not be available for disposition until after the director leaves the Board. After leaving the Board, the director will receive a cash payment or payments based on the number of DSUs in the director's account valued at the average daily closing market price for the quarter immediately preceding payment. Directors will be paid in a lump sum or in annual installments for up to five years, based on their deferral elections. All DSUs granted are rounded up to the nearest whole unit. Any portion of the retainer that is deferred into DSUs may also earn dividend equivalents, which are credited at the end of each calendar year to each director's account in the form of additional DSUs. DSUs granted are determined as follows:



u Other Compensation

As outlined below, we provide certain additional benefits to non-employee directors.

Туре		Purpose
u	Company Vehicles	We provide directors with the use of Company vehicles to provide feedback on our products as wel as enhance the public image of our vehicles. Retired directors also receive the use of a Company vehicle for a period of time. Participants are charged with imputed income based on the lease value of the vehicles and are responsible for associated taxes.
u	Personal Accident Insurance ("PAI")(1)	We provide PAI coverage in the event of accidental death or dismemberment. Directors are responsible for associated taxes on the imputed income from the coverage.

 Ms. Barra, our sole employee director, does not receive additional compensation for her Board service other than the PAI benefit described above, the value of which is reported for Ms. Barra in the Summary Compensation Table on page 58.

Non-employee directors are not eligible to participate in any of the savings or retirement programs for our employees. Other than as described in this section, there are no separate benefit plans for directors.

2019 PROXY STATEMENT -

— GENERAL MOTORS 19

u 2018 Non-Employee Director Compensation Table

This table shows the compensation that each non-employee director received for his or her 2018 Board and Committee service.

Director	Fees Earned or Paid in Cash(1) (\$)	Stock Awards(2) (\$)	All Other Compensation(3) (\$)	Total (\$)
Linda R. Gooden	162,500	126,073	18,782	307,355
Joseph Jimenez	142,500	126,073	23,803	292,376
Jane L. Mendillo	142,500	126,073	9,573	278,146
Judith A. Miscik ⁽⁴⁾	35,625	34,487	1,394	71,506
Michael G. Mullen	162,500	126,073	31,719	320,292
James J. Mulva	162,500	126,073	29,115	317,688
Patricia F. Russo	162,500	126,073	19,261	307,834
Thomas M. Schoewe	172,500	126,073	37,282	335,855
Theodore M. Solso	242,500	126,073	18,990	387,563
Carol M. Stephenson	162,500	126,073	16,823	305,396
Devin N. Wenig ⁽⁵⁾	106,875	97,072	10,889	214,836

(1) This column reflects director compensation eligible to be paid in cash, which consists of 50% of the annual Board retainer (\$142,500) and any applicable Committee Chair or Independent Lead Director fees. Each of the following directors elected to receive DSUs in lieu of such amounts eligible to be paid in cash in the following amounts: Ms. Gooden—\$20,000; Mr. Jimenez—\$142,500; Ms. Mendillo—\$142,500; Admiral Mullen—\$20,000; Mr. Mulva—\$162,500; Ms. Russo—\$20,000; Mr. Solso -\$242,500; Ms. Stephenson-\$81,250; and Mr. Wenig—\$106,875.

(2) Reflects aggregate grant date fair value of DSUs granted in 2018, which does not include any cash fees that directors voluntarily elected to receive as DSUs. Grant date fair value is calculated by multiplying the number of DSUs granted by the closing price of GM common stock on December 31, 2018, which was \$33.45. The holders of DSUs also receive dividend equivalents, which are reinvested in additional DSUs based on the market price of the common stock on the date the dividends are paid.

(3) The following table provides more information on the type and amount of benefits included in the All Other Compensation column.

	Company Vehicle				Company Vehicle		
	Program	Other			Program	Other	
Director	(a)	(b)	Total	Director	(a)	(b)	
Ms. Gooden	\$18,542	\$240	\$18,782	Ms. Russo	\$19,021	\$240	
Mr. Jimenez	\$23,563	\$240	\$23,803	Mr. Schoewe	\$37,042	\$240	
Ms. Mendillo	\$ 9,333	\$240	\$ 9,573	Mr. Solso	\$18,750	\$240	
Ms. Miscik	\$ 1,354	\$ 40	\$ 1,394	Ms. Stephenson	\$16,583	\$240	
Admiral Mullen	\$31,479	\$240	\$31,719	Mr. Wenig	\$10,729	\$160	
Mr. Mulva	\$28,875	\$240	\$29,115				

(a) The Company vehicle program includes the estimated annual lease value of the Company vehicles driven by directors. We include the annual lease value because it is more reflective of the value of the Company vehicle perquisite than the Company's incremental costs, which are generally significantly lower because the Company manufactures and ordinarily disposes of Company vehicles for a profit, resulting in minimal incremental costs, if any. Taxes related to imputed income are the responsibility of each director.

(b) Reflects the cost of premiums for providing personal accident insurance (annual premium cost of \$240 is prorated, as applicable, for the period of service). In addition, Mr. Solso received tickets to attend a special event; the tickets had no incremental cost to the Company.

(4) Ms. Miscik joined the Board on October 8, 2018.

(5) Mr. Wenig joined the Board on April 18, 2018.

20 GENERAL MOTORS -----

Role of the Board of Directors

GM is governed by a Board of Directors and Committees of the Board that meet throughout the year. The Board is elected by shareholders to oversee and provide guidance on the Company's business and affairs. It is the ultimate decision-making body of the Company except for those matters reserved for shareholders by law or pursuant to the Company's governance instruments. The Board is actively engaged in the process of strategic development and oversight of ongoing execution of the Company's strategic plan. It oversees management's activities in connection with proper safeguarding of the assets of the Company, maintenance of appropriate financial and other internal controls, compliance with applicable laws and regulations, and proper governance. The Board is committed to sound corporate governance policies and practices that are designed and routinely assessed to enable the Company to operate its business responsibly, with integrity, and to position GM to compete more effectively, sustain its success, and build long-term shareholder value.

The Board is Actively Engaged in Shaping the Company's Purpose and Overseeing Strategy

Every year, the Board holds a multi-day session devoted to discussing, debating, challenging, and validating management's strategic objectives, initiatives, and execution. During these discussions, directors engage in an active dialogue and shape various aspects of management's strategy and execution. This annual strategy session is supplemented by frequent updates and discussions of GM's strategy throughout the year – at every Board meeting and between regularly scheduled sessions as may be necessary from time to time. Since the last annual meeting, these strategy discussions included review of the Company's recent transformation actions; Cadillac's future growth plans; performance and strategic opportunities in China; regulatory issues related to vehicle efficiency standards; the Company's electric vehicle execution strategy; and other issues critical to the future viability of the Company. Your Board also solicits independent views on GM's business and key industry trends from outside experts – including investment bankers and buy- and sell-side analysts – as well as investors through its robust Director-Shareholder Engagement Policy. For additional information on shareholder engagement, please see pages 31 and 32.

Board Size

The Board sets the number of directors from time to time by resolution adopted by a majority of the directors. The Governance Committee reassesses the suitability of the Board's size at least annually. The Board has the flexibility to increase or decrease the size of the Board as circumstances warrant. The Board is currently composed of 13 members, but Admiral Mullen and Mr. Mulva are not standing for reelection at the Annual Meeting. If all of the Board's nominees are elected, the Board will be composed of 11 members immediately following the Annual Meeting. If any nominee is unable to serve as a director or if any director leaves the Board between Annual Meetings, the Board, by resolution, may reduce the number of directors or elect an individual to fill the resulting vacancy.

Code of Business Conduct and Ethics: "Winning with Integrity"

The Board is committed to the highest legal and ethical standards in fulfilling its responsibilities. We have adopted a code of business conduct and ethics, "Winning with Integrity," ("Code") that applies to our directors, officers, and employees. "Winning with Integrity" forms the foundation for compliance with corporate policies and procedures and creates a Company-wide focus on uncompromising integrity in every aspect of our operations. The Code embodies our expectations for a number of topics, including workplace and vehicle safety, conflicts of

interest, protection of confidential information, insider trading, competition and fair dealing, human rights, community involvement and corporate citizenship, political activities and lobbying, preservation and use of Company assets, and compliance with all laws and regulations applicable to the conduct of our business. Employees are expected to report any conduct that they believe in good faith to be an actual or apparent violation of the Code.

- 2019 PROXY STATEMENT

GENERAL MOTORS 21

Corporate Governance Guidelines

Our Corporate Governance Guidelines form a transparent framework for the effective governance of the Company. The Corporate Governance Guidelines address matters such as the respective roles and responsibilities of the Board and management, the Board's leadership structure, the responsibilities of the Independent Lead Director, director independence, the Board membership criteria, Board Committees, and Board and CEO evaluation. The Governance Committee regularly reviews the Corporate Governance Guidelines and periodically recommends to your Board the adoption of amendments in response to changing regulations, evolving best practices, and shareholder concerns. For a summary of our corporate governance best practices, please see "Proxy Statement Summary—Governance Highlights" on page 3.



Our code of business conduct and ethics, "Winning with Integrity," and Corporate Governance Guidelines and are available on our website at *investor.gm.com/resources*.

Director Independence

GM's Bylaws and Corporate Governance Guidelines define our standards for director independence and reflect applicable New York Stock Exchange ("NYSE") and U.S. Securities and Exchange Commission ("SEC") requirements. At least two-thirds of our directors are and must continue to be independent under these standards. The Governance Committee annually assesses the independence of each director and makes recommendations to the Board. For a director to be "independent." the Board must affirmatively determine that the director has no material relationship with the Company other than his or her service as a director. In addition, members of the Audit Committee and the Executive Compensation Committee (the "Compensation Committee") must meet heightened independence standards under applicable NYSE and SEC rules. Consistent with these standards, the Board has reviewed all relationships between the Company and each director and considered all relevant guantitative and gualitative criteria. The Board has affirmatively determined that all directors were independent during 2018, and that all current members are independent, except Ms. Barra, who serves as CEO.

In recommending to the Board that it determine each director is independent, the Governance Committee considered whether there were any other facts or circumstances that might impair a director's independence. None of these transactions were material to either GM or the director. The Governance Committee also considered that GM, in the ordinary course of business, during the last three years has sold fleet vehicles to and purchased products and services from companies at which some of our directors serve as non-employee directors or executives. The Board determined that these transactions were not material to GM or the other companies involved and that none of our directors had a material interest in transactions with these companies. In each case, these transactions were in the ordinary course of business for GM and the other companies involved and were on terms and conditions available to similarly situated customers and suppliers. Therefore, the Board determined they did not impair such director's independence.

Board Leadership Structure

Your Board has the flexibility to decide when the positions of Chairman and CEO should be combined or separated and whether an executive or an independent director should be Chairman. This allows the Board to choose the leadership structure that will best serve the interests of our shareholders at any particular time. In January 2016, the Board recombined the positions of Chairman and CEO under the leadership of Ms. Barra and designated Mr. Solso as Independent Lead Director. For 2018, your Board unanimously voted to elect Ms. Barra as Chairman of the Board, and the independent directors unanimously voted to appoint Mr. Solso as the Independent Lead Director. The Board's key duties include oversight of strategy, risk management, and legal and regulatory compliance as well as CEO succession planning. In each of these areas, the Board determined that a combined role of Chairman and CEO together with a strong Independent Lead Director and governance best practices is the optimal Board leadership structure for GM at this time. Mr. Solso's perspective on your Board's leadership structure is provided on the following page.

22 GENERAL MOTORS

A Message from the Independent Lead Director Regarding Your Board's Leadership Structure

As the Independent Lead Director, I regularly engage with GM's investors and other key stakeholders on a variety of issues, including GM's corporate governance structure and practices and, importantly, your Board's leadership structure. I want to share with you the same message I deliver during these engagements.

Mary Barra Is the Right Person to Lead Your Board

Your Board carefully considers the appropriate leadership structure for GM and its shareholders on an annual basis and determines whether to combine or split the roles of Chairman and CEO. Your Board believes that Ms. Barra's service as both Chairman and CEO has provided, and continues to provide, a clear and unified strategic vision for GM during this time of unprecedented industry change. As the individual with primary responsibility for managing the Company, Ms. Barra's in-depth knowledge of our business and understanding of GM's day-to-day operations brings focused leadership to your Board. She has been a key leader as we have defined our corporate purpose and vision, reset our culture of safety, and relentlessly focused on putting the customer at the center of everything we do. Her leadership of the Board is especially critical at this time as the Company implements its transformation acceleration, announced in November 2018, and prepares to negotiate important labor agreements in 2019.

Your Board Is Independent and Holds Management Accountable

Your Board holds management accountable. Ten of the eleven director nominees are independent. We have the right mix of skills, qualifications, and experiences to oversee, guide, and challenge the leadership team. We are engaged in shaping and overseeing GM's strategy. Strategy is a part of every Board meeting, and your Board has been deeply involved in GM's recent actions to accelerate GM's transformation and invest in the future. During strategic discussions, Board members engage in active debate and dialogue, challenge and validate management assumptions, and shape various aspects of management's strategy and execution.

My Role as the Independent Lead Director

My job is to complement Ms. Barra's role as Chairman by providing strong independent leadership in my role as the Independent Lead Director with the following key duties and responsibilities:

- Presiding over all Board meetings when the Chairman is not present, including executive sessions of non-management directors, and advising the Chairman of any actions taken;
- Providing Board leadership if circumstances arise in which the role of the Chairman is potentially, or perceived to be, in conflict or if potential conflicts of interest arise for any director;
- Calling executive sessions for non-management directors, relaying feedback from these sessions to the Chairman, and implementing decisions made by the non-management directors;
- Leading non-management directors in the annual evaluation of the CEO's performance, communicating it to the CEO, and overseeing the process for CEO succession;
- Advising on the scope, quality, quantity, and timeliness of the flow of information between management and the Board and approving Board meeting agendas and materials recommended by the Chairman;

- u Approving Board meeting agendas to ensure sufficient time for discussion of all agenda items;
- Serving as a liaison between non-management directors and the Chairman when requested to do so (although all non-management directors have direct and complete access to the Chairman at any time that they deem necessary or appropriate);
- Interviewing, along with the Chair of the Governance Committee, all director candidates and making recommendations to the Governance Committee and the Board;
- Being available to advise the Chairs of the Committees of the Board in fulfilling their designated roles and responsibilities to the Board; and
- Being available, if requested by major shareholders, for consultation and communication in accordance with the Board's Director-Shareholder Engagement Policy.

As always, I am proud to work closely with our Chairman and CEO and my fellow directors as we drive long-term shareholder value. Your Board has significantly refreshed its membership in recent years to ensure it maintains the right mix of skills, qualifications, and experiences to help lead GM through the continued transformation of its business and the automotive industry. As a part of your Board's refreshment and succession planning, I look forward to continuing to provide strong and independent leadership throughout this important transition.

On behalf of the entire Board, thank you for your continued support.



Theodore M. Solso Independent Lead Director

Executive Sessions

Independent directors have an opportunity to meet in executive session without management present as part of each regularly scheduled Board and Committee meeting. Executive sessions are chaired by the Independent Lead Director, Mr. Solso, or the respective Committee Chair.

During executive sessions, the independent directors may review CEO performance, compensation, and succession planning; strategy; key enterprise risks; future Board agendas and the flow of information to directors; corporate governance matters; and any other matters of importance to the Company raised during a meeting or otherwise presented by the independent directors.

The non-management directors of the Board, all of whom are independent, met in executive session six times in 2018.

Board Committees

Your Board of Directors has seven standing Committees: Audit, Cybersecurity, Executive Compensation, Finance, Governance, Risk, and Executive. The key responsibilities, recent activities, and focus areas of each Committee are set forth below, together with their current membership and the number of meetings held in 2018. Each Committee Chair meets regularly with management during the year to discuss Committee business, shape agendas, and facilitate efficient meetings. The Chairman, Ms. Barra, and the Independent Lead Director, Mr. Solso, attend all Committee meetings to serve as a resource and identify topics requiring the full Board's attention. The Board has determined that each member of the Audit, Compensation, Governance, Cybersecurity, Finance, and Risk Committee memberships and combine the Risk and the Cybersecurity Committees into a new Risk and Cybersecurity Committee. The new Committee memberships are described on pages 25 to 27.



Each Committee has a charter governing its activities. Committee charters are available on our website at *investor.gm.com/resources*.

24 GENERAL MOTORS -

AUDIT



Members: Thomas M. Schoewe (Chair), Linda R. Gooden, Jane L. Mendillo, Judith A. Miscik, and Michael G. Mullen

Meetings held in 2018: 7

Thomas M. Schoewe, Chair

Key Responsibilities

- Monitors the effectiveness of GM's financial reporting processes and systems and disclosure and internal controls;
- Selects and engages GM's external auditors and reviews and evaluates the external auditor's audit process;
- u Reviews and evaluates the scope and performance of the internal audit function;
- Facilitates ongoing communications about GM's financial position and affairs between the Board and the external auditors, GM's financial and senior management, and GM's internal audit staff;
- u Reviews GM's policies and procedures regarding ethics and compliance; and
- u Oversees the preparation of the Audit Committee Report and related disclosures for the annual Proxy Statement.

The Board has determined that all members of the Audit Committee meet heightened independence and qualification criteria and are financially literate in accordance with the NYSE Corporate Governance Standards and SEC rules and that Ms. Gooden, Ms. Mendillo, and Mr. Schoewe are each qualified as an "audit committee financial expert" as defined by the SEC.

RECENT ACTIVITIES AND KEY FOCUS AREAS

- Monitored the integration of the Company's new independent auditor, Ernst & Young LLP
- Oversaw management's rollout of the new incident and investigation tracking tool called "AIMS" (Awareline and Issue Management System)
- Oversaw the strategic transformation of GM's internal audit staff, including the enhancement of its digital capabilities
- Reviewed the impact of the Company's new revenue recognition standard on a modified retrospective basis
- Reviewed internal controls over financial reporting to maintain world-class control environment

For additional information about the Audit Committee and its 2018 activities, see its report included in this Proxy Statement, beginning on page 71.

Effective May 10, 2019, the Audit Committee members will be Mr. Schoewe (Chair), Mr. Bush, Ms. Gooden, Ms. Mendillo, and Ms. Miscik.

CYBERSECURITY

Members: Linda R. Gooden (Chair), Michael G. Mullen, and Thomas M. Schoewe

Meetings held in 2018: 4

Linda R. Gooden, Chair

Key Responsibilities

- Oversees the effectiveness of the Company's cybersecurity programs and its practices for identifying, assessing, and mitigating cybersecurity risks;
- Reviews the Company's controls to prevent, detect, and respond to cyberattacks and breaches involving GM's electronic information, intellectual property, sensitive data, connected products, and the connected ecosystem;
- Oversees management's implementation of cybersecurity programs and risk policies and procedures and management's actions to safeguard their effectiveness; and
- Evaluates the Company's cyber-crisis preparedness, incident response plans, and disaster recovery capabilities.

RECENT ACTIVITIES AND KEY FOCUS AREAS

- Utilized a Global Cybersecurity Risk Scorecard to track implementation of cybersecurity programs, risk policies and procedures, and management's actions to safeguard the effectiveness and integrity of GM's electronic systems and facilities
- Continued evaluation of GM's key cybersecurity risks and enterprise and product cybersecurity programs
- Monitored global regulatory developments and shifting consumer expectations on data privacy practices

Effective May 10, 2019, the new Risk and Cybersecurity Committee members will be Ms. Gooden (Chair), Mr. Jimenez, Ms. Miscik, Mr. Schoewe, and Mr. Wenig.

2019 PROXY STATEMENT -

- GENERAL MOTORS 25

EXECUTIVE COMPENSATION



Members: Carol M. Stephenson (Chair), Wesley G. Bush, Joseph Jimenez, James J. Mulva, and Patricia F. Russo

Meetings held in 2018: 6

Carol M. Stephenson, Chair

Key Responsibilities

- Oversees the Company's executive compensation policies, practices, and programs;
- Reviews and approves corporate goals and objectives for compensation, evaluates performance (along with the full Board), and determines compensation levels for the Chairman and CEO;
- Reviews and approves compensation of NEOs, executive officers, and other senior leaders under its purview;
- Oversees compensation policies and practices so that the plans do not encourage unnecessary or excessive risks; and
- u Oversees the Company's compensation policies and practices that promote diversity and inclusion.

The Board has determined that all members of the Compensation Committee meet heightened independence and qualification criteria in accordance with NYSE listing standards and SEC rules. The Compensation Committee's charter permits the Committee to delegate its authority to members of management and also form and delegate authority to subcommittees consisting of one or more members when it deems it appropriate.

RECENT ACTIVITIES AND KEY FOCUS AREAS

- Reviewed compensation programs to ensure the design supports the talent needs of the Company by attracting the talent needed for both today and in the future
- Supported key leadership changes to strengthen our core business and deliver on our vision of a future with zero crashes, zero emissions, and zero congestion
- Revised short-term incentive compensation considerations to better link safety performance and compensation
- Updated key governance documents, including the Company's Equity Grant Policy and the Committee's Delegation of Authority to Management

Effective May 10, 2019, the Compensation Committee members will be Ms. Stephenson (Chair), Mr. Bush, Mr. Jimenez, and Ms. Russo.

26 GENERAL MOTORS

2019 PROXY STATEMENT

FINANCE

Members: James J. Mulva (Chair), Wesley G. Bush, Jane L. Mendillo, Patricia F. Russo, and Thomas M. Schoewe

Meetings held in 2018: 4

Key Responsibilities

James J. Mulva.

Chair

- u Assists the Board in its oversight of financial policies, strategies, and capital structure;
- Reviews the Company's cash management policies and proposed capital plans, capital expenditures, dividend actions, stock repurchases, issuances of debt or equity securities, and credit facility and other borrowings;
- Reviews any significant financial exposures and contingent liabilities of the Company, including foreign exchange, interest rate, and commodities exposures, and the use of derivatives to hedge those exposures; and
- Reviews the regulatory compliance, administration, financing, investment performance, risk and liability profile, and funding of the Company's U.S. pension obligations.

RECENT ACTIVITIES AND KEY FOCUS AREAS

- Continued to oversee GM's disciplined Capital Allocation Strategy
- Maintained focus on macroeconomic factors affecting the Company's performance and results of operations
- Monitored efforts to deliver world-class cost performance following efforts to create structural cost savings and increased focus on cash flow
- Oversaw GM Financial's continued execution of its full captive strategy

Effective May 10, 2019, the Finance Committee members will be Mr. Jimenez (Chair), Mr. Bush, Ms. Mendillo, Ms. Russo, and Mr. Schoewe.

GOVERNANCE AND CORPORATE RESPONSIBILITY



Members: Patricia F. Russo (Chair), Joseph Jimenez, and Carol M. Stephenson

Meetings held in 2018: 4

Patricia F. Russo, Chair

Key Responsibilities

- Reviews the Company's corporate governance framework, including all significant governance policies and procedures;
- Oversees Company policies and strategies related to corporate responsibility, sustainability, and political contributions and lobbying activities;
- Reviews the appropriate composition of the Board and recommends director nominees;
- u Oversees the self-evaluation process of the Board and Committees;
- u Recommends compensation of non-employee directors to the Board; and
- u Reviews and approves related party transactions and any potential Board conflicts of interest, as applicable.

RECENT ACTIVITIES AND KEY FOCUS AREAS

- Continued Board succession planning and refreshment with the recruitment of Ms. Miscik and Mr. Bush
- Managed Director-Shareholder Engagement Policy, which facilitated important feedback to the Board
- Maintained focus on ESG strategy to improve GM's third-party rankings and performance
- Expanded oversight of lobbying activities as part of the annual review of U.S. political expenditures

Effective May 10, 2019, the Governance and Corporate Responsibility Committee members will be Ms. Russo (Chair), Ms. Mendillo, Mr. Solso, and Ms. Stephenson. RISK

Members: Michael G. Mullen (Chair), Linda R. Gooden, Judith A. Miscik, James J. Mulva, Thomas M. Schoewe, and Devin N. Wenig

Admiral Michael G. Mullen, *Meetings held in 2018: 4* Chair

Key Responsibilities

- u Assists the Board in its oversight of the Company's risk management framework and practices;
- Reviews the Company's risk culture, including open risk discussions and the integration of risk management into the Company's behaviors, decision making, and processes;
- Reviews management's evaluation of strategic and operating risks including risk concentrations, mitigating measures and the types and levels of risk that are acceptable in the pursuit and protection of shareholder value;
- u Reviews the impact of the Company's programs and practices regarding vehicle and workplace safety; and
- u Reviews risks related to the Company's public policy positions in the U.S. and internationally.

RECENT ACTIVITIES AND KEY FOCUS AREAS

- Reviewed efforts to develop a stronger, more effective, enterprisewide workplace safety culture
- Conducted review of key strategic and business risks, including trade, labor, asset sustainment, vehicle safety, and others
- Evaluated key public policy, geopolitical, and region-specific risks (including Korea and China) and reviewed mitigating actions taken by management
- Reviewed results of the annual enterprise risk assessment, including determination of enterprise risk focus for 2019

Effective May 10, 2019, the new Risk and Cybersecurity Committee members will be Ms. Gooden (Chair), Mr. Jimenez, Ms. Miscik, Mr. Schoewe, and Mr. Wenig.

EXECUTIVE

Your Board has an Executive Committee composed of the Chairman and CEO, the Independent Lead Director, and the Chairs of all other standing Committees. The Executive Committee is chaired by Ms. Barra, and it can act on certain limited matters for the full Board in intervals between meetings of the Board. The Executive Committee meets as necessary, and all actions by the Executive Committee are reported and ratified at the next succeeding Board meeting. The Executive Committee did not meet in 2018.

2019 PROXY STATEMENT —

- GENERAL MOTORS 27

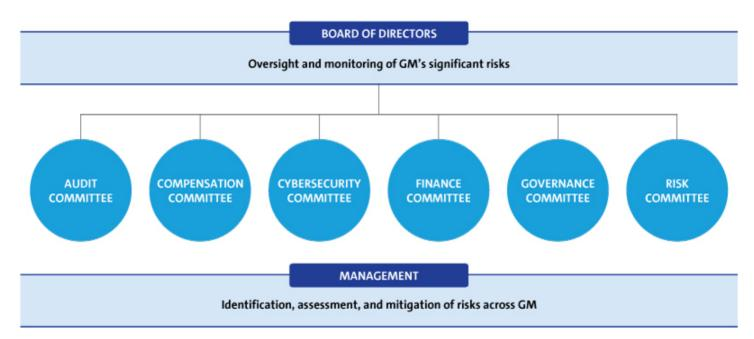
Access to Outside Advisors

The Board and each Board Committee can select and retain the services of outside advisors at the Company's expense.

Board and Committee Meetings and Attendance

In 2018, your Board held a total of 10 meetings, and average director attendance at Board and Committee meetings was 96%. Each director standing for re-election attended at least 75% of the total meetings of the Board and Committees on which he or she served in 2018. Directors are expected to attend our Annual Meeting of Shareholders, which is held in conjunction with a regularly scheduled Board meeting. All directors in office at such time attended the 2018 Annual Meeting.

Board and Committee Oversight of Risk



Your Board has the overall responsibility for risk oversight, with a focus on the most significant risks facing the Company. At GM, effective risk management is everyone's responsibility, with the tone established by Ms. Barra, our CEO and Chief Risk Officer, and other members of management, specifically the Senior Leadership Team. The Senior Leadership Team also utilizes our Risk Advisory Council, an executive-level body with delegates from each business and function to discuss and monitor the most significant enterprise risks in a cross-functional setting. They are tasked with championing risk management practices and integrating them into their functional or regional business units. An annual risk assessment to prioritize the most significant enterprise risks to GM is reviewed with the Risk Committee and serves to guide the focus and selection of risks that are brought to the Risk Committee for review or covered by the full Board or Committees. Your Board discharges its risk oversight responsibilities both as a whole and through delegation to its Committees, particularly the Risk Committee. The Board receives regular reports from management on particular risks within the Company through review of the Company's strategic plan and through regular communication with its Committees. Management provides comprehensive reports to the Risk Committee on the key strategic, operating, vehicle and workplace safety, financial, and compliance risks facing the Company, including management's response to managing and mitigating such risks, as appropriate. The Strategic Risk Management, Compliance, and GM Audit Service teams play a key role in setting GM's risk management guidelines, providing a consistent approach to risk and controls and independent assurance, which assists the Risk, Audit, and Cybersecurity Committees in fulfilling their oversight obligations.

The Chair of the Risk Committee coordinates with the Chairs of the other Board Committees in their review of the Company's risks that have been delegated to these Committees to support them in coordinating the relationship between risk management policies and practices and their respective oversight responsibilities. Each of the other Committees, which meet regularly and report back to the Board, is responsible for oversight of risk management practices for categories of risks relevant to the subject matter of such Committee.

28 GENERAL MOTORS

This structure allows the Company to pursue its risk management vision of:

- u Creating a risk-aware culture across the enterprise to facilitate open transparent dialogue;
- u Striving to focus on strategic and cross-functional analysis to identify future and emerging risks; and
- u Making sure risks are taken into consideration before critical decisions are made.

As part of the risk management process, each of the Company's business units and functions is responsible for identifying key risks that could affect the achievement of business goals and strategies or impact our customers or the environment, for assessing and prioritizing the risks, and for proposing actions to be taken to manage and mitigate such risks, as appropriate. In 2018, the Company launched a new forum, which includes the CEO and CFO, to encourage and monitor risk at a business and functional level. Each business unit and functional head reports on various risk management issues, including the integration of risk management practices into its area of responsibility, key risks to its business area, and any emerging risks. By the end of 2019, each of the Company's business units and functions will have conducted such a review. Highlights of these reviews are provided to the Risk Committee on a quarterly basis.

Your Board believes that its structure for risk oversight provides for open communication between management and the Board and its Committees, which effectively supports management's enterprise risk management program. In addition, strong independent directors chair each of the Committees involved in risk oversight, and all directors are involved in the risk assessment and ongoing risk reviews.

People Development

Your Board believes that one of its primary responsibilities is to oversee the development of executive-level talent to successfully execute GM's strategy. Management succession is regularly discussed by the directors with the CEO and during the Board's executive sessions. The Board reviews candidates for all senior executive positions to confirm that qualified and diverse successor-candidates are available for all positions and that development plans are being utilized to strengthen the skills and qualifications of successor-candidates.

Board oversight drives culture and increases diversity and inclusive behaviors.

The Board's investment in people development does not stop with management succession planning. It actively takes an interest in making sure all employees are fully engaged and realizing their potential. To accomplish this, the Board annually reviews the diversity pipeline at all levels of the Company and receives an update on various hiring initiatives for diversity groups supported by the Company. At this time, the Board believes it has a deep and diverse talent pipeline from which to promote employees at all levels of the Company.

Since 2012, another tool the Board has used to monitor people development is review of results from the Company's salaried and hourly Workplace of Choice survey. This provides the Board with feedback and enables it to hold leaders accountable for developing talent and maintaining a winning culture.

The Board also believes that visits to Company facilities enable it to judge the Company's cultural journey first-hand. For example, within the past year, the Board has visited the Company's Global Propulsion Engineering Center, its Performance and Racing Center, its Research and Development laboratories, and its autonomous vehicle subsidiary, Cruise. These experiences enable the Board to judge whether the Company is adopting business practices that create the engaged and stable workforce that is needed to create competitive advantage.

For additional information on human capital management initiatives and actions to create an inclusive culture, see our Sustainability Report at *gmsustainability.com* and Diversity and Inclusion Report at

gm.com/content/dam/company/docs/us/en/gmcom/GM_Diversity_and_Inclusion.pdf

CEO Succession Planning

Our Independent Lead Director oversees the process for CEO succession and leads, at least annually, the Board's discussion of CEO succession planning. Our CEO provides the Board with recommendations for and evaluations of potential CEO successors and reviews with the Board development plans for these successors. Directors engage with potential CEO and senior management talent at Board and Committee meetings and in less formal settings to enable directors to personally assess candidates. The Board reviews management succession in the ordinary course of business as well as contingency planning in the event of an emergency or unanticipated event.

Board and Committee Evaluations

The Board and each Committee conduct an annual self-evaluation to assess effectiveness and consider opportunities for improvement. As part of the evaluation process, each director completes a written questionnaire and is also interviewed by the Chairman and, if requested

2019 PROXY STATEMENT -

GENERAL MOTORS 29

CORPORATE GOVERNANCE

or needed, the Independent Lead Director. The results of the written questionnaires are compiled anonymously by the Corporate Secretary in the form of summaries for the full Board and each Committee. The feedback received from the questionnaires and interviews is reviewed and discussed by the Governance Committee (as it relates to both the Board and all Committees) and each other Committee (as it relates to such Committee). Following review and discussion by the Committees, the Chairman and the Chair of the Governance Committee summarize the results of the evaluations and report to the full Board for discussion and any action items. In addition, the Chairman and, if applicable, the Independent Lead Director provide feedback from the individual director interviews to the full Board.

Matters considered in evaluations include the following:

- u The effectiveness of the Board's leadership and Committee structure;
- Board and Committee skills' composition and diversity and Board succession planning;
- Board and Committee culture and dynamics, including the effectiveness of discussion and debate at Board and Committee meetings;
- uThe quality of Board and Committee agendas and the appropriateness of Board and Committee priorities;
- uThe dynamics between the Board and management, including the quality of management presentations and information provided to the Board and Committees; and
- uThe contributions and performance of individual directors, including the Chairman, Independent Lead Director, and Committee Chairs.

Annual Evaluation of CEO

The CEO reports annually to the Board regarding achievement of previously established goals and objectives. The non-management directors, meeting separately in executive session, annually conduct a formal evaluation of the CEO, which is communicated to the CEO by the Independent Lead Director. The evaluation is based on both objective and subjective criteria, including, but not limited to: the Company's financial performance; accomplishment of ongoing initiatives in furtherance of the Company's long-term strategic objectives; and development of the Company's top management team. The results of the evaluation are considered by the Compensation Committee in its deliberations when determining the compensation of the CEO as further described in "Executive Compensation" on page 37.

Director Orientation and Continuing Education

All new directors participate in the Company's director orientation program, which generally commences promptly after the meeting at which a new director is elected. The Governance Committee oversees this orientation program to on-board new directors through the preparation of GM-specific and other background materials and meetings with senior management. The orientation also includes tours of one or more GM plants, a visit to the Design Studio at the Warren Technical Center, dealer visits, and/or attendance at auto show events. The orientation enables new directors to become familiar with the Company's business and strategic plans; significant financial matters; core values, including ethics, compliance programs, and corporate governance practices; and other key policies and practices, including, but not limited to sustainability, vehicle and workplace safety, public policy and governance relations, risk management, and investor relations.

Continuing education opportunities are provided to keep directors updated with information about the Company and its strategy, operations, products, and other matters relevant to Board service. Board members are encouraged to visit GM facilities and dealers and attend auto shows and other key corporate and industry events to enhance their understanding of the Company and its competitors in the auto industry. In addition, all directors are encouraged to attend, at our expense, director continuing education programs sponsored by governance organizations and other institutions.

30 GENERAL MOTORS

Director Service on Other Public Company Boards

The Board recognizes that service on other public company boards provides valuable governance and leadership experience that benefits the Company. The Board also believes, however, that it is critical that directors dedicate sufficient time to their service on the Company's Board. Directors are expected to advise the Chairman of the Board, Independent Lead Director, or Chair of the Governance Committee in advance of accepting an invitation to serve on another board of directors or any audit committee of another public company board. This provides an opportunity to assess the impact of joining another board based on various factors relevant to the specific situation, including the nature and extent of a director's other professional obligations and the time commitment attendant to the new position. Directors who are engaged in active, full-time employment, for example, could have less time to devote to Board service than a director whose principal occupation is serving on boards.

Our Corporate Governance Guidelines provide that without obtaining the approval of the Board:

- u A director may not serve on the boards of more than four other public companies (excluding nonprofits and subsidiaries).
- u No member of the Audit Committee may serve on more than two other public company audit committees.

In general, senior members of management may not serve on the board of more than one other public company or for-profit entity and must obtain the approval of the Governance Committee prior to accepting an invitation to serve on an outside board.

All directors and senior members of management are in compliance with this policy.

Compensation Committee Interlocks and Insider Participation

Mses. Stephenson and Russo and Messrs. Bush, Jimenez, and Mulva served on the Compensation Committee in 2018. During 2018 and as of the date of this Proxy Statement, none of the members of the Compensation Committee was or is an officer or employee of the Company, and no executive officer of the Company served or serves on the compensation committee or board of any company that employed or employs any member of the Company's Compensation Committee or Board of Directors.

Shareholder Engagement

A priority for the Board is to meet with and hear from shareholders. Your Board and management regularly engage with shareholders in a variety of forums – from in-person and telephonic meetings to investor events and industry conferences. This dialogue helps the Board and management gain feedback on a variety of topics, including strategic and financial performance, operations, products, executive compensation, Board composition, and leadership structure, as well as on important environmental and social issues. The constructive insights, experiences, and ideas exchanged during these engagements enable your Board to further evaluate and assess key initiatives from different perspectives and viewpoints.

- 2019 PROXY STATEMENT -

- GENERAL MOTORS 31

Table of Contents

CORPORATE GOVERNANCE

DIRECTOR-SHAREHOLDER	The table below provides an overview of the common the annual meeting that led to boardroom discussion and ac		
ENGAGEMENT POLICY (adopted in 2016)	Message	Actions	
uFrequent and recurring proactive	Encouraged to communicate the Board's succession plan given retirements of Admiral Michael G. Mullen and James J. Mulva.	Please see page 9 for actions taken to maintain the right Board at the right time for GM.	
and reactive engagement sessions with our largest shareholders	Encouraged to further explain the Board's role in capital allocation planning.	Please see page 5 for a description of GM's current Capital Allocation Framework and the Board's oversight role in its development and oversight.	
u Shareholders and analysts invited to Board meetings on an annual basis Since the beginning of 2019, members of the Board, including our Independent Lead Director, have met in person with shareholders representing approximately	Encouraged to further explain how GM's corporate purpose and culture align with its long-term strategy and how they enhance human capital management initiatives.	Launched "We Are General Motors" to further align employees with our purpose and vision of zero crashes, zero emissions, and zero congestion. Please see the Q&A on page i for additional information on GM's approach to culture and strategy.	
	Encouraged to enhance the Board's oversight of lobbying activities.	Amended the Governance Committee charter to include oversight of lobbying activities. Please see page 33 for additional information on GM's comprehensive political and lobbying disclosure.	
21% of shares outstanding.	Encouraged to develop processes and disclosures related to climate change.	Conducted first internal climate workshop to analyze, prepare, and adapt to two-degree scenario planning. See Sustainability Report at <i>gmsustainability.com</i> for additional information.	
	Encouraged to include safety and ESG metrics in executive compensation decisions.	Added safety as a consideration in individual performance for short-term incentive awards to further drive accountability and reinforce or safety culture.	
		ore online.	
	Instructions on contacting our Board or investor.gm.com/resources.	f Directors are available on our website at	

Shareholder Protections

Your Board is committed to governance structures and practices that protect shareholder value and important shareholder rights. Our Governance Committee regularly reviews these structures and practices, which include the following:

- Supermajority of independent directors serving on the Board, with all standing committees (except the Executive Committee) composed entirely of independent directors;
- u Annual election of all directors;
- u Annual election by non-employee directors of Chairman and, if Chairman is CEO, Independent Lead Director;
- u Oversight of code of business conduct and ethics, "Winning with Integrity;

32 GENERAL MOTORS -

- u One-share, one-vote standard;
- Majority voting standard for the election of directors in uncontested elections (plurality voting standard in contested elections), coupled with a director resignation policy;
- u Shareholder right to call for a special meeting;
- Proxy access permitting a shareholder, or a group of up to 20 shareholders owning at least 3% of the Company's outstanding voting shares continuously for at least three years, to nominate

CORPORATE GOVERNANCE

and include in the Company's proxy materials director nominees (two individuals or 20% of the Board, whichever is greater);

u No poison pill or dual-class shares;

- u Oversight of political contributions and lobbying;
- u Executive sessions without management present; and
- u Director-Shareholder Engagement Policy that contemplates proactive and productive engagement with shareholders.

Corporate Political Contributions and Lobbying Expenditures

We participate in the political process to help shape public policy and address legislation that impacts GM, our industry, and our shareholders. GM has a history of supporting and will continue to support public policies that work to drive or are necessary to further the achievement of our long-term, sustainable growth. To guide our activities, the Board has adopted a U.S. Corporate Political Contributions and Expenditures Policy ("Political Contributions Policy"). The Political Contributions Policy and the other policies and procedures of the Company guide GM's approach to political contributions.

In addition, as specified in its charter, the Governance Committee oversees this policy and annually reviews the Company's engagement in the public policy process. The Governance Committee also annually reviews all corporate political contributions, reviews GM Political Action Committee ("GM PAC") contributions and expenditures (which are funded entirely by voluntary employee contributions) and the process by which they are made, and receives multiple updates each year regarding the Company's lobbying expenditures.

The Board also receives a monthly report on the most pressing public policy issues. It uses this report to continuously assess which issues are important to the Company's long-term interests and which organizations the Company is working with to advance those interests.

In keeping with our goal of transparency, our Political Contributions Policy and annual voluntary report of U.S. political contributions (the "Report") are available on our website at investor.gm.com/resources.

The Report includes information about contributions to political organizations known as "section 527 organizations"; corporate contributions to individual candidates for state and local office; portions of dues or similar payments to trade associations and social welfare organizations to the extent the dues or other payments equal or exceed \$50,000 and are attributable to political purposes; and links to the GM quarterly and semi-annual reports required by the Lobbying Disclosure Act.

Certain Relationships and Related Party Transactions

Our code of business conduct and ethics, "Winning with Integrity," requires all of our employees and directors to avoid any activity that is in conflict with our business interests. In addition, your Board has adopted a written policy regarding the review and approval or ratification of "related party transactions." Under the Related Party Transactions Policy, which is administered by our Governance Committee, directors and executive officers must report any potential related party transactions (including transactions involving immediate family members of directors and executive officers) to the General Counsel or Corporate Secretary to determine whether the transaction constitutes a related party transaction.

For purposes of our Related Party Transactions Policy, a related party transaction includes transactions in which our Company is a participant, the amount involved exceeds \$120,000, and a "related party" has or will have a direct or an indirect material interest. Related parties of our Company consist of directors (including nominees for election as directors), executive officers, shareholders beneficially owning more than 5% of the Company's voting securities, and the immediate family members of these individuals.

Once a related party transaction has been identified, the Governance Committee will review all of the relevant facts and circumstances and approve or disapprove entry into the transaction.



u Factors Used in Assessing Related Party Transactions

- Whether the terms of the related party transaction are fair to the Company and on the same basis as if the transaction had occurred on an arms-length basis;
- Whether there are any compelling business reasons for the Company to enter into the related party transaction and the nature of alternative transactions, if any;
- Whether the related party transaction would impair the independence of an otherwise independent director;
- u Whether the Company was notified about the related party transaction before its commencement, and if not, why preapproval was not sought and whether subsequent ratification would be detrimental to the Company; and
- u Whether the related party transaction would present an improper conflict of interest for any director or executive officer of the Company, taking into account the specific facts and circumstances of such transaction.

If any member of the Governance Committee has a potential interest in any related party transaction, such member will recuse himself or herself and abstain from voting on the approval or ratification of the related party transaction, but may participate in all or a portion of the Governance Committee's discussions of the related party transaction if requested by the Chair of the Governance Committee. As required under SEC rules, we disclose all related party transactions annually in our Proxy Statement.

The son of Craig Glidden, Executive Vice President and General Counsel, is employed by the Company in a non-executive position and in 2018 received compensation of \$248,767 and customary Company benefits. His total compensation is similar to the total compensation provided to other employees of the same level with similar responsibilities. The terms of his son's employment with GM were approved by the Governance and Corporate Responsibility Committee pursuant to the Company's Related Party Transactions Policy.

In the first quarter of 2018, we repurchased 2,518,257 shares of our common stock from the UAW Retiree Medical Benefits Trust, a greater than 5% beneficial owner of GM's common stock, at a cash price of \$39.71 per share, for a total consideration of \$100 million (the "Repurchase"). The price paid in the Repurchase represented a 1% discount over the closing price of our common stock on the day the Repurchase was announced. The Repurchase was made pursuant to our previously authorized stock repurchase program and was approved by the Board pursuant to the Company's Related Party Transactions Policy.

34 GENERAL MOTORS -

SECURITY OWNERSHIP INFORMATION

Security Ownership of Directors, Named Executive Officers, and Certain Other Beneficial Owners

The following table and accompanying footnotes show information regarding the beneficial ownership of GM's issued and outstanding common stock by (i) each of our directors and NEOs, and all directors and executive officers as a group, each as of April 1, 2019, and (ii) each person known by us to beneficially own more than 5% of the issued and outstanding common stock as of the dates indicated in the footnotes. All directors and officers have sole voting and dispositive power over the shares.

Name	Shares of Common Stock Beneficially Owned	Percentage of Outstanding Shares
Non-Employee Directors(1)		
Wesley G. Bush	_	*
Linda R. Gooden	1,000(2)	*
Joseph Jimenez	32,330(2)	*
Jane L. Mendillo	4,560(2)	*
Judith A. Miscik	_	*
Michael G. Mullen	750(2)	*
James J. Mulva	28,343(2)	*
Patricia F. Russo	12,300(2)	*
Thomas M. Schoewe	22,005(2)	*
Theodore M. Solso	5,000(2)	*
Carol M. Stephenson	800(2)	*
Devin N. Wenig	—	*
Named Executive Officers(1)		
Mary T. Barra	3,703,390(3)	*
Dhivya Suryadevara	167,043(3)	*
Daniel Ammann	1,009,850(3)	*
Mark L. Reuss	655,717(3)	*
Alan S. Batey	279,857(3)	*
Charles K. Stevens III	165,174(3)	*
All Directors and Executive Officers as a Group (23 persons, including the foregoing)	7,235,093(3)	*
Certain Other Beneficial Owners(4)		
Capital World Investors(5)**	103,755,329	7.3%
The Vanguard Group(6)	100,405,163	7.1%
UAW Retiree Medical Benefits Trust(7)	100,150,000	7.0%
BlackRock, Inc.(8)**	78,211,614	5.5%
Berkshire Hathaway Inc.(9)	72,269,696	5.1%

2019 PROXY STATEMENT -

- GENERAL MOTORS 35

Table of Contents

SECURITY OWNERSHIP INFORMATION

- * Less than 1%.
- ** BlackRock, Inc., and certain affiliates of Capital World Investors provide investment management services to Company-sponsored pension plans. The total amount of the fees will fluctuate based on allocation decisions made by the applicable fiduciary.
- (1) c/o General Motors Company, 300 Renaissance Center, Detroit, Michigan 48265.
- (2) Directors are granted Deferred Share Units ("DSUs"), which are unit equivalents of our common stock, under the Director Compensation Plan described on page 18. Directors hold the following number of DSUs: 16,912 DSUs for Ms. Gooden; 29,881 DSUs for Mr. Jimenez; 20,875 DSUs for Ms. Mendillo; 1,043 DSUs for Ms. Miscik; 25,103 DSUs for Adm. Mullen; 55,980 DSUs for Mr. Mulva; 35,010 DSUs for Ms. Russo; 30,005 DSUs for Mr. Schoewe; 74,342 DSUs for Mr. Solso; 59,317 DSUs for Ms. Stephenson; and 5,928 DSUs for Mr. Wenig.
- (3) These amounts include shares that may be acquired upon exercise of stock options that are currently exercisable or will become exercisable within 60 days of April 1, 2019, as follows: 2,655,387 shares for Ms. Barra; 156,302 shares for Ms. Suryadevara; 995,850 shares for Mr. Ammann; 342,248 shares for Mr. Reuss; 189,324 shares for Mr. Batey; and 165,174 shares for Mr. Stevens.
- (4) The Company is permitted to rely on the information reported by each beneficial owner in filings with the Securities and Exchange Commission ("SEC") and has no reason to believe that the information is incomplete or inaccurate or that the beneficial owner should have filed an amended report and did not.
- (5) Based solely on information set forth in Schedule 13G filed with the SEC on February 14, 2019, Capital World Investors reported that as of December 31, 2018, it had sole voting and dispositive power for 103,755,329 shares of GM's outstanding common stock. No shared voting or dispositive powers were reported. Capital World Investors divisions of Capital Research and Management Company and Capital International Limited collectively provide investment management services under the name Capital World Investors. The address for Capital World Investors is 333 South Hope Street, Los Angeles, California 90071.
- (6) Based solely on Schedule 13G/A filed with the SEC on February 11, 2019, The Vanguard Group reported that it and its subsidiaries listed on Appendix A of Schedule 13G/A were the beneficial owners of 100,405,163 shares of GM's outstanding common stock as of December 31, 2018. As of December 31, 2018, The Vanguard Group had the sole power to vote 1,506,930 shares; the sole power to dispose of 98,680,854 shares; the shared power to vote 284,478 shares; and the shared power to dispose of 1,724,309 shares. The address for The Vanguard Group is 100 Vanguard Boulevard, Malvern, Pennsylvania 19355.
- (7) Based solely on information set forth in a Form 4 filed with the SEC on March 5, 2018, the UAW Retiree Medical Benefits Trust, as advised by its fiduciary and investment advisor Brock Fiduciary Services LLC, reported that as of March 5, 2018, it had shared voting and dispositive power of 100,150,000 shares of GM's outstanding common stock. No sole voting and dispositive powers were reported. The address for the UAW Retiree Medical Benefits Trust is 200 Walker Street, Detroit, Michigan 48207. The UAW Medical Benefits Trust's percentage ownership is based on 1,420,831,726 shares of our common stock outstanding as of April 8, 2019.

Pursuant to the Stockholders Agreement dated October 15, 2009, between the Company and the UAW Retiree Medical Benefits Trust, the Trust will vote its shares of our common stock on each matter presented to the shareholders at the Annual Meeting in the same proportionate manner as the holders of our common stock other than our directors and executive officers. The Trust will be subject to the terms of the Stockholders Agreement until it beneficially owns less than 2% of the shares of our common stock then issued and outstanding.

- (8) Based solely on information set forth in Schedule 13G/A filed with the SEC on February 4, 2019, Blackrock, Inc., reported that it and its subsidiaries listed on Exhibit A to Schedule 13G/A were the beneficial owners of 78,211,614 shares of GM's outstanding common stock as of December 31, 2018. BlackRock reported having sole voting power for 67,432,668 shares and sole dispositive power of 78,211,614 shares. No shared voting or dispositive powers were reported. The address for BlackRock, Inc., is 55 East 52nd Street, New York, New York 10055.
- (9) Based solely on information set forth in Schedule 13G filed with the SEC on February 14, 2019, Warren E. Buffet and Berkshire Hathaway Inc. and its subsidiaries listed on Exhibit A to Schedule 13G reported being the beneficial owners of 72,269,696 shares of GM's outstanding common stock as of December 31, 2018, having shared voting and dispositive power of 72,269,696 shares. No sole voting or dispositive power was reported.

Section 16(a) Beneficial Ownership Reporting Compliance

Federal securities laws require that our directors and executive officers and shareholders that own more than 10% of our common stock report to the SEC and the Company certain changes in ownership and ownership information within specified periods. Based solely on a review of the reports furnished to us or filed with the SEC and upon information furnished by these people, we believe that during 2018 all of our directors and officers timely filed all reports they were required to file under Section 16(a) of the Securities Exchange Act of 1934.

36 GENERAL MOTORS

Table of Contents

Compensation Discussion and Analysis (CD&A)			
Compensation Overview			
Compensation Principles			
Compensation Elements			
Performance Measures			
Performance Results and Compensation Decisions			
Compensation Policies and Governance Practices			
Compensation Committee Report			

Executive Compensation Tables	
Summary Compensation Table	58
Grants of Plan-Based Awards	60
Outstanding Equity Awards at Fiscal Year-End	61
Option Exercises and Stock Vested	62
Pension Benefits	62
Nonqualified Deferred Compensation Plan	64
Potential Payments Upon Termination	64
Equity Compensation Plan Information	68

Defined Terms

AFCF	-	Automotive Free Cash Flow	NEO	-	Named Executive Officer
DB	-	Defined Benefit	NQ	-	Non-Qualified
DC	-	Defined Contribution	OEM	-	Original Equipment Manufacturer
DSV	-	Driving Stockholder Value	PSU	-	Performance Share Unit
EBIT	-	Earnings Before Interest and Taxes	RSA	-	Restricted Stock Award
EPS	-	Earnings Per Share	ROIC	-	Return on Invested Capital
ESG	-	Environmental, Social, and Governance 🔎	RSU	_	Restricted Stock Unit
LTIP	-	Long-Term Incentive Plan	STIP	_	Short-Term Incentive Plan
GAAP	-	Generally Accepted Accounting Principles			
			TSR	-	Total Shareholder Return

Our Named Executive Officers

Mary T. Barra		Chairman and Chief Executive Officer	
Dhivya Suryadevara Executive Vice President and Chief Financial Officer		Executive Vice President and Chief Financial Officer	
Daniel Ammann	nn President		
Mark L. Reuss Executive Vice President and President, Global Product Group and Cadillac		Executive Vice President and President, Global Product Group and Cadillac	
Alan S. Batey Executive Vice President and President, North America		Executive Vice President and President, North America	
Charles K. Stevens, III	and the second s	Advisor and Former Executive Vice President and Chief Financial Officer	

Positions as of December 31, 2018.

- 2019 PROXY STATEMENT -

Comp	ensation Overview	
u Ol	Ir Company Performance	
	e continued to focus on our goal of a world with zero crashes, zero emissions, and zero cong ate how we are positioning GM to win in the core automotive business and the future of personal i	
	KEY HIGHLIGHTS	
۵	\$2.3 billion returned to shareholders through dividends and share repurchases, increased revenue 1% to \$147.0 billion, and achieved the Company's second-highest EPS-adjusted of \$6.54 in a highly volatile environment in 2018	We ended 2018 with the following key financial results ⁽¹⁾ :
GN PIRARCIAL	GM Financial generated record-breaking earnings before tax of \$1.9 billion , up 58.3% versus 2017	\$147.0B
<u>GM</u>	Delivered record average transaction prices in the U.S. of nearly \$36,000 for 2018	REVENUE
	In the U.S., across all brands, sold nearly 1.3 million crossovers and SUVs . The following five vehicles had record calendar-year sales: Chevrolet Traverse, Chevrolet Equinox, Chevrolet Trax, Buick Encore, and GMC Terrain	
@	Sold more than 1.2 million Buick vehicles worldwide and expanded the Buick Avenir line, which represents 20% of Buick's retail sales in the U.S.	\$11.8B
6 -	In the U.S., Chevrolet and GMC sold nearly 1 million pickup trucks, more than any other automaker for the fifth consecutive year	EBIT-ADJ ⁽²⁾
-	Launched the all-new 2019 Chevrolet Silverado 1500. Debuted the all-new 2019 Chevrolet Blazer to further compete in the mid-size SUV category	
GMC	Launched the all-new 2019 GMC Sierra 1500. More than 70% of GMC deliveries were premium Denali and AT4 models in the U.S. in 2018	8% EBIT-ADJ
	Launched the first-ever Cadillac XT4 compact SUV, which became the best-selling vehicle in its segment just two months after launch. Cadillac will introduce a new model on average every six months through 2021	MARGIN ⁽²⁾
Oň	Provided complimentary Crisis Assist to OnStar-enabled vehicles in the areas impacted by Hurricane Florence, Hurricane Michael, and the California wildfires 🜌	
	SoftBank committed to investing a total of \$2.25 billion in GM Cruise to further strengthen the Company's plan to commercialize autonomous vehicle technology at large scale <i>scale</i>	24.9% ROIC-ADJ ⁽²⁾
Cruise	Collaborated with Honda, which has committed $$2.75$ billion to develop and deploy a new, purpose-built, shared autonomous vehicle with GM and GM Cruise \blacksquare	
Cruise	Autonomous vehicle test fleet fully transitioned to Gen 3 vehicles that are intended for commercial launch. Partnered with DoorDash to pilot zero emission food deliveries in San Francisco 🖉	\$C E 4
	Revealed the next-generation battery electric vehicle architecture and announced that Cadillac will lead the Company's move toward an all-electric future \square	\$6.54 EPS-
M/VEN	Expanded car-sharing platform to include peer-to-peer rental offerings to 190,000 Maven members as of year-end 2018 💋	DILUTED-ADJ ⁽²⁾
(2) These	nancial information relates to our continuing operations. e are non-GAAP financial measures. Refer to Appendix A for a reconciliation of EBIT-adjusted, EBIT-adjusted mar d-adjusted to their closest comparable GAAP measure.	gin, ROIC-adjusted, and EPS-

u Leadership Changes

The Company made the following leadership changes:

- Charles K. Stevens, III Transitioned to an advisory role effective September 1, 2018, after serving as Executive Vice President and Chief Financial Officer since January 15, 2014; retired from the Company effective March 1, 2019.
- Dhivya Suryadevara Promoted to Executive Vice President and Chief Financial Officer effective September 1, 2018, succeeding Charles K. Stevens, III.
- Daniel Ammann Transitioned to Chief Executive Officer of GM Cruise effective January 1, 2019.
- Mark L. Reuss Assumed additional responsibilities for Global Cadillac as Executive Vice President and President, Global Product Group and Cadillac, effective June 21, 2018. Named President on January 3, 2019, succeeding Daniel Ammann.
- Alan S. Batey Transitioned to an advisory role effective April 1, 2019, after serving as Executive Vice President and President, North America, since January 15, 2014.

u Compensation Governance and Best Practices

WHAT WE DO


- ü Provide short-term and long-term incentive plans with performance targets aligned to business goals
- ii Conduct annual advisory vote for shareholders to approve executive compensation
- ii Maintain a Compensation Committee composed entirely of independent directors
- ii Require stock ownership for all senior leaders
- ü Continue to engage with shareholders on various topics with members of management and directors, including our Compensation Committee and our Independent Lead Director
- i Include non-compete and non-solicitation terms in all grant agreements with senior leaders
- ii Retain an independent executive compensation consultant to the Compensation Committee
- ü Maintain an Insider Trading Policy requiring directors, executive officers, and all other senior leaders to trade only during established window periods after contacting the GM Legal Staff prior to any sales or purchases of common stock
- ü Require equity awards to have a double trigger (termination of employment and change in control) to initiate protection provisions of outstanding awards
- ii Complete an annual incentive compensation risk review
- i Maintain a clawback policy that applies to actions that damage GM's reputation
- ü Design simple and clear compensation programs that provide senior leaders direct line-of-sight to business goals
- i Conduct an annual audit of senior executive expenses and perquisites

WHAT WE DON'T DO

- $\hat{\mathfrak{u}}$ Provide gross-up payments to cover personal income taxes or excise taxes pertaining to executive severance benefits
- û Allow directors or executives to engage in hedging or pledging of GM securities
- û Reward executives for excessive, imprudent, inappropriate, or unnecessary risk-taking
- $\hat{\mathbf{u}}$ Allow the repricing or backdating of equity awards

u Shareholder Engagement Initiatives

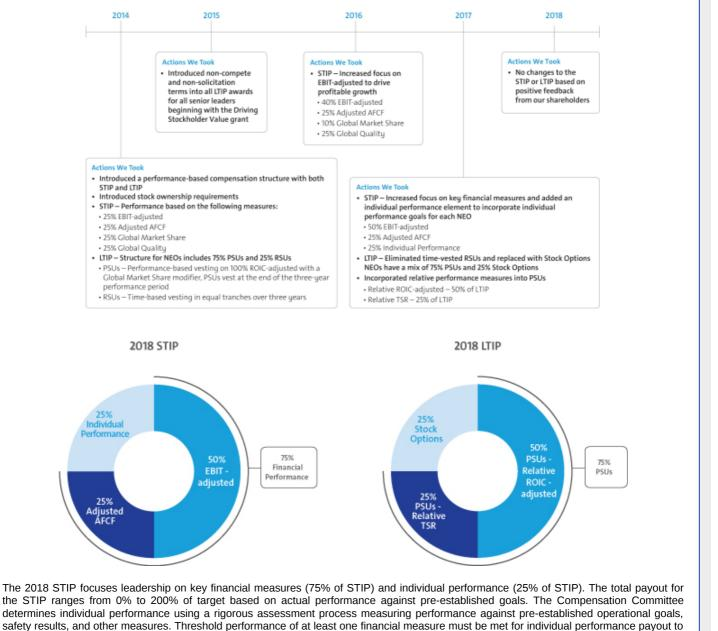
The Company values investor feedback and will continue to seek feedback through engagement initiatives to align our executive compensation programs with shareholder expectations. We view shareholder engagement as an important and continuous cycle. In 2018 and early 2019, members of the Board and/or management met with shareholders representing approximately 21% of our outstanding common stock on a range of issues. Through these engagements, we received feedback in support of our existing executive compensation program and, in particular, the Compensation Committee's decision to further drive accountability and reinforce our safety culture. These discussions, Say-on-Pay voting results, aligning to the Company vision and strategic goals, and other factors are key drivers in our ongoing assessment of our compensation programs and help shape future programs. As the compensation programs evolve, the Board will remain committee to continuing the dialogue with shareholders on our compensation philosophy and practices.



40 GENERAL MOTORS

u Compensation Program Evolution

Our compensation programs focus our leadership on key areas that drive the business forward and align to the short-term and long-term interests of our shareholders. The Compensation Committee regularly reviews and discusses plan performance at each Compensation Committee meeting. The Compensation Committee considers many factors when electing to make plan changes for future incentive plans including results, market trends, feedback from their independent compensation consultant, and shareholder feedback. The table below shows the actions we have taken to simplify the compensation programs and to evolve and align the programs with shareholders' interests:



be funded at any level.

The 2018 LTIP features Stock Options (25% of total LTIP) to align our most senior leaders with our shareholders' interest in stock price appreciation and PSUs with relative performance measures that drive long-term results. The PSUs measure our Relative ROIC-adjusted (50% of total LTIP) and Relative TSR (25% of total LTIP).

Focusing performance on key financial measures and individual operational performance measures in the short term, combined with measuring Relative ROIC-adjusted and Relative TSR compared to our OEM peers in the long term, provides direct alignment of our executive compensation program with the interests of our shareholders and focuses senior leaders on making the investments that will provide profitable long-term growth.

u Peer Group for 2018-2020 LTIP Performance

We use the following OEMs in the Dow Jones Automobile & Parts Titans 30 Index to measure relative performance for Relative ROIC-adjusted and Relative TSR measures for the 2018-2020 PSU awards.

Dow Jones Autom	obiles & Parts Titans 30 Index – OEM Peer	Group(1)
Bayerische Motoren Werke AG	Hyundai Motor Co.	Renault SA
Daimler AG	Kia Motors Corp.	Suzuki Motor Corp.
Fiat Chrysler Automobiles NV	Mazda Motor Corp.	Tesla, Inc.
Ford Motor Company	Nissan Motor Co. Ltd	Toyota Motor Company
Honda Motor Co. Ltd.	Peugeot SA	Volkswagen AG

(1) GM is a member of the Dow Jones Automobiles & Parts Titans 30 Index. Our performance will be determined on a continuous ranking for performance relative to OEM peers following the completion of the performance period.

u Peer Group for Compensation Comparisons

The Compensation Committee annually reviews the peer group for compensation comparisons and makes updates as needed to align with both the established criteria and Company strategy. We do not limit the peer group to our industry alone because we believe compensation practices for NEOs at other large U.S.-based multinationals affect our ability to attract and retain diverse talent around the globe.

In determining 2018 compensation, the Compensation Committee considers the following factors when selecting our peer group:

- · Traded on major U.S. exchange
- Revenue greater than \$25 billion
- Significant international revenue
- Capital-intensive operations
- Comparable R&D expenditures as a percent of revenue
- Technology focused
- Durable goods manufacturer
- Business/production complexity
- · Consumers who are the end user
- Strong brand reputation

Company	Industry	Company	Industry
3M Company	Industrial Conglomerates	Honeywell International Inc.	Aerospace and Defense
The Boeing Company	Aerospace and Defense	IBM Corporation	IT Consulting and Other Services
Caterpillar Inc.	Construction Machinery and Heavy Trucks	Intel Corporation	Semiconductors
Deere & Company	Agricultural and Farm Machinery	Johnson & Johnson	Pharmaceuticals
DowDuPont Inc.(1)	Diversified Chemicals	PepsiCo, Inc.	Soft Drinks and Food
Ford Motor Company	Automobile Manufacturers	Pfizer Inc.	Pharmaceuticals
General Electric Company	Industrial Conglomerates	The Procter & Gamble Company	Household Products
HP, Inc.	Technology Hardware, Storage, and Peripherals	United Technologies Corp.	Aerospace and Defense

(1) The Compensation Committee removed DowDuPont Inc. at their June 2018 meeting based on announced corporate restructuring.

u How We Use Comparator Data to Assess Compensation

We use executive compensation surveys composed of a broad array of industrial companies to benchmark relevant market data for executive positions. In addition, we benchmark pay practices and compensation levels against the proxy statement disclosures of our peer group and adjust this data to reflect GM's size and market expected compensation trends. Furthermore, the Compensation Committee reviews an analysis completed by their independent compensation consultant of the competitive position of each of our executives to the benchmark data.

We review each element of compensation compared with the market and generally target each element of our total direct compensation (base salary, STIP, and LTIP) for the executive group on average to be at or near the market median. An individual element or an individual's total direct compensation may be positioned above or below the market median due to considerations such as specific responsibilities, experience, and performance.

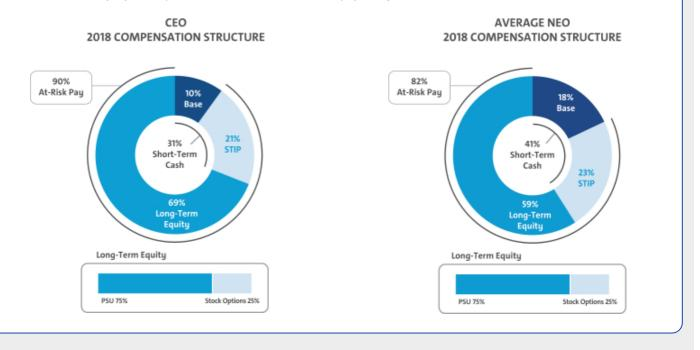
u How We Plan Compensation



u Performance-Based Compensation Structure

Our NEOs are incentivized on optimizing long-term financial returns for our shareholders through increasing profitability, increasing margins, putting the customer at the center of everything we do, growing the business, and driving innovation.

The performance-based structure for 2018 incorporates both short-term and long-term incentives established from financial and operational metrics for fiscal year 2018 and beyond. In addition to base salary and the STIP award, this structure, shown graphically below, includes an LTIP award composed of PSUs and Stock Options in order to focus our executives on long-term Company performance. The Compensation Committee believes a majority of compensation should be in the form of equity to align the interests of executives with those of shareholders.



Compensation Principles

The compensation provided to our senior leaders continues to be guided by the following principles:

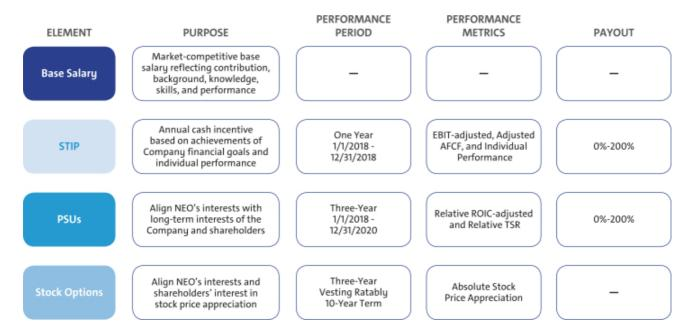
- Aligned with Shareholders Compensation paid should align directly with the long-term interests of our shareholders and our executives should share with them in the performance and value of our common stock;
- Performance-Based Compensation paid should be based on a balance of financial and operational goals reflecting strong financial performance relative to our OEM competitors. The goals should be aggressive but achievable, within our executives control, and reward commitments met;
- Recognize Individual Performance Compensation paid should motivate executives to perform at their best, reflecting their clear lineof-sight and contributions as well as their behaviors and demonstration of GM's core values. Individual performance must be aligned with Company performance and desired behaviors;

- Simple Design Our compensation plan should be easy to understand, communicate, and minimize unintended consequences;
- Avoidance of Incentive to Take Excessive Risk The compensation structure should avoid incentives to take unnecessary or excessive risk. Compensation should be paid over a period of time that takes into account the potential risk over the same time period;
- Appropriate Allocation of Compensation Components The compensation structure should appropriately allocate total compensation into fixed and variable pay elements resulting in an appropriate mix of short-term and long-term pay elements; and
- Comparable Target Compensation Overall target compensation should be competitive (market median) compared to individuals at peer group companies so that the Company can attract, motivate, and retain talent.

Compensation Elements

u Compensation Structure

The NEOs 2018 compensation structure is market competitive with each pay element targeted at or near the market median. The 2018 compensation structure included the following pay elements:



u Perquisites and Other Compensation

We provide perquisites and other compensation to our NEOs consistent with market practices. The following perquisites and other compensation were provided to NEOs in 2018:

• Personal Air Travel – Ms. Barra is prohibited by Company policy from commercial air travel due to security reasons identified by an independent thirdparty security consultant. As a result, the Company pays the costs associated with the use of private aircraft for both business and personal use. Other NEOs may travel on private aircraft in certain circumstances with prior approval from the CEO or the Senior Vice President, Global Human Resources. All NEOs incur imputed income for any personal travel.

44 GENERAL MOTORS

- Company Vehicle Programs NEOs are eligible to participate in the Executive Company Vehicle Program and may use evaluation vehicles for the
 purpose of providing feedback on Company products. In addition, NEOs are eligible to use driver services provided by the Company and in
 accordance with Company policies.
- Security NEOs may receive security services, including home security systems and monitoring, for specific security-related reasons identified by
 independent third-party security consultants. We maintain security staff in order to provide all employees with a safe and secure environment to align
 with and reinforce our safety culture.
- · Financial Counseling NEOs are eligible to receive financial counseling, estate planning, and tax preparation services through an approved provider.
- Executive Physicals NEOs are eligible to receive executive physicals with an approved provider.

u 2018 Target Compensation

Our target total direct compensation for each NEO in 2018 was as follows:

					LTI	Р	
Name	Base Salary (\$)	STIP (%)	STIP (\$)	Target Total Cash Compensation (\$)	PSUs(1) (\$)	Stock Options (\$)	Target Total Compensation (\$)
Mary T. Barra	2,100,000	200%	4,200,000	6,300,000	10,275,000	3,425,000	20,000,000
Dhivya Suryadevara	900,000	125%	1,125,000	2,025,000	2,231,250	743,750	5,000,000
Daniel Ammann	1,450,000	125%	1,812,500	3,262,500	3,703,125	1,234,375	8,200,000
Mark L. Reuss	1,200,000	125%	1,500,000	2,700,000	3,037,500	1,012,500	6,750,000
Alan S. Batey	1,025,000	125%	1,281,300	2,306,300	2,020,275	673,425	5,000,000
Charles K. Stevens, III	1,100,000	125%	1,375,000	2,475,000	3,018,750	1,006,250	6,500,000

(1) The number of PSUs awarded is determined by using the target PSU value divided by the closing price on the date of grant. PSUs with performance tied to Relative TSR are valued in the Summary Compensation Table using a Monte Carlo analysis resulting in amounts that may be higher or lower than target.

Performance Measures

u How We Set Performance Targets

Annually, the Compensation Committee approves the performance measures for the STIP and LTIP. The Compensation Committee reviews recommendations from management, receives input from their independent compensation consultant, evaluates the annual budget and mid-term business plan, and reviews prior-year performance to approve value-creating goals tied to long-term shareholder value.

u 2018 STIP Performance

The STIP rewards NEOs for performance linked to the Company's achievement of annual financial goals, operational performance goals, and individual performance results. The Compensation Committee annually reviews and approves STIP goals that align with shareholders through the achievement of the business plan and strategic objectives. 2018 STIP targets were challenging goals set at the beginning of the performance period based on the business plan. Individual performance is assessed using an individual performance scorecard measuring results against pre-established goals that the Compensation Committee approves at the beginning of the year. Individual performance results and final individual compensation decisions are discussed beginning on page 49.

STIP awards, if any, are determined following final Company performance against the measures displayed below and the Compensation Committee's assessment of individual performance. The table below describes each STIP performance measure, its weighting, its target, and the behaviors each measure drives:

STIP Measure	Weight	Target	Leadership Behaviors
EBIT-adjusted (\$B) ⁽¹⁾	50%	\$ 12.9	Focus on operating profit and driving strong profitability
Adjusted AFCF (\$B) ⁽¹⁾⁽²⁾	25%	\$5.4	Focus on driving strong cash flow to invest in the business
Individual Performance	25%	25 pts.	Focus on individual performance goals and behaviors that impact business results

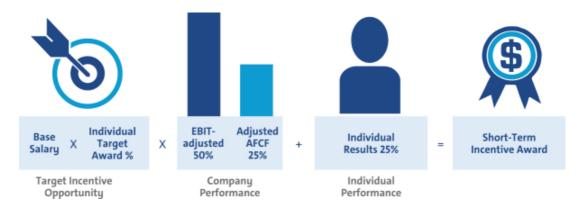
(1) Measure adjusted for incentive purposes and excludes certain business operations.

(2) Adjusted AFCF for incentive purposes excludes payments related to certain recall-related expenses attributable to events occurring in 2014. For a description of how Adjusted AFCF is calculated, see Appendix A.

Table of Contents

EXECUTIVE COMPENSATION

The potential payouts for each Company performance measure ranges from 0% to 200% of target, based on actual Company performance, with the threshold performance level being 50% of EBIT-adjusted and 39% of Adjusted AFCF. Final STIP awards are calculated as follows:



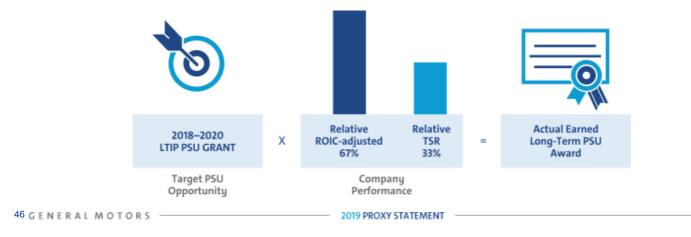
u 2018–2020 LTIP Performance

Grants under the LTIP are intended to link the financial interests of NEOs with the long-term interests of shareholders. The structure for NEOs includes 75% PSUs and 25% Stock Options. PSUs cliff-vest following a three-year performance period and Stock Options vest ratably over three years.

The 2018–2020 PSUs will be awarded based on Relative ROIC-adjusted and Relative TSR performance against our OEM peers displayed on page 42. PSU performance measures promote the efficient use of capital for long-term growth to create value for shareholders with an increased focus on stock price appreciation. The following table shows the PSU performance measures and the behaviors each measure drives:

Performance Measure	PSU Weight	Payout	Leadership Behaviors
Relative ROIC-adjusted	67%	Threshold (50%) – 35th Percentile Target (100%) – 60th Percentile Maximum (200%) – 100th Percentile	Focus on making sound investments that follow the disciplined capital approach of driving 20% or higher returns in world-class vehicles and leading technology
Relative TSR	33%	Threshold (50%) – 25th Percentile Target (100%) – 50th Percentile Maximum (200%) – 75th Percentile	Focus on delivering shareholder returns that outperform our OEM peers

The 2018–2020 PSUs vest and are awarded and delivered following the completion of the three-year performance period beginning January 1, 2018 and may be earned at a level between 0% and 200% of target based on actual Company results. When determining grant amounts, the Compensation Committee considers factors such as individual responsibilities, experience, and performance. In addition, the Compensation Committee factors relevant market compensation comparison data and seeks input from their independent compensation consultant. Final PSU awards are calculated as follows:



u Summary of Outstanding Performance Awards



(1) The performance of each award will be measured and determined at the end of the performance period.

Award Performance Period Performance Metrics Potential Payouts (1) Vest Date 2020 2021 DSV Option Grant 7/28/2015 4.5 Years to 12/31/2019 TSR vs. OEM Peer Group 0% or 100% 2/15/2020 20172019 PSUs 1/1/2017 3 Years to 12/31/2019 Relative ROIC-adjusted Relative TSR 0%200% 2/14/2020 20182020 PSUs 1/1/2018 3 Years to 12/31/2020 Relative ROIC-adjusted Relative TSR 0%200% 2/13/2021 (1) The performance of each award will be measured and determined at the end of the performance period.

Performance Results and Compensation Decisions

u 2018 STIP Results

The Company portion of the 2018 STIP award was calculated based on the Company's achievement of EBIT-adjusted and Adjusted AFCF performance measures. In addition, each NEO has an individual performance portion of their STIP that measures performance against pre-established goals. Final STIP performance approved by the Compensation Committee is displayed below:

STIP Measure	Weight	Threshold	Target	Maximum	Performance Results	Performance Payout
EBIT-adjusted (\$B) ⁽¹⁾	50%	\$7.0	\$12.9	\$14.2	\$12.5	48%
Adjusted AFCF (\$B) ⁽¹⁾⁽²⁾	25%	\$0.0	\$5.4	\$6.4	\$4.7	23%
Individual Performance	25%	0 pts.	25 pts.	50 pts.	25 – 35 pts.	25%-35%
Result						96%-106%

(1) Measure adjusted for incentive purposes and excludes certain business operations.

(2) Adjusted AFCF for incentive purposes excludes payments related to certain recall-related expenses attributable to events occurring in 2014. Final performance result excludes \$0.6B in pre-funding payments to certain non-U.S. pensions in Q3 2018. For a description of how Adjusted AFCF is calculated, see Appendix A.

Despite significant incremental commodity and foreign exchange headwinds, the Company delivered strong performance in 2018. As demonstrated by the results above, the Compensation Committee continues to set challenging performance targets.

u 2016–2018 LTIP Results

The 2016–2018 PSU awards vested on February 10, 2019, based on Company performance for the three-year period beginning January 1, 2016, against pre-established performance targets for ROIC-adjusted and the Global Market Share modifier. The following performance was approved by the Compensation Committee:

LTIP Measure	Weight	Threshold	Target	Maximum	Performance Results	Performance Payout
ROIC-adjusted	100%	12.0%	20.0%	28.0%	27.3%(1)	191%
Result						166%(2)

Represents the average of ROIC-adjusted for 2016 through 2018. ROIC-adjusted for 2016 was 28.9%. ROIC-adjusted for 2017 and 2018 was 28.2% and 24.9%, respectively, as reported on a continuing operations basis.

(2) The three-year average Global Market Share modifier reduces the payout 25 points if below 10.8% and increases the payout 25 points if at or above 11.6%, not to exceed plan maximum of 200%. The Company achieved a result of 10.7%, excluding the impact of the Company's decision to exit markets during the performance period, thus a 25-point reduction was applied to the payout.

Focusing leadership on ROIC-adjusted has resulted in significant performance improvements since calendar year 2012, when ROIC-adjusted was 16.0%. The Company continues to focus on delivering 20% or higher ROIC-adjusted results. We ended calendar year 2018 with ROIC-adjusted of 24.9%. Despite external pressures impacting TSR over the 2016-2018 performance period, we continued to meet our ROIC commitments while investing in the future. The 2016-2018 PSUs are the final awards that measure absolute ROIC-adjusted. Beginning with the 2017-2019 PSUs, performance is measured on Relative ROIC-adjusted and Relative TSR against OEM peers from the Dow Jones Automobiles & Parts Titans 30 Index.

u One-Time 2015–2020 DSV Option Grant

The DSV option grant was a one-time grant made on July 28, 2015, to senior leaders to secure non-compete and non-solicitation terms and to drive an increased focus on stock price appreciation. The DSV option grant featured 40% time-based vesting, which vested on February 15, 2017, and 60% performance-based vesting that vests upon meeting or exceeding the median TSR relative to the OEM peer group on the date of grant. Shown below are the results of two of the three performance-based tranches. The final 20% tranche remains outstanding with the performance period ending on December 31, 2019.

DSV Measure	Performance Period	Vesting Date	Weight	Target TSR	Result	Vesting
Relative TSR	July 28, 2015–December 31, 2018	February 15, 2019	20%	50 th Percentile	88 th Percentile	100%
Relative TSR	July 28, 2015–December 31, 2017	February 15, 2018	20%	50 th Percentile	87 th Percentile	100%

48 GENERAL MOTORS -

Compensation Decisions for Mary T. Barra

Ms. Barra's 2018 performance directly aligned with the Company's strategic objectives:

Mary T. Barra, Chairman and Chief Executive Officer

- Core uFurthered progress towards creating a safety culture through various initiatives uReturned \$2.3 billion to shareholders through dividends and share repurchases uNavigated significant headwinds to deliver \$147.0B in Revenue, \$11.8B in EBIT-adjusted, and EPS-diluted-adjusted of \$6.54 while positioning GM to lead in the future uAchieved record revenue for GM Financial uAchieved ROIC-adjusted result of 24.9% for 2018 uExecuted restructuring of GM Korea and announced a robust business plan intended to return GM Korea to profitability uLaunched the all-new 2019 Chevrolet Silverado and 2019 GMC Sierra 1500 uLed all automakers by delivering 1.3 million crossovers and SUVs in the U.S. uIntroduced the Cadillac XT4 and announced plans for all-new Cadillac models every six months on average through the end of 2021, including an all-new fully electric Cadillac uNamed one of America's Most JUST Companies according to Forbes and JUST Capital # uEarned the most Wildlife Habitat Council Conservation Certification sites at 75, leading the industry 🗩 Transformation uReaffirmed strategy towards a world with zero crashes, zero emissions, and zero congestion *p* uAnnounced strategic investments in GM Cruise by both SoftBank and Honda uAdvanced our strategy to deploy self-driving vehicles in dense urban environments 🔎 Developed battery cell and module components through a joint development with Honda 🖉 uReached 200,000 electric vehicle sales in the U.S. uAligned manufacturing capacity with market conditions by focusing on delivering vehicles based on customer demand
- uTransformed product development to drive world-class levels of engineering and advance technologies and focus on improving quality and speed to market

The Compensation Committee held Ms. Barra's base salary at \$2,100,000 based on the competitive market analysis provided by the Compensation Committee's independent compensation consultant. In February 2018, the Compensation Committee awarded Ms. Barra an annual LTIP grant of \$13.7 million, consisting of 75% PSUs and 25% Stock Options.

The Compensation Committee awarded Ms. Barra 35 points based on her results, highlighted above, for the 2018 STIP performance year. The total compensation for Ms. Barra in 2018, including salary, STIP, and LTIP awards, is displayed below.

Pay Element	Majority of Pay Is At-Risk	Awarded Value
Base Salary	Only Fixed Pay Element	\$ 2,100,000
STIP	Performance to Metrics	\$ 4,452,000
PSUs ⁽¹⁾	Performance to Metrics and Stock Price	\$11,081,760
Stock Options ⁽²⁾	Performance to Stock Price	\$ 3,425,006
TOTAL		\$21,058,766

(1) PSUs are subject to performance vesting; value reflects grant date fair value at target performance for Relative ROIC-adjusted awards and probable performance results from the Monte Carlo analysis to value Relative TSR awards.

(2) Stock Options are subject to time-based vesting.

2019 PROXY STATEMENT -



HISTORIC AWARDED VALUE (in millions)



Awarded value reflects the amount included in the Summary Compensation Table, excluding change in pension value and all other compensation.

— GENERAL MOTORS 49

u Compensation Decisions for Dhivya Suryadevara

Dhivya Suryadevara, Executive Vice President and Chief Financial Officer

2018 performance highlights for Ms. Suryadevara include:

- u Furthered progress towards creating a safety culture through various initiatives
- Navigated significant headwinds to deliver \$147.0B in Revenue, \$11.8B in EBIT-adjusted, 8% EBIT-adjusted margin, 24.9% ROIC-adjusted, and EPS-diluted-adjusted of \$6.54 while positioning GM to lead in the future
- $u\$ Completed \$6.5B cost savings program by 2018 per target, resulting in improved margins
- u Instilled an increased focus on free cash flow Company-wide
- ${\tt u}\,$ Played an integral role in the SoftBank and Honda investments in GM Cruise
- u Accelerated GM's transformation, expected to increase annual adjusted AFCF by \$6B by year-end 2020 on a run-rate basis
- u Improved investor relations outreach and perception

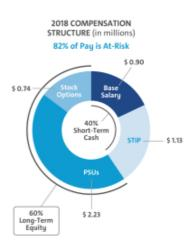
Ms. Suryadevara was promoted to Executive Vice President and Chief Financial Officer effective September 1, 2018. The Compensation Committee determined a base salary of \$900,000 based on the competitive market analysis provided by the Compensation Committee's independent compensation consultant. In February 2018, Ms. Suryadevara was awarded an annual LTIP grant of \$0.74 million. In October 2018, following her promotion, the Compensation Committee awarded an additional LTIP grant of \$2.45 million. Both grants consisted of 75% PSUs and 25% Stock Options.

The Compensation Committee awarded Ms. Suryadevara 35 points based on her results, highlighted above, for the 2018 STIP performance year. The total compensation for Ms. Suryadevara in 2018, including salary, STIP, and LTIP awards, is displayed below.

Pay Element	Majority of Pay Is At-Risk	Awarded Value
Base Salary	Only Fixed Pay Element	\$ 668,100
STIP	Performance to Metrics	\$1,192,500
PSUs(1)	Performance to Metrics and Stock Price	\$2,446,635
Stock Options(2)	Performance to Stock Price	\$ 796,263
TOTAL		\$5,103,498

(1) PSUs are subject to performance vesting; value reflects grant date fair value at target performance for Relative ROIC-adjusted awards and probable performance results from the Monte Carlo analysis to value Relative TSR awards.

(2) Stock Options are subject to time-based vesting.







Awarded Value

Awarded value reflects the amount included in the Summary Compensation Table, excluding change in pension value and all other compensation.

50 GENERAL MOTORS

u Compensation Decisions for Daniel Ammann

Daniel Ammann, President

2018 performance highlights for Mr. Ammann include:

- u Furthered progress towards creating a safety culture through various initiatives
- u Navigated significant headwinds to deliver \$147.0B in Revenue, \$11.8B in EBIT-adjusted, and EPS-diluted-adjusted of \$6.54 while positioning GM to lead in the future
- u Achieved ROIC-adjusted result of 24.9% for 2018
- u Continued to drive operational excellence to improve overall business performance
- u Successfully restructured GM Korea with a plan in place toward enterprise level profitability
- u Led the successful investments of SoftBank and Honda in GM Cruise
- u Continued to drive strategy and execution towards scale and deployment of autonomous vehicles
- u Implemented a strong cybersecurity team at GM Cruise

The Compensation Committee held Mr. Ammann's base salary at \$1,450,000 based on the competitive market analysis provided by the Compensation Committee's independent compensation consultant. In February 2018, the Compensation Committee awarded Mr. Ammann an annual LTIP grant of \$4.94 million, consisting of 75% PSUs and 25% Stock Options. Mr. Ammann's 2018 compensation structure remained the same as his 2017 compensation structure.

The Compensation Committee awarded Mr. Ammann 35 points based on his results, highlighted above, for the 2018 STIP performance year. The total compensation for Mr. Ammann in 2018, including salary, STIP, and LTIP awards, is displayed below.

Pay Element	Majority of Pay Is At-Risk	Awarded Value
Base Salary	Only Fixed Pay Element	\$1,450,000
STIP	Performance to Metrics	\$1,921,300
PSUs(1)	Performance to Metrics and Stock Price	\$3,993,891
Stock Options(2)	Performance to Stock Price	\$1,234,383
TOTAL		\$8,599,574

(1) PSUs are subject to performance vesting; value reflects grant date fair value at target performance for Relative ROIC-adjusted awards and probable performance results from the Monte Carlo analysis to value Relative TSR awards.

(2) Stock Options are subject to time-based vesting.

2018 COMPENSATION STRUCTURE (in millions)









Awarded value reflects the amount included in the Summary Compensation Table, excluding change in pension value and all other compensation.

2019 PROXY STATEMENT -

— GENERAL MOTORS 51

u Compensation Decisions for Mark L. Reuss

Mark L. Reuss, Executive Vice President and President, Global Product Group and Cadillac

2018 performance highlights for Mr. Reuss include:

- u Furthered progress towards creating a safety culture through various initiatives
- u Launched 14 vehicles globally, including the Bolt AV, the Chevrolet Silverado, and the GMC Sierra
- u Successfully completed insourcing initiatives, reducing overall costs
- u Received the IHS Automotive Loyalty Award for the fourth straight year
- u Transformed product development to drive world-class levels of engineering and advance technologies while focusing on improving quality and speed to market
- a Achieved record global sales for Cadillac
 a Launched the brand-new Cadillac XT4 which became the best-selling vehicle in its segment just two months after launch
- u Announced plans for all-new Cadillac models every six months on average through the end of 2021, including an all-new fully electric Cadillac ■
- Positioned Cadillac racing as a leader, winning the Rolex 24 at Daytona in January 2019 for the third year in a row
- u Continued the plans for global electrification with Cadillac as the lead brand for future electric vehicles

The Compensation Committee held Mr. Reuss' base salary at \$1,200,000 based on the competitive market analysis provided by the Compensation Committee's independent compensation consultant. In February 2018, the Compensation Committee awarded Mr. Reuss an annual LTIP grant of \$4.05 million, consisting of 75% PSUs and 25% Stock Options. Mr. Reuss' 2018 compensation structure remained the same as his 2017 compensation structure.

The Compensation Committee awarded Mr. Reuss 35 points based on his results, highlighted above, for the 2018 STIP performance year. The total compensation for Mr. Reuss in 2018, including salary, STIP, and LTIP awards, is displayed below.

Pay Element	Majority of Pay Is At-Risk	Awarded Value
Base Salary	Only Fixed Pay Element	\$1,200,000
STIP	Performance to Metrics	\$1,590,000
PSUs(1)	Performance to Metrics and Stock Price	\$3,276,007
Stock Options(2)	Performance to Stock Price	\$1,012,504
TOTAL		\$7,078,511

(1) PSUs are subject to performance vesting; value reflects grant date fair value at target performance for Relative ROIC-adjusted awards and probable performance results from the Monte Carlo analysis to value Relative TSR awards.

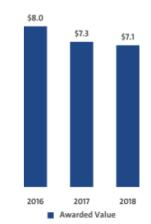
(2) Stock Options are subject to time-based vesting.

```
52 GENERAL MOTORS
```

2019 PROXY STATEMENT



HISTORIC AWARDED VALUE (in millions)



Awarded value reflects the amount included in the Summary Compensation Table, excluding change in pension value and all other compensation.

u Compensation Decisions for Alan S. Batey

Alan S. Batey, Executive Vice President and President, North America

2018 performance highlights for Mr. Batey include:

- $\underline{u}\,$ Furthered progress towards creating a safety culture through various initiatives
- $_{\rm U}$ Achieved fifth consecutive year of pickup truck sales leadership in the U.S.
- u Led all automakers by delivering 1.3 million crossovers and SUVs in the U.S.
- ¹¹ Sold more than 134,800 units of the Chevrolet Colorado in the U.S., its best year yet
- u Achieved EBIT-adjusted of \$10.8B and EBIT-adjusted margins of 9.5% in North America
- Delivered record Average Transaction Prices in the U.S. of nearly \$36,000 for 2018
- Maintained our leadership position as the #1 OEM in Canada
- u Doubled the accessories business in North America since 2013
- u Continue to drive participation in GM Loyalty rewards
- Received the IHS Automotive Loyalty Award for the fourth straight year

The Compensation Committee held Mr. Batey's base salary at \$1,025,000 based on the competitive market analysis provided by the Compensation Committee's independent compensation consultant. In February 2018, the Compensation Committee awarded Mr. Batey an annual LTIP grant of \$2.69 million, consisting of 75% PSUs and 25% Stock Options. Mr. Batey's 2018 compensation structure remained the same as his 2017 compensation structure.

The Compensation Committee awarded Mr. Batey 25 points based on his results, highlighted above, for the 2018 STIP performance year. The total compensation for Mr. Batey in 2018, including salary, STIP, and LTIP awards, is displayed below.

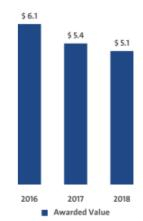
Pay Element	Majority of Pay Is At-Risk	Awarded Value
Base Salary	Only Fixed Pay Element	\$1,025,000
STIP	Performance to Metrics	\$1,230,000
PSUs(1)	Performance to Metrics and Stock Price	\$2,178,894
Stock Options(2)	Performance to Stock Price	\$ 673,429
TOTAL		\$5,107,323

(1) PSUs are subject to performance vesting; value reflects grant date fair value at target performance for Relative ROIC-adjusted awards and probable performance results from the Monte Carlo analysis to value Relative TSR awards.

(2) Stock Options are subject to time-based vesting.



HISTORIC AWARDED VALUE (in millions)



Awarded value reflects the amount included in the Summary Compensation Table, excluding change in pension value and all other compensation.

– 2019 PROXY STATEMENT –

— GENERAL MOTORS 53

u Compensation Decisions for Charles K. Stevens, III

Charles K. Stevens, III, Advisor and Former Executive Vice President and Chief Financial Officer

Mr. Stevens retired on March 1, 2019, following more than 40 years of service with the Company. He played a key role as a trusted advisor while assisting in the transition of the responsibilities of Chief Financial Officer to Ms. Suryadevara.

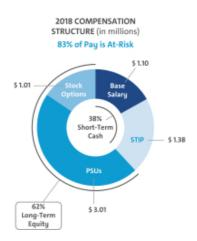
The Compensation Committee held Mr. Stevens' base salary at \$1,100,000 based on the competitive market analysis provided by the Compensation Committee's independent compensation consultant. In February 2018, the Compensation Committee awarded Mr. Stevens an annual LTIP grant of \$4.02 million, consisting of 75% PSUs and 25% Stock Options.

Mr. Stevens stepped down from his position as Executive Vice President and Chief Financial Officer effective September 1, 2018, and served as an Advisor through his retirement on March 1, 2019. The Compensation Committee awarded Mr. Stevens 25 points for the 2018 STIP performance year. The total compensation for Mr. Stevens in 2018, including salary, STIP, and LTIP awards, is displayed below.

Pay Element	Majority of Pay Is At-Risk	Awarded Value
Base Salary	Only Fixed Pay Element	\$1,100,000
STIP	Performance to Metrics	\$1,320,000
PSUs(1)	Performance to Metrics and Stock Price	\$3,255,775
Stock Options(2)	Performance to Stock Price	\$1,006,252
TOTAL		\$6,682,027

(1) PSUs are subject to performance vesting; value reflects grant date fair value at target performance for Relative ROIC-adjusted awards and probable performance results from the Monte Carlo analysis to value Relative TSR awards.

(2) Stock Options are subject to time-based vesting.







Awarded value reflects the amount included in the Summary Compensation Table, excluding change in pension value and all other compensation.

54 GENERAL MOTORS -

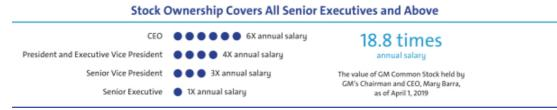
Compensation Policies and Governance Practices

u Stock Ownership Requirements

The Company requires our senior leaders to own GM stock to align the interests of senior leaders with those of our shareholders. The stock ownership requirements:

- Cover all senior leaders;
- Set five years as the time frame to meet ownership requirements;
- Require senior leaders to hold vested shares to maintain ownership requirements;
- · Establish a multiple of each executive's base salary on the date they are first covered;
- · Make it possible to meet ownership requirements by owning either a multiple of base salary or a required number of shares; and
- · Count only actual share holdings and unvested RSUs.

The table below shows the stock ownership requirement by level in the Company. As of December 31, 2018, all NEOs have met or are on track to meet stock ownership requirements by their respective dates.



u Compensation Risk Assessment

The Compensation Committee annually reviews the potential impact of our compensation programs on organizational risk. The Compensation Committee discusses the compensation programs and risk mitigation features when evaluating whether the programs encourage or reward employees for engaging in excessive, imprudent, inappropriate, or unnecessary risk.

The annual risk review, completed on October 8, 2018, with assistance from our human resources, audit, legal, and strategic risk management organizations, involved analyzing our current compensation programs in relation to risk. Our analysis concluded that our compensation programs include the following risk mitigation features:

- Mix of Pay Elements Base salary, STIP, PSUs, and Stock Options are included in the executive compensation program.
- Short-Term and Long-Term Programs The mix of our short-term and long-term compensation programs appropriately reward employees while balancing risk through the delayed payment of long-term awards.
- Adjustments to Compensation Maximum payout caps are in place for incentive compensation and the Compensation Committee has the ability to apply negative discretion.
- Compensation Committee Oversight Our Compensation Committee reviews plan performance and approves all executive compensation programs and payouts.
- Multiple Performance Metrics Multiple performance measures work together to balance risk in our incentive compensation programs.
- Stock Ownership Requirements All senior leaders are subject to stock ownership requirements of at least 1x their salary as described above.
- Clawback Provisions All awards are subject to the Recoupment of Incentive Compensation policy as described below.

In 2018, the Compensation Committee determined that our compensation programs have sufficient risk mitigation features and do not encourage or reward employees for engaging in excessive, imprudent, inappropriate, or unnecessary risk. Based on the Compensation Committee's review, the Committee determined our compensation programs to be low risk.

2019 PROXY STATEMENT ----

- GENERAL MOTORS 55

u Policy on Recoupment of Incentive Compensation

We have a corporate policy to recover incentive compensation paid to executive officers in cases where financial statements are restated because of employee fraud, negligence, or intentional misconduct. Under this clawback policy, posted on our website at *gm.com/investors/resources*, if the Board or an appropriate Board Committee determines any bonus, retention award, or short or long-term incentive compensation has been paid to any executive officer based on materially inaccurate misstatement of earnings, revenues, gains, or other criteria, including reputational harm, the Board or Compensation Committee will take the action it deems necessary to recover the compensation paid, remedy the misconduct, and prevent its recurrence. For this purpose, a financial statement or performance metric will be treated as materially inaccurate when an employee knowingly engaged in providing inaccurate information or knowingly failed to timely correct information relating to those financial statements or performance metrics. We will continue to review our policy to ensure it is consistent with all legal requirements and in the best interests of the Company and its shareholders.

u Insider Trading Policy

Our insider trading policy prohibits our employees from buying or selling GM securities when in possession of material nonpublic information. Any sale or purchase of common stock by directors, executive officers, and all other senior leaders must be made during pre-established periods after receiving preclearance by a member of the GM Legal Staff or according to the preapproved Rule 10b5-1 plan.

Trading in GM derivatives (i.e., puts or calls), engaging in short sales, and pledging of GM securities is also prohibited. All GM executive officers are in compliance with the policy of not pledging any shares of common stock. This policy is posted on our website at *gm.com/investors/resources*.

u Tax Considerations

In tax years commencing prior to January 1, 2018, Internal Revenue Code ("IRC") Section 162(m) generally disallowed federal tax deductions for compensation in excess of \$1 million paid to the CEO and the next three highest-paid officers (other than the CFO) (collectively the "Covered Executives"). The Tax Cuts and Jobs Act, enacted on December 22, 2017, substantially modified IRC Section 162(m) and, among other things, eliminated the performance-based compensation exception to the \$1 million deduction limit effective as of January 1, 2018. As a result, beginning in 2018, compensation paid to Covered Executives in excess of \$1 million will generally be nondeductible, whether or not it is performance-based. In addition, beginning in 2018, the Covered Executives include any individual who served as the CEO or CFO at any time during the taxable year and the next three highest paid officers (other than the CEO and CFO) for the taxable year, and once an individual becomes a Covered Executive for any taxable year beginning after December 31, 2016, that individual will remain a Covered Executive for all future years, including following any termination of employment.

The Tax Cuts and Jobs Act includes a transition relief rule pursuant to which the changes to IRC Section 162(m) described above will not apply to compensation payable pursuant to a written binding contract that was in effect on November 2, 2017, and is not materially modified after that date. To the extent it is applicable to our existing arrangements, the Compensation Committee may avail itself of this transition relief rule. Moreover, to maintain flexibility in attracting and retaining talented executives, the Compensation Committee does not limit its actions with respect to executive compensation to preserve deductibility under IRC Section 162(m) if the Compensation Committee determines that doing so is in the best interests of our shareholders.

56 GENERAL MOTORS

u Compensation Committee and Consultant Independence

Our Compensation Committee is composed entirely of independent directors as determined by the Board under NYSE standards and as defined for various regulatory purposes. Farient Advisors assisted the Compensation Committee in 2018. Farient Advisors is an independent compensation consulting firm that takes direction from and is solely responsible to the Compensation Committee. The Compensation Committee is also aided in its deliberations by in-house legal counsel.

Under its charter, the Compensation Committee has the authority to hire outside consultants and advisors at the Company's expense. The Compensation Committee retains the services of Farient Advisors for advice on issues related to the compensation of NEOs and other executive compensation-related matters. A representative of Farient Advisors attended all Compensation Committee meetings, either in person or via telephone, consulted with and advised the Compensation Committee members on executive compensation, including the structure and amounts of various pay elements, and developed executive benchmarking data for the Compensation Committee. Farient Advisors provided no services to the Company's management.

The Compensation Committee annually reviews the performance of the compensation consultant and considers the following factors when assessing consultant independence in accordance with NYSE standards:

- Services provided to GM management outside the services provided to the Compensation Committee;
- Fees paid as a percentage of Farient Advisors' total revenue;
- Policies and procedures of Farient Advisors designed to prevent conflicts of interest;
- Any business or personal relationships between members of the Compensation Committee and Farient Advisors;
- Stock ownership by employees of Farient Advisors; and
- · Any business or personal relationships between GM and Farient Advisors.

The Compensation Committee reviewed the performance and independence of Farient Advisors and determined that Farient Advisors was independent based on the standards above.

u Employment and Termination Agreements

The Company has no employment or termination agreements with any of our 2018 NEOs. All NEOs participate in the General Motors LLC U.S. Executive Severance Program filed as an exhibit to the 2018 Form 10-K.

Compensation Committee Report

The Compensation Committee has reviewed and discussed with management the CD&A and, based on that review and discussion, has recommended to the Board of Directors that the CD&A be included in this Proxy Statement and incorporated by reference into the GM 2018 Annual Report on Form 10-K.

Compensation Committee*

Carol M. Stephenson (Chair) Joseph Jimenez James J. Mulva Patricia F. Russo

Wesley G. Bush was not a member of the Compensation Committee at the time the Committee approved its Report.

— 2019 PROXY STATEMENT -

- GENERAL MOTORS 57

Executive Compensation Tables

u Summary Compensation Table

Name and Principal Position(1)	Year	Salary (\$)	Bonus (\$)	Stock Awards(2) (\$)	Option Awards(3) (\$)	Nonequity Incentive Plan Compensation(4) (\$)	Change in Pension Value and NQ Deferred Compensation Earnings(5) (\$)	All Other Compensation(6) (\$)	Total (\$)
Mary T. Barra Chairman and Chief	2018	2,100,000	_	11,081,760	3,425,006	4,452,000	_	811,684	21,870,450
Executive Officer	2017	2,100,000	_	10,737,570	3,250,003	4,956,000	52,792	861,683	21,958,048
	2016	2,000,000	_	13,000,036	_	6,760,000	181,777	640,246	22,582,059
Dhivya Suryadevara Executive Vice President and Chief Financial Officer	2018	668,100	_	2,446,635	796,263	1,192,500	_	402,592	5,506,090
Daniel Ammann President	2018	1,450,000	_	3,993,891	1,234,383	1,921,300	_	372,307	8,971,881
	2017	1,450,000	_	4,078,222	1,234,378	2,138,800	_	356,918	9,258,318
	2016	1,450,000	_	4,700,032	_	3,513,100	_	560,852	10,223,984
Mark L. Reuss Executive Vice President	2018	1,200,000	_	3,276,007	1,012,504	1,590,000	_	277,579	7,356,090
and President, Global	2017	1,200,000	_	3,345,168	1,012,504	1,770,000	54,390	344,446	7,726,508
Product Group and Cadillac	2016	1,200,000	—	3,900,018	_	2,905,000	134,777	272,866	8,412,661
Alan S. Batey Executive Vice President	2018	1,025,000	_	2,178,894	673,429	1,230,000	_	233,197	5,340,520
and President, North America	2017	1,025,000	_	2,224,928	673,426	1,447,800	316,601	287,373	5,975,128
	2016	950,000	_	2,700,035	_	2,406,900	133,151	225,078	6,415,164
Charles K. Stevens, III Advisor and Former	2018	1,100,000	_	3,255,775	1,006,252	1,320,000		257,153	6,939,180
Executive Vice President and	2017	1,100,000	_	3,076,744	931,251	1,622,500	54,114	316,430	7,101,039
Chief Financial Officer	2016	1,100,000	_	3,450,007	_	2,673,800	135,146	244,132	7,603,085

(1) Titles reflect the NEO's position as of December 31, 2018. Ms. Suryadevara first became a NEO in 2018. Mr. Stevens became an Advisor on September 1, 2018, and retired on March 1, 2019.

(2) Stock Awards displays the grant date fair value of PSUs issued under the LTIP, computed in accordance with Financial Accounting Standards Board ("FASB") Accounting Standards Codification ("ASC") Topic 718. PSUs will vest based on GM's performance against Relative ROIC-adjusted and Relative TSR. The maximum award for PSUs for the 2018–2020 performance period is 200% of PSUs granted. The assumptions used for the Monte Carlo analysis of the PSUs are summarized below:

Grant Date	Stock Price	Implied Volatility	Risk-Free Interest Rate	Valuation Price	Valuation Price as a Percent of Target
2/13/2018	\$41.40	28%	2.30%	\$51.25	123.8%
10/1/2018	\$34.20	28%	2.88%	\$35.02	102.4%

There is no dividend yield as dividends are assumed to be reinvested for the TSR calculation. The table below shows the PSUs valued based on the closing stock price on the date of grant and the maximum grant value based on maximum performance.

Value of PSU Awards at Target and Maximum Performance

2018 Target	2018 Maximum
(\$)	(\$)
10,275,025	20,550,050
2,388,814	4,777,628
3,703,147	7,406,294
3,037,518	6,075,036
2,020,279	4,040,558
3,018,764	6,037,528
	(\$) 10,275,025 2,388,814 3,703,147 3,037,518 2,020,279

58 GENERAL MOTORS -

(3) Option Awards displays the grant date fair value of Stock Options issued under the LTIP, computed in accordance with FASB ASC Topic 718 using a Black-Scholes valuation. The assumptions used for the Black-Scholes valuation of the Stock Options are summarized below:

Grant Date	Dividend Yield	Implied Volatility	Risk-Free Interest Rate	Expected Option Life	Grant Date Fair Value
2/13/2018 10/1/2018	3.67% 4.44%	28% 28%	2.72% 3.00%	6.00 years 5.36 vears	\$8.28 \$6.15
10/1/2010	4.4470	2070	5.0070	5.50 years	\$0.15

(4) All NEOs were eligible for a payment under the STIP for 2018 performance based on the Company's achievement of annual performance goals and individual performance. Individual performance decisions for each NEO are determined by the Compensation Committee; results are discussed beginning on page 49.

(5) These amounts represent the actuarial change in the present value of the NEO's accrued benefit for 2018 attributed to year-over-year variances in applicable discount rates, lump sum interest rates, mortality rates, and employer contributions to tax-qualified and non-tax-qualified plans as described in "Pension Benefits" on page 62. The Company does not credit interest at above-market rates to any deferred accounts, and no interest amounts are included in these totals. In 2018 the actuarial present value decreased in the amount of \$54,653 for Ms. Barra, \$1,589 for Ms. Suryadevara, \$58,827 for Mr. Reuss, \$167,591 for Mr. Batey, and \$21,205 for Mr. Stevens. Mr. Ammann is not eligible for defined benefit pension plans.

(6) The amounts included as All Other Compensation are described in the table below.

All Other Compensation

	M.T. Barra (\$)	D. Suryadevara (\$)	D. Ammann (\$)	M.L. Reuss (\$)	A.S. Batey (\$)	C.K. Stevens (\$)
Perquisites and Other Personal Benefits(1)	290,589	321,066	166,065	43,668	37,236	42,734
Employer Contributions to Savings Plans(2)	507,360	80,632	201,552	226,200	189,374	207,350
Life and Other Insurance Benefits(3)	13,735	894	4,690	7,711	6,587	7,069
TOTAL	811,684	402,592	372,307	277,579	233,197	257,153

(1) The amounts included as Perquisites and Other Personal Benefits are described in the table below.

(2) Includes employer contributions to tax-qualified and non-tax-qualified savings and retirement plans during 2018.

(3) Includes premiums paid by the Company for Group Variable Universal Life insurance for executives. Executives are responsible for any ordinary income taxes resulting from the cost of the GM-paid premiums. For Ms. Barra, amounts also include the Company's cost of premiums for providing personal accident insurance for members of the Board.

Perquisites and Other Personal Benefits

	M.T. Barra (\$)	D. Suryadevara (\$)	D. Ammann (\$)	M.L. Reuss (\$)	A.S. Batey (\$)	C.K. Stevens (\$)
Personal Travel(1)	140,599		67,277	_	_	
Security(2)	89,884	_	55,434	_	_	_
Company Vehicle Programs(3)	44,696	23,387	32,994	33,308	26,876	27,324
Executive Physical(4)	5,050	—	_	_	_	5,050
Financial Counseling(5)	10,360	8,906	10,360	10,360	10,360	10,360
Other(6)(7)	_	288,773		_	_	_
TOTAL	290,589	321,066	166,065	43,668	37,236	42,734

(1) Personal travel pursuant to Company policy as discussed on page 44 includes incremental costs (fuel, flight crew expenses, landing fees, ground transportation fees, and other miscellaneous variable expenses) associated with aircraft use. Ms. Barra serves on outside boards which is viewed as directly and integrally related to her role as Chairman and CEO and her professional development. The cost of travel to outside boards for 2018 was \$113,521 which we do not consider a perquisite.

(2) Amounts include the incremental cost of providing security services and residential security system monitoring for Ms. Barra and Mr. Ammann as recommended by an independent third-party security consultant. For security personnel employed by the Company, the cost is the actual incremental cost of expenses incurred by the security personnel. Total salary, wages, and benefits are not allocated as the Company already incurs these costs for business purposes.

(3) Includes the cost of providing cars and drivers and the estimated annual lease value of the Company vehicles, inclusive of fuel and insurance, driven by NEOs. The annual lease value is included because it is more reflective of the value of the Company vehicle perquisite than of the Company's incremental costs, which are generally significantly lower because the Company manufactures and ordinarily disposes of Company vehicles for a profit, resulting in minimal incremental costs, if any. Taxes related to imputed income are the responsibility of each participant.

(4) Costs associated with executive physicals with our approved provider.

(5) Costs associated with financial counseling and estate planning services with our approved provider.

2019 PROXY STATEMENT

- GENERAL MOTORS 59

- (6) The total amount disclosed for Ms. Survadevara relates to her position location change to Detroit, Michigan, including \$128,629 of relocation tax benefits. Relocation assistance and associated relocation tax benefits are consistent with our standard relocation program and available to all employees.
- (7) Occasionally unused tickets from sponsorship agreements are made available for personal use. Tickets are included in sponsorship agreements and typically result in no incremental costs to the Company. In 2018, there were no incremental costs associated with the personal use of tickets to GM-sponsored events. Occasionally, limited souvenirs may be included as part of a sponsorship agreement and no incremental costs are incurred by the Company.

u Grants of Plan–Based Awards

STIP awards for the 2018 performance year were made under the terms of the 2017 STIP. PSU and Stock Option grants were made to each NEO under the terms of the 2017 LTIP. PSUs vest and deliver at the end of the performance period and will be earned at a level between 0% and 200% of target. PSUs are based on the achievement of performance conditions relating to Relative ROIC-adjusted and Relative TSR over a three-year performance period from January 1, 2018, to December 31, 2020. The Stock Options vest ratably over a three-year period.

				Under N	ted Future P on-Equity Ir Plan Awards	centive	Under	Estimated Future Payouts Under Equity Incentive		All Other All Other Stock Option Awards: Awards: Number of Number of Shares of Securities		Exercise or Base Price of Option	Grant Date Fair Value of Stock
Name	Award Type	Grant Date	Approval Date	Threshold (\$)	Target (\$)	Maximum (\$)	Threshold (#)	Target (#)	Maximum (#)	Stock or Units (#)	Underlying Options (#)	Awards (\$/share)	and Option Awards(\$)(1)
Mary T. Barra	STIP	1/1/2018	12/12/2017	409,500	4,200,000	8,400,000							
	Options	2/13/2018	12/12/2017								413,648	41.40	3,425,006
	PSU	2/13/2018	12/12/2017				40,951	248,189	496,378				11,081,760
Dhivya Suryadevara	STIP	1/1/2018	12/12/2017	109,688	1,125,000	2,250,000							
	Options	2/13/2018	12/12/2017								22,193	41.40	183,759
	Options	10/1/2018	6/11/2018								99,594	34.20	612,504
	PSU	2/13/2018	12/12/2017				2,197	13,316	26,632				594,564
	PSU	10/1/2018	6/11/2018				8,865	53,729	107,458				1,852,071
Daniel Ammann	STIP	1/1/2018	12/12/2017	176,719	1,812,500	3,625,000							
	Options	2/13/2018	12/12/2017								149,080	41.40	1,234,383
	PSU	2/13/2018	12/12/2017				14,759	89,448	178,896				3,993,891
Mark L. Reuss	STIP	1/1/2018	12/12/2017	146,250	1,500,000	3,000,000							
	Options	2/13/2018	12/12/2017								122,283	41.40	1,012,504
	PSU	2/13/2018	12/12/2017				12,106	73,370	146,740				3,276,007
Alan S. Batey	STIP	1/1/2018	12/12/2017	124,927	1,281,300	2,562,600							
	Options	2/13/2018	12/12/2017								81,332	41.40	673,429
	PSU	2/13/2018	12/12/2017				8,052	48,799	97,598				2,178,894
Charles K. Stevens, III	STIP	1/1/2018	12/12/2017	134,063	1,375,000	2,750,000							
	Options	2/13/2018	12/12/2017								121,528	41.40	1,006,252
	PSU	2/13/2018	12/12/2017				12,031	72,917	145,834				3,255,775

(1) This column shows the aggregate grant date fair value of PSUs and Stock Options granted to the NEOs in 2018. The aggregate grant date fair value is the amount that the Company expects to expense in its financial statements over the vesting schedule. All grant date fair values have been computed in accordance with FASB ASC Topic 718.

60 GENERAL MOTORS -

u Outstanding Equity Awards at Fiscal Year-End

		Option Awards							Stock Awards(1)				
Name Mary T. Barra	Grant Date 2/13/2018	Number of Securities Underlying Unexercised Options Exercisable (#)	Number of Securities Underlying Unexercised Options Unexercisable (#) 413,648 ⁽²⁾	Equity Incentive Plan Awards: Number of Securities Underlying Unexercised Unearned Options (#)	Option Exercise Price (\$) 41.40	Option Expiration Date 2/11/2028	Number of Shares or Units of Stock That Have Not Vested (#)	Market Value of Shares or Units of Stock That Have Not Vested (\$)	Equity Incentive Plan Awards: Number of Unearned Shares, Units, or Other Rights That Have Not Vested (#) 248.189 ⁽⁷⁾⁽⁸⁾	Equity Incentive Plan Awards: Market or Payout Value of Unearned Shares, Units, or Other Rights That Have Not Vested (\$) 8.301.922 ⁽⁶⁾			
	6/7/2017	217,537	435,074 ⁽³⁾		34.34	6/7/2027			,	-1			
	2/14/2017	,	, -						261,816 ⁽⁷⁾⁽⁸⁾	8,757,745 ⁽⁸⁾			
	2/10/2016						623,181(6)(7)	20,845,404		· · ·			
	7/28/2015	1,561,823	520,607 ⁽⁴⁾	520,607 ⁽⁵⁾	31.32	7/28/2025							
Dhivya Suryadevara	10/1/2018	_	99,594 ⁽²⁾		34.20	2/11/2028			53,729 ⁽⁷⁾⁽⁸⁾	1,797,235 ⁽⁸⁾			
	2/13/2018	_	22,193 ⁽²⁾		41.40	2/11/2028			13,316 ⁽⁷⁾⁽⁸⁾	445,420 ⁽⁸⁾			
	6/7/2017	12,299	24,599 ⁽³⁾		34.34	6/7/2027							
	2/14/2017								14,803 ⁽⁷⁾⁽⁸⁾	495,160 ⁽⁸⁾			
	2/10/2016						35,235 ⁽⁶⁾⁽⁷⁾	1,178,611					
	7/28/2015	68,331	22,776 ⁽⁴⁾	22,776 ⁽⁵⁾	31.32	7/28/2025							
Daniel Ammann	2/13/2018	_	149,080 ⁽²⁾		41.40	2/11/2028			89,448 ⁽⁷⁾⁽⁸⁾	2,992,036 ⁽⁸⁾			
	6/7/2017	82,622	165,245 ⁽³⁾		34.34	6/7/2027							
	2/14/2017								99,440 ⁽⁷⁾⁽⁸⁾	3,326,268 ⁽⁸⁾			
	2/10/2016						225,305 ⁽⁶⁾⁽⁷⁾	7,536,452					
	7/28/2015	585,684	195,228 ⁽⁴⁾	195,227 ⁽⁵⁾	31.32	7/28/2025							
Mark L. Reuss	2/13/2018	_	122,283 ⁽²⁾		41.40	2/11/2028			73,370 ⁽⁷⁾⁽⁸⁾	2,454,227 ⁽⁸⁾			
	6/7/2017	67,771	135,543 ⁽³⁾		34.34	6/7/2027							
	2/14/2017								81,566 ⁽⁷⁾⁽⁸⁾	2,728,383 ⁽⁸⁾			
	2/10/2016						186,955 ⁽⁶⁾⁽⁷⁾	6,253,645					
	7/28/2015	_	165,944 ⁽⁴⁾	165,943 ⁽⁵⁾	31.32	7/28/2025							
Alan S. Batey	2/13/2018	_	81,332 ⁽²⁾		41.40	2/11/2028			48,799 ⁽⁷⁾⁽⁸⁾	1,632,327 ⁽⁸⁾			
	6/7/2017	_	90,151 ⁽³⁾		34.34	6/7/2027							
	2/14/2017								54,251 ⁽⁷⁾⁽⁸⁾	1,814,696 ⁽⁸⁾			
	2/10/2016						129,432 ⁽⁶⁾⁽⁷⁾	4,329,500					
	7/28/2015		117,137 ⁽⁴⁾	117,136 ⁽⁵⁾	31.32	7/28/2025							
Charles K. Stevens, III	2/13/2018	_	121,528 ⁽²⁾		41.40	2/11/2028			72,917 ⁽⁷⁾⁽⁸⁾	2,439,074 ⁽⁸⁾			
	6/7/2017	62,333	124,665 ⁽³⁾		34.34	6/7/2027							
	2/14/2017								75,021 ⁽⁷⁾⁽⁸⁾	2,509,452 ⁽⁸⁾			
	2/10/2016						165,383 ⁽⁶⁾⁽⁷⁾	5,532,061					
	7/28/2015	124,729	124,729 ⁽⁴⁾	124,729 ⁽⁵⁾	31.32	7/28/2025							

(1) The awards are valued based on the closing price of common stock on the NYSE on December 31, 2018 which was \$33.45.

(2) Option awards granted on February 13, 2018, and October 1, 2018, vest ratably each February 13 of 2019, 2020, and 2021.

(3) Option awards granted on June 7, 2017, vest ratably each February 14 of 2018, 2019, and 2020.

(4) Option awards granted under the DSV option grant on July 28, 2015. This portion represents the 20% of the award that features performance-based vesting and vested on February 15, 2019, for the performance period ending December 31, 2018.

(5) Option awards granted under the DSV option grant on July 28, 2015. This portion represents the unearned 20% of the award that features performance-based vesting and vests on February 15, 2020, for the performance period ending December 31, 2019.

(6) RSU awards granted on February 10, 2016, vest ratably each February 10 of 2017, 2018, and 2019.

(7) 2018 PSU awards granted on February 13, 2018, cliff-vest on February 13, 2021, upon completion of results for the performance period January 1, 2018–December 31, 2020. 2017 PSU awards granted on February 14, 2017, cliff-vest on February 14, 2020, upon completion of results for the performance period January 1, 2017–December 31, 2019. 2016 PSU awards granted on February 10, 2016, cliff-vested on February 10, 2019, upon completion of results for the performance period January 1, 2017–January 1, 2016–December 31, 2018. The final performance for the 2016–2018 PSU was 166% and is discussed on page 47.

(8) Assumes target-level payout of PSU awards. If maximum-level payout of PSU awards, the number of shares (and market value of such shares) with respect to unvested 2017–2019 PSUs and 2018–2020 PSUs outstanding as of December 31, 2018, was for Ms. Barra 523,632 (\$17,515,490) and 496,378 (\$16,603,844); for Mr. Ammann 198,880 (\$6,652,536) and 178,896 (\$5,984,071); for Mr. Reuss 163,132 (\$5,456,765) and 146,740 (\$4,908,453); for Mr. Batey 108,502

2019 PROXY STATEMENT

GENERAL MOTORS 61

(\$3,629,392) and 97,598 (\$3,264,653); and for Mr. Stevens 150,042 (\$5,018,905) and 145,834 (\$4,878,147), respectively. For Ms. Suryadevara, the number of shares (and market value of such shares) for maximum-level payout with respect to unvested 2017–2019 PSUs and 2018–2020 PSUs granted on February 13, 2018, and 2018–2020 PSUs granted on October 1, 2018, outstanding as of December 31, 2018, was 29,606 (\$990,321), 26,632 (\$890,840), and 107,458 (\$3,594,470), respectively.

u Option Exercises and Stock Vested

	Option A	Option Awards(1)				
Name	Number of Shares Acquired on Exercise (#)	Value Realized on Exercise (\$)	Number of Shares Acquired on Vesting (#)	Value Realized on Vesting (\$)		
Mary T. Barra	_		543,476	22,532,515		
Dhivya Suryadevara	_		14,820	614,437		
Daniel Ammann	_	_	203,278	8,427,906		
Mark L. Reuss	165,944	1,746,760	172,500	7,151,850		
Alan S. Batey	162,212	1,760,604	121,607	5,041,826		
Charles K. Stevens, III	_	_	131,217	5,440,257		

(1) The aggregate dollar value realized upon exercise is computed by multiplying the number of shares at exercise by the difference between the market price of common stock and the exercise price of the options.

(2) The aggregate dollar value realized upon vesting is computed by multiplying the number of shares vested by the closing stock price on the vesting date.

u Pension Benefits

GM Salaried Retirement Plan

Eligibility and Vesting: The GM Salaried Retirement Plan ("SRP") is a funded, tax-qualified retirement program that covers eligible employees hired prior to January 1, 2007. Employees who commenced service on or after January 1, 2007 are eligible to participate only in defined contribution plans. Employees are vested in the SRP after five years of qualifying service. The plan permitted employee contributions, which vested immediately, until December 31, 2006. All Defined Benefit accruals were frozen on September 30, 2012 with service continuing towards eligibility to retire.

Benefit Formula:

Service Prior to January 1, 2001: The plan provided benefits on both a contributory and noncontributory formula. The contributory formula factors the contributions of the employee and earnings for each fiscal year. The formulas were frozen effective December 31, 2006, and effective January 1, 2007, employees continued to participate in the SRP under a new formula that provided a pension accrual equal to 1.25% of the employee's eligible earnings up to the IRS-prescribed limits for tax-qualified plans. The 1.25% accruals were frozen September 30, 2012.

Service from January 1, 2001, to December 31, 2006: The plan provided benefits under a cash balance formula with pay credits based on age through December 31, 2006, when the formula was frozen, with balances continuing to earn interest credits thereafter.

Time and Form of Payment: For employees hired prior to January 1, 2001, the accumulated benefit an employee earns over his or her career with the Company is payable starting after retirement. Normal retirement age is defined as age 65. Employees who commenced service prior to 1988 may elect early retirement after 30 years of credited service or 85 points, based on combined age and service, or age 60 and 10 or more years of service, with certain age-reduction factors applied. The plan also provides Social Security supplements for those hired prior to 1988. Additionally, for employees hired on or after January 1, 1988, and prior to December 31, 2000, Social Security supplements are not payable, and age-reduction factors are greater for retirements prior to age 62. The plan provides a single-life annuity, a spousal joint and survivor annuity, contingent annuitant optional form of payment, or 100% lump sum option. For employees hired from January 1, 2001, to December 31, 2006, the plan provides a single-life annuity, contingent annuitant optional form of payment, or a 100% lump sum option.

Tax Code Limitations on Benefits: Section 415 of the IRC limits the benefits payable under the GM SRP. For 2018, the maximum single life annuity a NEO could have received under these limits was \$220,000 per year. This ceiling is actuarially adjusted in accordance with IRS rules to reflect employee contributions, actual forms of distribution, and actual retirement dates.

62 GENERAL MOTORS

GM Executive Retirement Plan

Eligibility and Vesting: The GM Executive Retirement Plan ("DB ERP") is an unfunded, non-tax-qualified retirement program that covers eligible executives to provide retirement benefits above amounts available under our other pension programs.

Benefit Formula:

Service Prior to January 1, 2007: The supplemental pension will equal the greater of (a) 2% of the average monthly base salary multiplied by all years of contributory service less the sum of all benefits payable under the GM SRP plus the maximum Social Security benefit as of January 2007 multiplied by all years of contributory service or (b) 1.5% of the average monthly base salary plus annual incentive plan compensation multiplied by all years of contributory service, up to a maximum of 35 years, less the sum of all benefits payable under the GM SRP plus 100% of the maximum Social Security benefit as of January 2007. In both cases, the base salary and annual incentive plan payments are determined using the highest 60 months out of the last 120 months prior to retirement.

Service from January 1, 2007, to September 30, 2012: For employees hired prior to January 1, 2001, the supplemental pension will equal 1.25% multiplied by their annual base salary plus short-term incentive payments and is applicable to amounts in excess of the IRS-prescribed limit applicable to tax-qualified plans.

Time and Form of Payment: Normal retirement age under the plan is age 65; however, employees who commenced service prior to January 1, 2007, may retire at age 60 with 10 or more years of service without any reduction in benefits. Employees may also retire at age 55 with 10 or more years of service with benefits reduced using the same factors as are utilized for early retirement under the GM SRP. The GM DB ERP is payable as a five-year certain annuity, with payments starting upon the retirement of the executive and continuing for 60 months.

VML Pension Plan

Eligibility and Vesting: The Vauxhall Motors ("VML") Pension Plan is a funded defined benefit plan open to all GM United Kingdom employees prior to October 2012, when it closed to new entrants.

Benefit Formula:

Service Prior to May 31, 2009: The VML Pension Plan gave an annual pension equal to 1/55th times pensionable service times Final Pensionable Pay. Pensionable Pay is defined as basic pay less the lower earnings limit.

Service from June 1, 2009: The VML Pension plan gave an annual pension equal to 1/60th times pensionable service times Final Pensionable Pay. Increases in pensionable pay are limited to the annual rate of Retail Price Index inflation other than for one-off increases due to promotions.

Time and Form of Payment: Normal retirement age under the plan is age 65. Deferred members can take their pension from age 55 subject to a reduction, using the plans early retirement factors.

		Number of Years of Eligible Credited Service as of December 31,	Present Value of Accumulated Benefits(2)	Payments During Last Fiscal Year
Name	Plan Name	2018(1)	(\$)	(\$)
Mary T. Barra	SRP	36.3	1,061,151	
	DB ERP	36.3	943,710	_
Dhivya Suryadevara	SRP	14.3	9,572	_
Daniel Ammann(3)	_	_	_	
Mark L. Reuss	SRP DB ERP	31.8 31.8	846,630 581,956	
Alan S. Batey(4)	SRP VML Pension Plan	39.3 31.8	50,912 2,601,491	
Charles K. Stevens, III	SRP DB ERP	39.5 39.5	1,160,088 434,445	_

(1) Eligible service recognizes credited service under the frozen qualified SRP in addition to future service to determine retirement eligibility.

(2) The present value of the SRP benefit amount shown takes into consideration the ability to elect a joint and survivor annuity form of payment as well as the ability to elect to receive the annuity as a lump sum. For SRP and DB ERP benefits, the present value represents the value of the benefit payable at age 60 (or immediately if over age 60). Present values shown here are based on the mortality and discount rate assumptions used in the December 31, 2018, FASB ASC Topic 715, "Compensation-Retirement Benefits," except where needed to meet proxy statement requirements. The discount rates used for calculations as of December 31, 2018, for the SRP is 4.38%; for the DB ERP is 4.07%; and for the VML Pension Plan is 2.77%.

2019 PROXY STATEMENT -

- GENERAL MOTORS 63

- (3) Mr. Ammann is eligible to participate only in defined contribution plans offered by the Company.
- (4) Mr. Batey is a participant in the VML Pension Plan from his service in the United Kingdom.

u Nonqualified Deferred Compensation Plan

We maintain certain deferred compensation programs and arrangements for executives.

The DC ERP allows for the equalization of benefits for highly compensated salaried employees under the Retirement Savings Plan when such employees' contribution and benefit levels exceed the maximum limitations on contributions and benefits imposed by Section 2004 of Employment Retirement Income Security Act of 1974, commonly known as ERISA, as amended, and Sections 401(a)(17) and 415 of the IRC, as amended. The DC ERP is maintained as an unfunded plan and we bear all expenses for administration of the plan and payment of amounts to participants.

Aggregate account balances disclosed below include both vested and unvested contributions by GM. Contributions made prior to 2007 were vested immediately. Contributions made between January 1, 2007, and September 30, 2012, vest when the participant attains age 55 with 10 years of service and the benefit is payable as a five-year certain annuity, with payments starting upon the retirement of the executive and continuing for 60 months. Contributions made on October 1, 2012, and later vest when the participant attains three years of service, regardless of age, and the benefit is payable as a 100% lump sum upon the retirement of the executive.

The table below reflects December 31, 2018, balances for the nonqualified deferred compensation plan and any contributions, earnings, or withdrawals during the year.

		Executive	Registrant	Aggregate	Aggregate	Aggregate
		Contributions	Contributions	Earnings	Withdrawals	Balance at 2018
		in the Last	in the Last	in the Last	and	Fiscal
		Fiscal Year	Fiscal Year(1)	Fiscal Year(2)	Distributions	Year End(3)
Name	Plan	(\$)	(\$)	(\$)	(\$)	(\$)
Mary T. Barra	DC ERP		491,186	(132,955)		2,101,247
Dhivya Suryadevara	DC ERP	—	66,032	(18,375)		218,547
Daniel Ammann	DC ERP		183,052	(10,884)		813,167
Mark L. Reuss	DC ERP		216,200	(66,590)		945,078
Alan S. Batey	DC ERP	—	166,436	(46,733)		784,061
Charles K. Stevens, III	DC ERP	_	198,183	(56,397)	_	924,420

(1) The amounts shown are included in All Other Compensation in the Summary Compensation Table.

(2) The amounts shown are not reported in Change in Pension Value and Nonqualified Deferred Compensation Earnings in the Summary Compensation Table because we do not pay above-market earnings on deferred compensation.

(3) The following amounts have been included in the Summary Compensation Table in prior years: \$1,399,888 (Ms. Barra), \$576,333 (Mr. Ammann), \$653,666 (Mr. Reuss), \$375,092 (Mr. Batey), and \$648,179 (Mr. Stevens).

u Potential Payments Upon Termination

The Company does not maintain individual employment agreements with any NEO that provide guaranteed payments in the event of a termination of employment or change in control. In the event that a NEO's position with the Company is eliminated, including the elimination of the NEO's position as a result of a change in control, the NEO would be eligible for a severance payment under the General Motors LLC U.S. Executive Severance Program ("Executive Severance Program").

The table below shows the potential payments to each NEO assuming a termination of employment on December 31, 2018, due to each of the following: voluntary separation or termination for cause; qualifying termination under the Executive Severance Program; full career status retirement; disability; death; and change in control with termination of employment. Each of the separation events is described in more detail below. These provisions are generally applicable to participants in each of the applicable plans, and they are not reserved only for NEOs. The payments below are in addition to the present value of the accumulated benefits from each NEO's qualified and nonqualified pension plans shown in the Pension Benefits table on page 62, and the aggregate balance due to each NEO that is shown in the Nonqualified Deferred Compensation Plan table above.

For purposes of the following table, the Company describes these terminations and potential payments:

 Voluntary Separation or Termination for Cause – A voluntary separation occurs when an executive voluntarily terminates employment with the Company. A full career status retirement receives different treatment, as discussed below. A termination for cause occurs when an executive is dismissed from employment by the Company for cause, which is considered to include, but is not limited to, the executive's gross negligence, willful misconduct, or violation of state or federal securities laws. Under each of these scenarios, executives generally forfeit all outstanding equity awards and are not eligible for any award or payment under the STIP.

64 GENERAL MOTORS

- Executive Severance Program A separation occurs when an executive's position is eliminated or the Company and an executive agree to mutually
 end the employment relationship. An executive will be eligible to receive a severance payment from the Company calculated based on his or her
 position and reflected as a multiple of base salary, COBRA, and a STIP award at target. An executive will receive cash payments of the value of the
 equity awards that are scheduled to vest within the next year after separation at the time of vesting. All unvested Stock Options are usually forfeited.
 An executive is also eligible for outplacement assistance based on position. All the potential payments are contingent upon the executive entering into
 a mutual separation agreement.
- Full Career Status Retirement A full career status retirement occurs when an executive reaches the age of 55 with 10 or more years of continuous service or age 62 or older and the executive voluntarily separates from the Company. If an executive enters into a separation or severance agreement, they cannot also elect full career status retirement.

In the event of a full career status retirement, the executive is generally eligible for a prorated STIP award based on months of active service in the performance year as of their retirement date and once final performance has been determined. RSUs granted within one year prior to the date of retirement are prorated based on months of active service from the grant date to the date of retirement. RSUs granted more than one year prior to the date of retirement continue to vest in accordance with their vesting schedule. PSUs granted within one year prior to the date of retirement are prorated based on months of active service prior to the date of retirement and will be adjusted for final company performance against the performance measures contained in the awards; such awards will be payable following approval of such performance. PSUs granted more than one year prior to the date of retirement will remain outstanding until the end of the performance period, at which time they will be adjusted for final company performance and be settled following approval of such performance. Stock options granted within one year prior to the date of retirement are prorated based on months of active service from the grant date to the date of retirement. Stock options granted more than one year prior to the date of retirement will continue to vest in accordance with their vesting schedule.

- Disability Disability occurs when an executive terminates employment by reason of their inability to engage in any gainful activity due to a medically
 determinable physical or mental impairment that can be expected to result in death or can be expected to last for a continuous period of not less than
 12 months. Executives are eligible for a full-year STIP award related to the year in which termination occurs once final company performance has been
 determined. RSUs continue to vest according to their vesting schedule. PSUs vest immediately upon such termination and will remain outstanding until
 the end of the performance period, at which time they will be adjusted for final company performance and be settled following approval of such
 performance. Stock options will continue to vest in accordance with their vesting schedule.
- Death Following the death of an executive, the beneficiary of the executive will be eligible to receive the full-year STIP award subject to adjustment
 for final company performance. RSUs immediately vest in full and are settled within 90 days of death. PSUs vest immediately upon death and will
 remain outstanding until the end of the performance period, at which time they will be adjusted for final company performance and be settled following
 approval of such performance. Stock options vest immediately upon death.
- Change in Control (Double Trigger) In the event of a termination of employment resulting from a change in control, an executive will be eligible for severance under the Executive Severance Program that provides a severance payment based on position and a multiple of base salary and COBRA. Executives also receive a STIP award at target and the STIP award for the prior year, if such award has been determined, but not paid. If the STIP award for the prior year has not been determined, the award shall be determined at target and paid. All RSU awards will generally vest and become payable immediately prior to the change in control. For PSUs, the performance period will end immediately prior to the change in control and awards will be determined based on actual performance and converted to a time-based award. Stock options immediately vest and are exercisable upon termination as a result of a change in control.

— 2019 PROXY STATEMENT —

— GENERAL MOTORS 65

Table of Contents

EXECUTIVE COMPENSATION

Amounts shown in the following table are calculated by assuming that the relevant employment termination event occurred on December 31, 2018.

Name	Compensation Element(1)(2)(3)	Voluntary Separation or Termination for Cause	Executive Severance Program	Retirement(4)	Disability	Death	Change in Control with Termination
Mary T. Barra	Cash		4,237,656		DISADIIIty	Death	4,222,656
	STIP	_	4,200,000	4,032,000	4,032,000	4,032,000	4,200,000
	LTIP		20,845,404	34,357,634	40,122,858	40,122,858	40,122,858
	TOTAL	_	29,283,060	38,389,634	44,154,858	44,154,858	48,545,514
Dhivya Suryadevara	Cash	_	1,381,992				1,366,992
	STIP	_	1,125,000	_	1,080,000	1,080,000	1,125,000
	LTIP	_	1,178,611	_	4,013,452	4,013,452	4,013,452
	TOTAL	_	3,685,603	_	5,093,452	5,093,452	6,505,444
Daniel Ammann	Cash	_	2,206,992	_	_	_	2,191,992
	STIP	_	1,812,500	_	1,740,000	1,740,000	1,812,500
	LTIP	—	7,536,452	_	14,686,425	14,686,425	14,686,425
	TOTAL	_	11,555,944	_	16,426,425	16,426,425	18,690,917
Mark L. Reuss	Cash	_	1,852,836	_	_	_	1,837,836
	STIP	_	1,500,000	1,440,000	1,440,000	1,440,000	1,500,000
	LTIP	_	6,253,645	10,438,850	12,143,174	12,143,174	12,143,174
	TOTAL		9,606,481	11,878,850	13,583,174	13,583,174	15,481,010
Alan S. Batey	Cash	_	1,569,492		_		1,554,492
	STIP	_	1,281,250	1,230,000	1,230,000	1,230,000	1,281,250
	LTIP		4,329,500	7,141,964	8,275,524	8,275,524	8,275,524
	TOTAL	_	7,180,242	8,371,964	9,505,524	9,505,524	11,111,266
Charles K. Stevens, III ⁽⁵⁾	Cash	_	_		_	_	_
	STIP	_	_	1,320,000	_	_	_
	LTIP	_	_	7,195,522	—	_	_
	TOTAL	_	_	8,515,522	_	_	

(1) Cash amounts shown for Executive Severance Program and Change in Control with Termination are based on the Executive Severance Program. Payments are 2X base salary for the CEO and 1.5X base salary for all other NEOs. Under the Executive Severance Program, the CEO is eligible for a cash payment equal to 24 months of COBRA premiums and the other NEOs are eligible for a cash payment equal to 18 months of COBRA premiums. There are no cash payments due upon Retirement, Disability, or Death.

(2) STIP amounts shown under Retirement, Disability, and Death are based on a full-year award and final company performance. STIP amounts shown for Executive Severance Program and Change in Control with Termination reflect target-level performance. Executives forfeit STIP awards for Voluntary Separation or Termination for Cause.

(3) LTIP amounts shown reflect the value of unvested RSU awards, PSU awards, and Stock Options that may vest upon termination. The value of the awards is based on the closing stock price on December 31, 2018, of \$33.45. Under the Executive Severance Program, structure equity awards are delivered in cash once vested; the value displayed reflects the value of awards that would be subject to payment based on awards outstanding as of December 31, 2018.

(4) Ms. Barra, Mr. Reuss, Mr. Batey, and Mr. Stevens were eligible for full career status retirement as of December 31, 2018.

(5) Since Mr. Stevens retired on March 1, 2019, the table only reflects a termination based on his retirement on that date. The value of the LTIP awards is based on the closing stock price on March 1, 2019, of \$39.53.

66 GENERAL MOTORS

u CEO Pay Ratio

Our CEO, who leads our global workforce of 173,000 (103,000 are located in the United States and 70,000 are non-U.S. employees) earned \$21,870,450 in total compensation in 2018 as reported in the Summary Compensation Table.

To identify our median employee, we:

- 1. Excluded all employees (8,175) in the following 26 countries under the SEC's 5% de minimis exception: Chile (200), China (771), Colombia (1,188), Germany (17), Ecuador (716), Egypt (809), Indonesia (44), Ireland (221), Israel (246), Italy (714), Japan (39), New Zealand (37), Peru (43), Philippines (372), Romania (1), Russia (106), Singapore (44), South Africa (10), Switzerland (26), Taiwan (9), Thailand (1,943), United Arab Emirates (205), United Kingdom (52), Uruguay (13), Uzbekistan (7), and Vietnam (342)
- 2. Calculated year-to-date payroll as of November 1, 2018, for all employees, excluding the CEO
- 3. Identified the middle 51 employees using year-to-date payroll converted to U.S. dollars as a consistently applied compensation measure
- 4. Calculated annual total compensation for the 51 middle employees based on the same SEC requirements that apply to determine total compensation in the Summary Compensation Table
- 5. Re-ranked all middle 51 employees and selected the median employee

At GM, we believe that fair and equitable pay is an essential element of any successful organization and we invest in our employees with market competitive pay and benefits. We compensate our employees to create alignment with the short-term and long-term goals tied to the success of the organization and align to our vision of zero crashes, zero emissions, and zero congestion.

Based on our calculation we can reasonably estimate that our median employee earned \$77,849 in 2018. The ratio of our CEO's compensation to that of our median employee is estimated to be 281:1.

The SEC's rules for identifying the median employee and calculating the pay ratio based on that employee's annual total compensation allow companies to adopt a variety of methodologies to calculate the median employee, excluding up to 5% of the workforce, and make reasonable estimates and assumptions that may impact their employee populations. As a result, the pay ratio reported by other companies may not be comparable to the pay ratio reported above. Other companies have different employee populations and compensation practices and the ability to utilize different methodologies, exclusions, estimates, and assumptions in calculating their own pay ratios.

```
- GENERAL MOTORS 67
```

Equity Compensation Plan Information

The following table provides information as of December 31, 2018, about the Company's common stock that may be issued upon the exercise of options, warrants, and rights under all the Company's existing equity compensation plans.

Plan Category	Number of Securities to be Issued Upon Exercise of Outstanding Options, Warrants, and Rights (A)	Weighted-Average Exercise Price of Outstanding Options, Warrants, and Rights (B)	Number of Securities Remaining Available for Future Issuance Under Equity Compensation Plan (excluding securities reflected in column (A)) (C)
Equity compensation plans approved by security holders	42,292,048(1)	\$33.36	35,165,607
Equity compensation plans not approved by security holders(2)	1,826,890(3)	_	15,187
Total	44,118,938(4)	\$33.36	35,180,794

(1) The number includes the following:

a. 26,058,051 shares represent options.

b. 13,792,124 shares represent PSU awards assuming performance is achieved at target. For performance above target, awards may be settled in common stock, cash, or a combination of both.

c. 2,441,873 shares represent RSUs.

(2) 2016 Equity Incentive Plan – refer to Note 21 in our Annual Report on Form 10-K for the fiscal year ended December 31, 2016.

- (3) Represents RSUs, RSAs, and PSUs. PSUs may be issued upon achievement of performance conditions.
- (4) Excludes 3,988,220 stock-based units that are required to be settled in cash pursuant to award agreements.

The following table provides information on share usage for awards granted and performance awards vested/earned during fiscal year 2018 under the Company's equity compensation plans.

	Granted (1)	Performance Awards Vested/Earned
RSUs	900,000	—
RSAs		_
PSUs	4,400,000	6,500,000
Time-Based Stock Options	3,800,000	
Performance-Based Stock Options	_	4,800,000

(1) Excludes 4,600,000 stock-based units that are required to be settled in cash pursuant to award agreements.

68 GENERAL MOTORS -

ITEM NO. 2 – BOARD PROPOSAL TO APPROVE, ON AN ADVISORY BASIS, NAMED EXECUTIVE OFFICER COMPENSATION

Executive compensation is an important matter for our shareholders. The Dodd-Frank Wall Street Reform and Consumer Protection Act requires that we provide you with the opportunity to vote to approve, on a nonbinding advisory basis, the compensation of our named executive officers, as disclosed in this Proxy Statement in accordance with the compensation disclosure rules of the SEC (sometimes referred to as "Say-on-Pay").

The Compensation Committee has approved the compensation arrangements for our named executive officers described in our Compensation Discussion and Analysis beginning on page 38 and the accompanying compensation tables beginning on page 58 of this Proxy Statement. We urge you to read the Compensation Discussion and Analysis for a more complete understanding of our executive compensation plans, including our compensation philosophy, objectives, and the 2018 compensation of named executive officers.

Vote Required

The affirmative vote of a majority of the shares of our common stock present or represented by proxy and entitled to vote at the Annual Meeting is required for approval of this proposal. If you own shares through a broker, bank, or other nominee, you must instruct your broker, bank, or other nominee on how to vote your shares to ensure that your shares will be represented and voted on this proposal. We are asking shareholders to vote in favor of the following resolution:

RESOLVED, that the compensation paid to the Company's named executive officers, as disclosed pursuant to Item 402 of Regulation S-K, including the Compensation Discussion and Analysis, compensation tables, and the related narrative discussion, is hereby APPROVED.

As an advisory vote, this proposal is nonbinding. Although the vote is nonbinding, the Board of Directors and the Compensation Committee value the opinions of our shareholders and will consider the outcome of the vote when making future compensation decisions for named executive officers.

The next Say-on-Pay vote will occur at our 2020 Annual Meeting and the next Say-on-Frequency vote will also occur at our 2020 Annual Meeting.

The Board of Directors recommends a vote FOR the advisory proposal to approve named executive officer compensation.

2019 PROXY STATEMENT

GENERAL MOTORS 69

ITEM NO. 3 – BOARD PROPOSAL TO RATIFY THE SELECTION OF ERNST & YOUNG LLP AS THE COMPANY'S INDEPENDENT REGISTERED PUBLIC ACCOUNTING FIRM FOR 2019

WHAT IS THE AUDIT COMMITTEE'S FUNCTION RELATIVE TO THE COMPANY'S INDEPENDENT REGISTERED PUBLIC ACCOUNTING FIRM?

The Audit Committee is directly responsible for the appointment, compensation, retention, and oversight of the independent registered public accounting firm retained to audit the Company's financial statements. The Audit Committee annually evaluates the independent auditor based on a variety of key performance factors to ensure audit quality and independence and works closely with management to select the accounting firm's lead engagement partner as required by mandated engagement partner rotation. In 2017, as part of its annual evaluation process, the Audit Committee conducted a comprehensive request for proposal process, which resulted in the selection of Ernst & Young LLP ("EY") to serve as the Company's new independent registered public accounting firm in 2018. For additional information about our change in independent registered public accounting firms.

The Audit Committee has selected EY as the Company's independent registered public accounting firm for the fiscal year ending December 31, 2019, because it believes it is in the best interest of the Company and its shareholders. Accordingly, the Board of Directors recommends that shareholders ratify the Audit Committee's selection of EY as the Company's independent registered public accounting firm for 2019. If the shareholders do not ratify the selection of EY as the independent registered public accounting for 2019, the Committee will reconsider whether to engage EY, but may ultimately determine to engage EY or another audit firm without resubmitting the matter to shareholders.

Even if the shareholders ratify the selection of EY, the Committee may, in its sole discretion, terminate the engagement of EY and direct the appointment of another independent registered public accounting firm at any time during the year, although it has no current intention to do so.

We expect that representatives of EY will be present at the Annual Meeting. They will have an opportunity to make a statement if they so desire and are expected to be available to respond to appropriate questions by shareholders.

The Board of Directors recommends a vote <u>FOR</u> the proposal to ratify the selection of Ernst & Young LLP as the independent registered public accounting firm for GM and its subsidiaries for 2019.

70 GENERAL MOTORS -

Audit Committee Report

The Audit Committee (the "Committee") of the General Motors Board of Directors is a standing committee composed of five directors: Thomas M. Schoewe (Chair), Linda R. Gooden, Jane L. Mendillo, Judith A. Miscik, and Michael G. Mullen.

REASONS FOR SELECTION TO COMMITTEE

When selecting directors to serve on the Committee, the Governance Committee and Board of Directors consider, among other factors: **independence**, **financial literacy and expertise**, and individual skills.

FINANCIAL LITERACY AND EXPERTISE

The Board has determined that all members of the Committee are financially literate and that Mr. Schoewe, Ms. Gooden, and Ms. Mendillo qualify as "audit committee financial experts" as defined by the SEC's regulations.

Purpose

The Committee's core purpose is to assist the Board by providing oversight of:

- u The quality and integrity of GM's financial statements;
- u GM's compliance with legal and regulatory requirements; and
- u The qualifications, performance, and independence of GM's external auditors and internal audit staff.

The Committee operates under a written charter adopted by the Committee and approved by the Board of Directors. The Committee's charter is posted on our website at *investor.gm.com/resources*. The Committee's charter is reviewed at least annually and updated as necessary to address changes

in regulatory requirements, authoritative guidance, evolving oversight practices, and shareholder feedback.

Management is responsible for the Company's internal controls and the financial reporting process and has delivered its opinion on the effectiveness of the Company's controls. The auditor is responsible for performing an independent audit of the Company's consolidated financial statements and opining on the effectiveness of those controls in accordance with the standards of the Public Company Accounting Oversight Board (United States) (the "PCAOB") and issuing its reports thereon. As provided in its charter, the Committee's responsibilities include monitoring and overseeing these processes.

Required Disclosures

In 2018, the Committee met seven times and fulfilled all of its core charter obligations. Consistent with its charter responsibilities, the Committee met and held discussions with management and EY regarding the Company's audited financial statements and internal controls for the year ended December 31, 2018. In this context, management represented to the Committee that the Company's consolidated financial statements were prepared in accordance with accounting principles generally accepted in the United States. The Committee reviewed and discussed the consolidated financial statements with management and the auditor and further

discussed with the auditor the matters required to be discussed by the standards of the PCAOB.

EY also provided to the Committee the written disclosures and the letter required by the applicable requirements of the PCAOB concerning independence, and the Committee discussed with the auditor the auditor's independence. The Committee also considered and determined that the provision of non-audit services to GM is compatible with maintaining the auditor's independence. The Committee concluded that EY was independent from the Company and management.

Recommendation

Based upon the Committee's discussions with management and the auditor as described in this report and the Committee's review of the representation of management and the reports of the auditors to the Committee, the Committee recommended to the Board of Directors, and the Board of Directors approved, the inclusion of the audited consolidated financial statements in the Company's Annual Report on Form 10-K for the year ended December 31, 2018, as filed with the U.S. Securities and Exchange Commission on February 6, 2019.

Audit Committee*

Thomas M. Schoewe (Chair)

Linda R. Gooden Jane L. Mendillo Michael G. Mullen

* Judith A. Miscik was not a member of the Audit Committee at the time the Committee approved its Report.

The preceding Audit Committee Report shall not be deemed incorporated by reference by any general statement incorporating by reference this Proxy Statement or any portion hereof into any filing under the Securities Act of 1933, as amended, or the Securities Exchange Act of 1934, as amended, and shall not otherwise be deemed filed thereunder.

Table of Contents

ITEM NO. 3 – BOARD PROPOSAL TO RATIFY THE SELECTION OF ERNST & YOUNG LLP AS THE COMPANY'S INDEPENDENT REGISTERED PUBLIC ACCOUNTING FIRM FOR 2019

Fees Paid to Independent Registered Public Accounting Firm

The Audit Committee retained EY to audit the Company's consolidated financial statements and the effectiveness of internal controls as of and for the year ended December 31, 2018. The Company and its subsidiaries also retained EY and certain of its affiliates, as well as other accounting and consulting firms, to provide various other services in 2018. EY initially presented the proposed annual audit services and their related fees to the Audit Committee for approval on an audit-year basis.

The services performed by EY in 2018 were preapproved in accordance with the preapproval policy and procedures established by the Committee. This policy requires that prior to the provision of services by the auditor, the Committee will be presented with a description of the types of audit-related, tax, and all other services expected to be performed by the auditor during the fiscal year with the amounts budgeted for each category (Audit-Related, Tax, and All Other Services). Any requests for services for \$1 million or more that were not initially contemplated and approved by the Audit Committee must thereafter be submitted to the Audit Committee (or the Chair of the Audit Committee in an urgent case) for specific preapproval. Requests for services than \$1 million individually can be approved by management based on the amounts approved for each category. Management must report actual spending for each category to the full Audit Committee periodically during the year.

These services are actively monitored (both spending and work content) by the Audit Committee to maintain the appropriate objectivity and independence in EY's core work, which is the audit of the Company's consolidated financial statements and internal controls. The Audit Committee determined that all services provided by EY in 2018 were compatible with maintaining the independence of EY.

The following table summarizes the fees for professional audit services provided by (i) EY for the audit of the Company's annual financial statements for the year ended December 31, 2018, and (ii) Deloitte & Touch LLP ("Deloitte") for the audit of the Company's annual financial statements for the year ended December 31, 2017, as well as the fees billed for other services rendered by EY and Deloitte, respectively, during these periods.

	2018	2017
Type of Fees	(\$ in millions)	(\$ in millions)
Audit	23	26
Audit-Related	5	6
Tax	4	5
Subtotal	32	37
All Other Services	3	6
TOTAL	35	43

Audit Fees – Includes fees for the integrated audit of the Company's annual consolidated financial statements and attestation of the effectiveness of the Company's internal controls over financial reporting, including reviews of the interim financial statements contained in the Company's Quarterly Reports on Form 10-Q and audits of statutory financial statements.

Audit-Related Fees – Includes fees for assurance and related services that are traditionally performed by the independent registered public accounting firm. More specifically, these services include employee benefit plan audits, comfort letters in connection with funding transactions, other attestation services, and consultation concerning financial accounting and reporting standards.

Tax Fees – Includes fees for tax compliance, tax planning, and tax advice. Tax compliance involves preparation of original and amended tax returns and claims for refund. Tax planning and tax advice encompass a diverse range of services, including assistance with tax audits and appeals, tax advice related to mergers and acquisitions and employee benefit plans, and requests for rulings or technical advice from taxing authorities.

All Other Fees – Includes fees for services that are not contained in the above categories and consists of permissible advisory services.

72 GENERAL MOTORS -

ITEM NO. 4 – SHAREHOLDER PROPOSAL REGARDING INDEPENDENT BOARD CHAIRMAN

We will provide the name, address, and share ownership of the shareholder who submitted this Rule 14a-8 shareholder proposal upon a shareholder's request. The shareholder proponent is responsible for the content of the proposal for which we and our Board accept no responsibility.

Proposal 4 - Independent Board Chairman

Shareholders request our Board of Directors to adopt as policy, and amend our governing documents as necessary, to require henceforth that the Chair of the Board of Directors, whenever possible, to be an independent member of the Board. The Board would have the discretion to phase in this policy for the next CEO transition, implemented so it does not violate any existing agreement.

If the Board determines that a Chairman who was independent when selected is no longer independent, the Board shall select a new Chair who satisfies the requirements of the policy within a reasonable amount of time. Compliance with this policy is waived if no independent director is available and willing to serve as Chairman. This proposal requests that all the necessary steps be taken to accomplish the above.

It was reported that 53% of the Standard & Poors 1,500 firms separate these 2 positions (2015 report): Chairman and CEO. This proposal topic won 50%-plus support at 5 major U.S. companies in 2013 including 73%-support at Netflix.

Having a board chairman who is independent of management is a practice that will move in the direction of better vetted management decisions on questionable practices such as promotion of rolling back fuel economy standards and a \$14 billion Stock Buyback Plan. This is of the utmost importance since the automobile industry is undergoing the greatest change since 1900.

A December 2018 article had the headline:

Senators Pressuring GM to Halt \$14B Stock Buyback Plan

"We are deeply concerned about the recent actions by General Motors Company (GM) to close factories in the United States, at the same time that GM is expanding production in Mexico and buying back its own stock. We are writing to request information about how GM may be benefiting from new tax incentives for offshoring that were created by the 2017 tax act, and to ask that GM cancel further stock buybacks," the senators said in the letter to Mary Barra.

These buybacks make no sense, since GM's stated purpose for closing factories is to free up cash flow for investments in electric and autonomous vehicles. GM has spent \$10.6 billion on stock buybacks since 2015, and plans to continue these buybacks until it has spent \$14 billion. These buybacks give a windfall to GM's executives while diverting cash flow that GM could use to invest in electric and autonomous vehicles without laying off American workers, the letter added.

Stock buybacks can be a sign of short-termism for executives – sometimes boosting share price without boosting the underlying value, profitability, or ingenuity of the company. A dollar spent repurchasing a share is a dollar that cannot be spent on new equipment, an acquisition or entry into a new market.

This proposal topic won impressive 41%-support at our 2017 annual meeting. This 41%-support would have been higher (perhaps 45%) if all shareholders had access to independent proxy voting advice.

Please vote yes: Independent Board Chairman - Proposal 4

– 2019 PROXY STATEMENT —

— GENERAL MOTORS 73

Table of Contents

ITEM NO. 4 - SHAREHOLDER PROPOSAL REGARDING INDEPENDENT BOARD CHAIRMAN

The Board of Directors recommends a vote <u>AGAINST</u> this proposal for the following reasons:

- uThe Board should have the flexibility and is in the best position to decide who should serve as its Chairman.
- uMs. Barra's service as Chairman and CEO provides a clear and unified strategic vision for GM that fosters a nimble and responsive Board.
- u GM's strong Independent Lead Director and commitment to governance best practices already ensure management accountability to shareholders by independent directors.

Your Board should have the flexibility and is in the best position to determine who should serve as Chairman – whether that person is an independent director or CEO.

GM operates in a very competitive and fast-changing industry. Your Board and management must constantly assess industry change and disruption. Your Board is composed of directors with diverse backgrounds, experience, perspectives, and in-depth knowledge about GM. With this expertise, it is uniquely positioned to evaluate GM's key challenges and needs, including the optimal Board leadership structure.

It is critical that your Board have the flexibility to choose the best person to serve as Chairman and not be arbitrarily constrained by a one-size-fits-all policy that has been empirically shown to have little relation to long-term shareholder value. The proposal would remove the Board's current flexibility to determine the leadership structure that best serves the interests of GM and its shareholders.

Your Board evaluates its leadership structure annually as well as in connection with any future CEO transition. Although your Board has in the past, and may again in the future, determine that separating the roles of Chairman and CEO would best serve shareholders, your Board presently believes that a combined role, coupled with a strong Independent Lead Director and other governance best practices, is in the best interests of shareholders at this time.

Your Board believes that Mary Barra's service as Chairman and CEO has provided, and continues to provide, a clear and unified strategic vision for GM during this time of unprecedented industry change.

During Ms. Barra's tenure, GM has taken bold, strategic actions to grow long-term shareholder value, strengthened its core business, invested to lead in the future of mobility, and articulated GM's vision for zero crashes, zero emissions, and zero congestion. In 2018, Ms. Barra announced additional plans to accelerate GM's transformation for the future, which are expected to increase annual adjusted automotive free cash flow by year-end 2020.

Ms. Barra's Board leadership is complemented by a strong Independent Lead Director.

While Ms. Barra's in-depth knowledge of our businesses and understanding of day-to-day operations bring focused leadership to your Board, the independent directors also recognize the importance of strong independent leadership. As the Independent Lead Director, Mr. Solso provides leadership and oversight for shareholders, including focus on strategic risk management, compliance, governance, and CEO succession planning. The specific duties of the Independent Lead Director are discussed on page 23.

GM's strong corporate governance practices reinforce Board independence and management accountability.

The Board has established and maintains numerous best-in-class governance practices to reinforce and facilitate management accountability and provide meaningful independent oversight, including:

- · Annual election of directors;
- Annual evaluation of CEO performance and compensation by non-management directors;
- Executive sessions held at most Board and Committee meetings without management present;
- Six of our seven standing Committees, including the Compensation Committee, being composed entirely of independent directors; and
- Directors having unrestricted access to management and independent, outside advisors.

Your Board routinely engages directly with shareholders, reinforcing management accountability.

Since implementing the Director-Shareholder Engagement Policy in 2016, directors have annually conducted in-person meetings with our largest shareholders. These engagements help shape the Board's perspective on many issues, such as Board leadership, succession planning, and refreshment; executive compensation, including the link between corporate strategy and executive compensation; and corporate responsibility, environmental, social, and other current and emerging issues so that your Board and management can understand and address the issues that are important to our shareholders. Examples of the Board incorporating feedback include adopting proxy access (2016), making significant changes to our compensation programs (2017), and integrating three new directors into the Board (2018 to 2019).

GM's disciplined capital allocation strategy is aligned with the longterm interests of shareholders.

In the supporting statement for the shareholder's proposal, the proponent incorrectly suggests that GM's decision to buy back

74 GENERAL MOTORS -

GM shares was not subject to independent Board oversight. In fact, your Board has worked closely with management in recent years to develop a disciplined capital allocation framework that consists of (1) deploying capital to higher-return opportunities, (2) maintaining an investment grade balance sheet, and (3) returning available cash to shareholders in the form of dividends and share buybacks. Your Board believes that GM's shares remain under-valued and that returning cash to shareholders through buybacks is a critical component of GM's capital allocation strategy that is in the long-term best interests of shareholders.

Your Board's current leadership structure is consistent with the practices of the largest U.S. public companies.

According to a recent Shearman & Sterling's Corporate Governance & Executive Compensation Survey of the 100 largest

U.S. public companies, only 12 companies have a policy that requires separate individuals to serve as chairman and CEO; the overwhelming majority of corporate policies provide boards with the flexibility to separate or combine the positions. Contrary to the proponent's statements, your Board's flexible approach to its leadership structure does not make it an outlier among its peers.

Therefore, your Board of Directors recommends a vote <u>AGAINST</u> this shareholder proposal.

Learn More

Our Independent Lead Director, Mr. Solso, shares his perspective on your Board's current leadership structure in his letter to shareholders on page 23.

2019 PROXY STATEMENT

- GENERAL MOTORS 75

ITEM NO. 5 – SHAREHOLDER PROPOSAL REGARDING REPORT ON LOBBYING COMMUNICATIONS AND ACTIVITIES

We will provide the name, address, and share ownership of the shareholders who submitted this Rule 14a-8 shareholder proposal upon a shareholder's request. The shareholder proponents are responsible for the content of the proposal for which we and our Board accept no responsibility.

Resolved, the shareholders of General Motors Company ("GM") request the preparation of a report, updated annually, disclosing:

- 1. Company policy and procedures governing lobbying, both direct and indirect, and grassroots lobbying communications.
- Payments by GM used for (a) direct or indirect lobbying or (b) grassroots lobbying communications, in each case including the amount of the payment and the recipient.
- 3. Description of management's decision making process and the Board's oversight for making payments described above.

For purposes of this proposal, a "grassroots lobbying communication" is a communication directed to the general public that (a) refers to specific legislation or regulation, (b) reflects a view on the legislation or regulation and (c) encourages the recipient of the communication to take action with respect to the legislation or regulation. "Indirect lobbying" is lobbying engaged in by a trade association or other organization of which GM is a member.

Both "direct and indirect lobbying" and "grassroots lobbying communications" include efforts at the local, state and federal levels.

The report shall be presented to the Governance and Corporate Responsibility Committee and posted on GM's website.

Supporting Statement

We encourage transparency in the use of GM's corporate funds to influence legislation and regulation, both directly and

indirectly. Investors participating in the Climate Action 100+, representing \$32 trillion in assets under management, seek enhanced disclosure regarding alignment with the Paris agreement by GM and other companies.

76 GENERAL MOTORS -

2019 PROXY STATEMENT

GM spent \$71,495,000 from 2010—2017 on federal lobbying (opensecrets.org). This figure does not include state lobbying expenditures in the 49 states where GM lobbies but disclosure is uneven or absent (https://publicintegrity.org/state-politics/amid-federal-gridlock-lobbying-rises-For example, GM spent \$2,756,602 on lobbying in California from 2010— 2017. GM's lobbying over fuel efficiency standards has attracted considerable media scrutiny (https://nexusmedianews.com/the-stunning-hypocrisy-of-u-s-automakers-90

GM belongs to the Business Roundtable, which lobbies against the right of shareholders to file resolutions, and is also a member of the Alliance of Automobile Manufacturers, which spent over \$15.5 million on lobbying for 2016 and 2017. GM does not disclose its memberships in, or payments to, trade associations, or the amounts used for lobbying. GM discloses trade association payments used for political contributions, but not payments used for lobbying. This leaves a serious disclosure gap, as trade associations generally spend far more on lobbying than on political contributions.

We are concerned that GM's lack of lobbying disclosure presents significant reputational risk when it contradicts the company's public positions. For example, GM states that it believes climate change is real and is committed to reducing greenhouse gas emissions, yet the Alliance of Automobile Manufacturers has questioned climate science and lobbied to weaken fuel standards, which will severely hamper the ability to meet climate goals

(<u>http://theconversation.com/when-corporations-take-credit-for-green-deeds</u>-As shareholders, we believe that companies should ensure there is alignment between their own positions and their lobbying, including through trade associations.

ITEM NO. 5 - SHAREHOLDER PROPOSAL REGARDING REPORT ON LOBBYING COMMUNICATIONS AND ACTIVITIES

The Board of Directors recommends a vote <u>AGAINST</u> this proposal for the following reasons:

- uGM already provides comprehensive political and lobbying disclosure.
- uThe success of our business depends on our ability to successfully advocate for sound public policies.
- uGM's political activities are subject to thorough Board review and oversight.

GM already provides comprehensive political and lobbying disclosure.

As part of our overall effort to promote political transparency and accountability, GM publishes an annual voluntary report of political contributions (available for each of the past five years at *investor.gm.com/resources*). Included in this report are (1) contributions to section 527 organizations; (2) contributions to individual candidates for state and local office; (3) portions of dues or similar payments to 501(c)(6) trade associations and section 501(c)(4) organizations to the extent the dues or other payments equal or exceed \$50,000 and are attributable to political purposes; and (4) a link to all contributions by GM PAC.

In addition, GM files publicly available federal Lobbying Disclosure Act Reports each quarter, which disclose GM's lobbying expenditures, describe legislation and general issues that were the topic of communication, and identify the individual who lobbied on behalf of GM. GM also files similar periodic reports with state agencies.

The 2018 CPA-Zicklin Index of Corporate Political Disclosure and Accountability ranked GM's lobbying disclosure in the First Tier.

In 2018, the Center for Political Accountability's Zicklin Index of Corporate Political Accountability and Disclosure, which benchmarks the political disclosure and accountability policies and practices of leading U.S. public companies, has recognized the quality of our disclosure and ranked GM among the First Tier of S&P 500 companies.

GM protects and promotes shareholder value by participating in the political process.

Public policy decisions can significantly affect GM's strategies, operations, and, ultimately, shareholder value. To protect shareholder value, GM exercises its fundamental right and responsibility to participate in the legislative, regulatory and political processes to ensure decisionmakers are informed by our expertise and insights when considering policies that impact GM. GM does this by making political contributions to candidates and entities that support our industry and our vision for the future of mobility, by engaging in direct and indirect lobbying, and by participating in various business and policy organizations that advocate positions designed to support GM's business and enhance long-term shareholder value. For example, we recently proposed a National Zero Emission Vehicle program that we believe could place more than 7 million long-range electric vehicles on the road by 2030.

GM's political activities are subject to thorough review and independent oversight.

GM participation in the political process is subject to best-in-class corporate governance practices. All corporate political contributions are centrally controlled, budgeted, and reviewed for compliance with the law and consistency with GM's policies and strategic goals. At least annually, management reviews with the Governance Committee all political contributions, including those made by GM PAC and various GM state political action committees.

Additional lobbying disclosure is unnecessary.

Your Board believes GM's lobbying activities are transparent and the adoption of this proposal is unnecessary given the information that is already publicly available.

Therefore, your Board of Directors recommends a vote <u>AGAINST</u> this shareholder proposal.

2019 PROXY STATEMENT

— GENERAL MOTORS 77

GENERAL INFORMATION ABOUT THE ANNUAL MEETING

u Voting and Meeting Information

Vote Requirements and Board Recommendations

Agenda Item	Description	Board Recommendation	Vote Requirement for Approval	Effect of Abstentions	Effect of Broker Non-Vote
1	Election of Directors (1)	FOR	Majority of votes cast	No effect	No effect
2	Approval of, on an Advisory Basis, NEO compensation ("Say on Pay")	FOR		Counted as "AGAINST"	No effect
3	Ratification of the Selection of Ernst & Young LLP as the Company's Independent Registered Public Accounting Firm for 2019		Majority of shares present (in person or by proxy)	Counted as "AGAINST"	Discretionary vote
4	Shareholder Proposal Regarding Independent Board Chairman	AGAINST	and entitled to vote	Counted as "AGAINST"	No effect
5	Shareholder Proposal Regarding Report on Lobbying Communications and Activities	AGAINST		Counted as "AGAINST"	No effect

(1) Each person elected as director will serve a one-year term and until his or her successor has been duly elected and qualified or until his or her earlier resignation or removal. If any nominee becomes unable to serve, proxies will be voted for the election of such other person as the Board may designate, unless the Board chooses to reduce the number of directors.

Other Matters to Be Presented at the Annual Meeting

We do not know of any matters to be voted on by shareholders at the Annual Meeting other than those included in this Proxy Statement. The Company received notice that one individual (who purportedly owns 52 shares of common stock) intended to nominate himself and one other person for election as a director. This individual's notice did not comply with the Company's Bylaws, and therefore the Company does not intend to submit his nominations for shareholder election. If any matter, other than the election of the Company's nominees for director or items 2 to 5 in this Proxy Statement, is properly presented at the meeting, your executed proxy gives the Proxies (as defined below) discretionary authority to vote your shares in accordance with their best judgment with respect to the matter.

Attending the Online Annual Meeting

This year the Annual Meeting will be conducted online only, via a live video webcast. To participate in the online meeting, visit *gm.onlineshareholdermeeting.com* and enter the 16-digit control number included on your notice of internet availability of the proxy materials ("Notice"), on your proxy card, or on the instructions that accompanied your proxy materials. You may begin to log into the meeting platform beginning at 7:45 a.m. Eastern Time on June 4, 2019. The meeting will begin promptly at 8:00 a.m. Eastern Time on June 4, 2019.

If you do not have internet access or you have lost your 16-digit control number, you can call (877) 328-2502 (toll free) or (412) 317-5419 (international) to listen to the meeting proceedings; however, you will not be able to vote your shares or submit questions during the meeting.

If you experience technical difficulties during the check-in process or during the meeting, please call (800) 586-1548 (U.S.) or (303) 562-9288 (international) for assistance. If you need additional shareholder support, please e-mail *shareholder.relations@gm.com* or call (313) 667-1432 for assistance.

Submitting Questions

Shareholders may submit questions either before or during the meeting. If you want to ask a question before the meeting, log in to *proxyvote.com* and enter your 16-digit control number. Once past the login screen, click on "Questions for Management," type in your question and click "Submit." If you want to ask a question during the meeting you may do so in two ways: either log into the online meeting platform at *gm.onlineshareholdermeeting.com*, type your question into the "Ask a Question" field, and click "Submit"; or call (877) 328-2502 (toll free) or (412) 317-5419 (international). Only shareholders with a valid control number will be allowed to ask questions.

Questions pertinent to meeting matters will be answered during the meeting, subject to time constraints. If there are questions pertinent to meeting matters that cannot be answered during the meeting due to time constraints, management will post answers to a representative set of such questions at *investor.gm.com/shareholder*. The questions and answers will be available as soon as practicable after the meeting and will remain available until GM's 2020 Proxy Statement is filed.

Voting at the Annual Meeting

Shareholders of record and beneficial owners will be able to vote their shares electronically during the Annual Meeting. However, even if you plan to participate in the Annual Meeting online, we recommend that you also vote by proxy as described below so that your votes will be counted if you later decide not to participate in the Annual Meeting.

78 GENERAL MOTORS -

Quorum

The presence of the holders of a majority of the outstanding shares of our common stock, in person or by proxy, will constitute a quorum for transacting business at the Annual Meeting. Abstentions and broker non-votes are counted as present for purposes of establishing a quorum at the meeting.

Proxies

The Board appointed the following executive officers to act as proxies: Mary T. Barra and Craig B. Glidden (collectively, the "Proxies"). If you sign and return your proxy card or voting instruction form with voting instructions, one or more of the Proxies will vote your shares as you direct on the matters described in this Proxy Statement. If you sign and return your proxy card or voting instruction form without voting instructions, one or more of the Proxies will vote your shares as recommended by the Board.

Who Can Vote

If you are a holder of the Company's common stock as of the close of business on April 8, 2019, or you hold a valid proxy, you are entitled to vote at the Annual Meeting. On that date, the Company had 1,420,831,726 shares of common stock outstanding and entitled to vote. Each share of our common stock entitles the holder to one vote.

Voting Without Attending the Annual Meeting

To vote your shares without attending the meeting, please follow the instructions for voting on the Notice, on your proxy card, or on the voting instructions form. When you timely submit your proxy or voting instructions in the proper form, your shares will be voted according to your instructions. You may give instructions to vote for or against or abstain from voting for the election of all the Board of Directors' nominees or any individual nominee and to vote for or against or abstain from voting on each of the other matters submitted for voting. If you sign, date, and return the proxy card or voting instruction form without specifying how you wish to cast your vote, your shares will be voted by the Proxies according to the recommendations of the Board of Directors, as indicated above. internet and telephone voting is available 24 hours a day, through 11:59 p.m. Eastern Time on Monday, June 3, 2019.

Revoking Your Proxy

After you have submitted your proxy or voting instructions by Internet, telephone, or mail, you may revoke your proxy at any time until it is voted at the Annual Meeting. If you are a shareholder of record, you may do this by (1) granting a new proxy bearing a later date (which automatically revokes the earlier proxy); (2) sending a written notice of revocation to the Corporate Secretary at Mail Code 482-C24-A68, 300 Renaissance Center, Detroit, Michigan 48265, or by e-mail to *shareholder.relations@gm.com*; or (3) by participating in the Annual Meeting and voting your shares electronically during the meeting. Participation in the Annual Meeting will not cause your previously granted proxy to be revoked unless you specifically make that request. For shares that you hold beneficially in the name of a broker, bank, or other nominee (that is, in "street name"), you may change your vote by submitting new voting instructions to your broker, bank, or nominee, or by participating in the meeting and electronically voting your shares during the meeting.

Annual Meeting Voting Results

Our independent inspector of elections, Broadridge Financial Services, Inc., will tabulate the vote at the Annual Meeting. We will provide voting results on our website and in a Current Report on Form 8-K filed with the SEC.

"Shareholder of Record" and "Beneficial Shareholder"

If your shares are owned directly in your name in an account with GM's stock transfer agent, Computershare Trust Company, N.A. ("Computershare"), you are considered the "shareholder of record" of those shares in your account. If your shares are held in an account with a broker, bank, or other nominee as custodian on your behalf, you are considered a "beneficial shareholder" of those shares, which are held in street name. The broker, bank, or other nominee on how to vote the shareholder of record for those shares. As the beneficial owner, you have the right to instruct the broker, bank, or other nominee on how to vote the shares in your account. In order for your shares to be voted in the way you would like, you <u>must</u> provide voting instructions to your broker, bank, or other nominee by the deadline provided in the proxy materials you receive from your broker, bank, or other nominee. If you do not provide voting instructions to your broker, bank, or other nominee, whether your shares can be voted on your behalf depends on the type of item being considered for vote. Under NYSE rules, brokers are permitted to exercise discretionary voting authority only on "routine" matters. Therefore, your broker may vote on Item No. 3 ("Ratification of the Selection of Ernst & Young LLP as the Company's Independent Registered Public Accounting Firm for 2019") even if you do not provide voting instructions because it is considered a routine matter. Your broker is not permitted to vote on the other agenda Items if you do not provide voting instructions because those items involve matters that are considered nonroutine.

2019 PROXY STATEMENT

- GENERAL MOTORS 79

GENERAL INFORMATION ABOUT THE ANNUAL MEETING

Householding

SEC rules permit companies to send a single Proxy Statement and Annual Report on Form 10-K or Notice to two or more shareholders that share the same address, subject to certain conditions. Each shareholder will continue to receive a separate proxy card, voting instruction form, or Notice, and it will include the unique 16-digit control number that is needed to vote those shares and to access and vote during the Annual Meeting. This "householding" rule will benefit both the shareholders and GM by reducing the volume of duplicate information shareholders receive and reducing GM's printing and mailing costs.

If one set of these documents was sent to your household for the use of all GM shareholders in your household and one or more of you would prefer to receive additional sets or if multiple copies of these documents were sent to your household and you want to receive one set, please contact Broadridge Financial Solutions, Inc., by calling toll-free at 866-540-7095 or by writing to Broadridge Financial Solutions, Inc., Householding Department, 51 Mercedes Way, Edgewood, New York 11717.

If a broker, bank, or other nominee holds your shares, please contact your broker, bank, or other nominee directly if you have questions about delivery of materials, require additional copies of the Proxy Statement or Annual Report on Form 10-K, or wish to receive multiple copies of proxy materials, which would require you to state that you do not consent to householding.

u Shareholder Proposals and Director Nominations

Type of Proposal	Rule 14a-8 Proposals by Shareholders for Inclusion in Next Year's Proxy Statement	Director Nominees for Inclusion in Next Year's Proxy Statement (Proxy Access)	Other Proposals or Nominees for Representation at Next Year's Annual Meeting	
Rules/Provisions	SEC rules and our Bylaws permit shareholders to submit proposals for inclusion in our Proxy Statement if the shareholder and the proposal meet the requirements specified in SEC Rule 14a-8.	Our Bylaws permit a shareholder or group of shareholders (up to 20) who have owned a significant amount of common stock (at least 3%) for a significant amount of time (at least three years) to submit director nominees (up to 20% of the Board or two directors, whichever is greater) for inclusion in our Proxy Statement if the shareholder(s) and the nominee(s) satisfy the requirements specified in our Bylaws.	Our Bylaws require that any shareholder proposal, including a director nomination, that is not submitted for inclusion in next year's Proxy Statement (either under SEC Rule 14a-8 or our proxy access bylaw), but is instead sought to be presented directly at the next year's Annual Meeting must be received at our principal executive offices no earlier than 180 days and no later than 120 days before the first anniversary of this year's Annual Meeting.	
When to Send These Proposals	Proposals must be received at our principal executive offices no later than 11:59 p.m. Eastern Time on December 20, 2019 .	Proposals must be sent no earlier thar 11:59 p.m. Eastern Time on February	December 7, 2019, and no later than 5, 2020.	
Where to Send These Proposals	Mail proposals to our Corporate Secretary at Mail Code 482-C24-A68, 300 Renaissance Center, Detroit, Michigan 482 or send proposals by e-mail to shareholder.relations@gm.com.			
What to Include	Proposals must conform to and include the information required by SEC Rule 14a-8.	Proposals must include information re- available on our website at investor/gm.com/resources.	quired by our Bylaws, which are	

u Annual Report on Form 10-K and Other Investor Materials

You may download a copy of our 2018 Annual Report on Form 10-K by visiting the "SEC Filings" section of our website at *investor.gm.com/sec-filings*. Other publications available for download at this website include our Proxy Statement and our quarterly reports on Form 10-Q, and our code of conduct, "Winning with Integrity." Alternatively, you may request a printed copy of these publications by writing to Shareholder Relations at General Motors Company, Mail Code: 482-C23-A68, 300 Renaissance Center, Detroit, Michigan 48265 or by e-mail to *shareholder.relations@gm.com*.

80 GENERAL MOTORS -

u Cost of Proxy Solicitation

We will pay our cost for soliciting proxies for the Annual Meeting. The Company will distribute proxy materials and follow-up reminders, if any, by mail and electronic means. We have engaged Morrow Sodali, LLC ("Morrow"), a professional proxy solicitation firm, located at 470 West Avenue, Stamford, Connecticut 06902 to assist with the solicitation of proxies and to provide related advice and informational support for a service fee, plus customary disbursements. We expect to pay Morrow an aggregate fee, including reasonable out-of-pocket expenses, of up to \$25,000, depending on the level of services actually provided. GM directors, officers, and employees may also solicit proxies by mail, telephone, or personal visits. They will not receive any additional compensation for their services.

General Motors will provide copies of these proxy materials to banks, brokerage houses, fiduciaries, and custodians holding in their names shares of our common stock beneficially owned by others so that they may forward these proxy materials to the beneficial owners. As usual, we will reimburse brokers, banks, and other nominees for their reasonable expenses in forwarding proxy materials to beneficial owners.

2019 PROXY STATEMENT -

- GENERAL MOTORS 81

APPENDIX A: NON-GAAP FINANCIAL MEASURES

Non-GAAP Reconciliations

Our Company reports its financial results in accordance with generally accepted accounting principles in the United States ("GAAP"). However, management believes that certain non-GAAP financial measures provide users with additional meaningful financial information.

Our non-GAAP measures presented in this Proxy Statement include earnings before interest and taxes ("EBIT")–adjusted, presented net of noncontrolling interests, earnings per share ("EPS")–diluted–adjusted, and ROIC-adjusted. These measures relate to our continuing operations and not our discontinued operations. Our calculation of these non-GAAP measures may not be comparable with similarly titled measures of other companies due to potential differences between companies in the method of calculation. As a result, the use of these non-GAAP measures has limitations and should not be considered superior to, in isolation from, or as a substitute for related GAAP measures. See our Annual Report on Form 10-K for the fiscal year ended December 31, 2018, and our subsequent filings with the SEC for additional information about the non-GAAP measures presented herein, including a description of the use of such measures. The numbers in the tables below may not sum due to rounding.

(\$B)	2018	2017
Net Income (Loss) Attributable to Stockholders	8.0	(3.9)
Loss from Discontinued Operations, Net of Tax	0.1	4.2
Subtract:		
Income tax expense	0.5	11.5
Automotive interest expense	0.7	0.6
Automotive interest income	(0.3)	(0.3)
Add Back Special Items:		
Transformation activities ⁽¹⁾	1.3	_
GMI restructuring ⁽²⁾	1.1	0.5
Ignition switch recall and related legal matters ⁽³⁾	0.4	0.1
Total Special items	2.9	0.7
EBIT-adjusted	\$ 11.8	\$ 12.8
Net Sales and Revenue	147.0	145.6
EBIT-adjusted Margin	8.0%	8.8%

(1) These adjustments were excluded because of a strategic decision to accelerate our transformation for the future to strengthen our core business, capitalize on the future of personal mobility, and drive significant cost efficiencies. The adjustments primarily consist of employee separation charges and accelerated depreciation.

(2) These adjustments were excluded because of a strategic decision to rationalize our core operations by exiting or significantly reducing our presence in various international markets to focus resources on opportunities expected to deliver higher returns. The adjustments primarily consist of employee separation charges, asset impairments, and supplier claims in the year ended December 31, 2018, all in Korea. The adjustment in the year ended December 31, 2017, primarily consists of asset impairments and other restructuring actions in India, South Africa, and Venezuela.

(3) These adjustments were excluded because of the unique events associated with the ignition switch recall, which included various investigations, inquiries, and complaints from constituents.

per Share	2018	2017
Diluted Earnings (Loss) per Common Share	\$ 5.53	\$(2.60)
Diluted loss per common share – discontinued operations	0.05	2.82
Adjustments ⁽¹⁾	2.03	0.44
Tax effect of adjustments ⁽²⁾	(0.29)	(0.14)
Tax adjustments ⁽³⁾	(0.78)	6.10
EPS-diluted-adjusted	\$ 6.54	\$ 6.62

(1) Refer to the reconciliation of EBIT-adjusted on a continuing operations basis above for adjustment details.

(2) The tax effect of each adjustment is determined based on the tax laws and valuation allowance status of the jurisdiction to which the adjustment relates.

(3) In the year ended December 31, 2018, the adjustment consists of: (1) a nonrecurring tax benefit related to foreign earnings; and (2) tax effects related to U.S. tax reform legislation. In the year ended December 31, 2017, the adjustment consisted of the tax expense of \$7.3 billion related to U.S. tax reform legislation and the establishment of a valuation allowance against deferred tax assets of \$2.3 billion that are no longer realizable as a result of the sale of the Opel/Vauxhall Business, partially offset by tax benefits related to tax settlements. These adjustments were excluded because impacts of tax legislation and valuation allowances are not considered part of our core operations.

Table of Contents

(\$B)	2018
EBIT-adjusted	11.8
Average equity ⁽¹⁾	37.4
Add: Average automotive debt and interest liabilities (excluding capital leases)	14.4
Add: Average automotive net pension & OPEB liability	18.3
Less: Average automotive net income tax asset	(22.7)
ROIC-adjusted average net assets	47.4
ROIC-adjusted	24.9%

(1) Includes equity of noncontrolling interests where the corresponding earnings are included in EBIT-adjusted.

Adjusted Automotive Free Cash Flow

In the section titled "Executive Compensation," we present one of our incentive compensation measures, adjusted automotive free cash flow, which is not prepared in accordance with GAAP. Below is a reconciliation of adjusted automotive free cash flow (as calculated for incentive compensation purposes) to net automotive cash provided by operating activities – continuing operations, its nearest GAAP measure.

(\$B)	2018
Net automotive cash provided by operating activities – continuing operations	11.7
Less: capital expenditures – continuing operations	(8.7)
Adjustments	
Transformation activities	0.0
Korea restructuring	0.8
Incentive compensation adjustments ⁽¹⁾	0.8
Total adjustments	1.7
Adjusted automotive free cash flow (for incentive compensation purposes)	4.7

(1) Reflects the pre-funding of certain non-U.S. pension plan contributions in the third quarter of 2018 and recall-related expenses attributable to events occurring in 2014. Note: Amounts may not sum due to rounding.

A-2 GENERAL MOTORS -

APPENDIX B: ADDITIONAL INFORMATION REGARDING CHANGE OF INDEPENDENT REGISTERED PUBLIC ACCOUNTING FIRMS

As reported on the Company's Current Report on Form 8-K, dated September 25, 2017, and amended on February 12, 2018, the Audit Committee approved the engagement of Ernst & Young LLP ("EY") as the Company's independent registered public accounting firm for the Company's fiscal year ending December 31, 2018. Deloitte & Touche LLP ("Deloitte") continued as the Company's independent registered public accounting firm through the year ending December 31, 2017. On February 6, 2018, when the Company filed its Annual Report on Form 10-K for the fiscal year ended December 31, 2017, with the U.S. Securities and Exchange Commission, Deloitte completed its audit of the Company's consolidated financial statements for such fiscal year, and the Company's retention of Deloitte as our independent registered public accounting firm with respect to the audit of Company's consolidated U.S. GAAP financial statements ended as of that date.

- u Deloitte's reports on our consolidated financial statements as of and for the fiscal years ended December 31, 2016 and 2017, did not contain any adverse opinion or disclaimer of opinion, nor were they qualified or modified as to uncertainty, audit scope, or accounting principles.
- u During the fiscal years ended December 31, 2016 and 2017, and the subsequent interim period through February 6, 2018 (the effective date of Deloitte's dismissal) there were: (i) no disagreements within the meaning of Item 304(a)(1)(iv) of Regulation S-K and the related instructions between the Company and Deloitte on any matters of accounting principles or practices, financial statement disclosure, or auditing scope or procedure that, if not resolved to Deloitte's satisfaction, would have caused Deloitte to make reference thereto in their reports; and (ii) no "reportable events" within the meaning of Item 304(a)(1)(v) of Regulation S-K.
- u During the fiscal years ended December 31, 2016 and 2017, and the subsequent interim period through February 6, 2018 (the effective date of Deloitte's dismissal), neither the Company nor anyone on its behalf has consulted with EY regarding: (i) the application of accounting principles to a specific transaction, either completed or proposed, or the type of audit opinion that might be rendered on the Company's financial statements, and neither a written report nor oral advice was provided to the Company that EY concluded was an important factor considered by the Company in reaching a decision as to any accounting, auditing, or financial reporting issue; (ii) any matter that was the subject of a disagreement within the meaning of Item 304(a)(1)(iv) of Regulation S-K and the related instructions; or (iii) any reportable event within the meaning of Item 304(a)(1)(v) of Regulation S-K.

- 2019 PROXY STATEMENT -

- GENERAL MOTORS B-1

Our Behaviors



Think Customer I consider the customers' needs in everything I do.



Innovate Now

I see things not as they are but as they could be.



Look Ahead I make decisions now with the longterm view in mind and I anticipate what lies ahead.



One Team I collaborate cross-functionally to achieve enterprise-wide results.



Be Bold I respectfully speak up, exchange feedback and boldly share ideas without fear.



It's On Me I take accountability for safety and my own actions, behaviors and results.



Win With Integrity I have a relentless desire to win and do it with integrity.

GENERAL MOTORS

GENERAL MOTORS COMPANY GENERAL MOTORS GLOBAL HEADQUARTERS MAIL CODE 482-C24-A31 300 RENAISSANCE CENTER DETROIT, MI 48265



VOTE BY INTERNET

Before The Meeting - Go to <u>www.proxyvote.com</u> or scan the QR Barcode above Use the internet to transmit your voting instructions and for electronic delivery of information up until 11:59 p.m. Eastern Time on Monday, June 3, 2019. Have your proxy card in hand when you access the website and follow the instructions to obtain your records and to create an electronic voting instruction form.

During The Meeting - Go to GM.onlineshareholdermeeting.com

You may attend the meeting via the internet and vote during the meeting. Have the information that is printed in the box marked by the arrow available and follow the instructions.

VOTE BY TELEPHONE - 1-800-690-6903 Use any touch-tone telephone to transmit your voting instructions up until 11:59 p.m. Eastern Time on Monday, June 3, 2019. Have your proxy card in hand when you call and then follow the instructions.

If you vote by internet or telephone, do not mail this proxy card.

VOTE BY MAIL

Mark, sign, and date this proxy card and promptly return it in the enclosed postage-paid envelope or return it to: Vote Processing, c/o Broadridge, 51 Mercedes Way, Edgewood, NY 11717.

TO VOTE, MARK BLOCKS BELOW IN BLUE OR BLACK INK AS FOLLOWS:

E74319-P16865

KEEP THIS PORTION FOR YOUR RECORDS

DETACH AND RETURN THIS PORTION ONLY

The l	u wish to vote in accordance with Board of Directors recommends a d nominees listed in Item 1.			s' recommen	lations, you need only sign, date, and return this proxy card.
1.	Election of Directors				
	Nominees:	For	Against	Abstain	
	1a. Mary T. Barra				The Board of Directors recommends a vote <u>FOR</u> Board For Against Abstain Items 2 and 3.
	1b. Wesley G. Bush				2. Advisory Approval of the Company's Executive
	1c. Linda R. Gooden				3. Ratification of the Selection of Ernst & Young LLP as
	1d. Joseph Jimenez				GM's Independent Registered Public Accounting Firm for 2019
	1e. Jane L. Mendillo				The Board of Directors recommends a vote <u>AGAINST</u> For Against Abstain shareholder Items 4 and 5.
	1f. Judith A. Miscik				4. Shareholder Proposal Regarding Independent Board Chairman
	1g. Patricia F. Russo				
	1h. Thomas M. Schoewe				5. Shareholder Proposal Regarding Report on Lobbying Communications and Activities
	1i. Theodore M. Solso				
	1j. Carol M. Stephenson				
	1k. Devin N. Wenig				

Ť Γ 1 T

Signature [PLEASE SIGN WITHIN BOX]	Date	Signature (Joint Owners)	Date

Important Notice Regarding the Availability of Proxy Materials for the Annual Meeting:

The Proxy Statement, Notice of 2019 Annual Meeting of Shareholders and Annual Report are available at *www.proxyvote.com*.

Meeting Information	
Meeting Type:	Annual Meeting
For holders as of:	April 8, 2019
Date: June 4, 2019	Time: 8:00 a.m. Eastern Time
Location: Meeting	live via the internet only - please visit
GM.onlineshareholdermeeting.com.	
The company will be hosting the meeting live via the internet only this year. To attend the meeting via the internet please visit GM.onlineshareholdermeeting.com and be sure to have the information that is printed in the box marked by the arrow Image: style="text-align: center;">Image: style="text-align: ce	

PLEASE VOTE TODAY! SEE REVERSE SIDE FOR THREE EASY WAYS TO VOTE

E74320-P16865

GENERAL MOTORS

THIS PROXY IS SOLICITED ON BEHALF OF THE BOARD OF DIRECTORS

The undersigned shareholder(s) of General Motors Company authorize(s) Mary T. Barra and Craig B. Glidden, and either of them, as proxies with full power of substitution, to vote the common stock of the undersigned in the manner specified on this proxy card and in their discretion upon all other matters (including on the election of any nominees for director that are not identified on this proxy) that may come before the 2019 Annual Meeting of Shareholders of General Motors Company, to be held at 8:00 a.m. Eastern Time on June 4, 2019, or any adjournment or postponement thereof. The undersigned hereby revokes all proxies previously given.

On matters for which you do not specify a choice, the shares will be voted in accordance with the recommendation of the Board of Directors; therefore, if no direction is made, this proxy will be voted <u>FOR ALL</u> of General Motors Company's director nominees in Item 1; FOR Items 2 and 3; and AGAINST Items 4 and 5.

YOUR VOTE IS VERY IMPORTANT - PLEASE VOTE TODAY

Please see the reverse side for internet, mail, and telephone voting instructions.

(Continued and to be marked, signed, and dated on the reverse side)